







Release Date: 17 April 2023 Version: A1.1



PRODUCT DATASHEET





- ► Ceramic High Power
- ➤ 3939 3.12t Series
- ► UVB (320~330nm)

N0Q64S04Z





3939 3.12t Series





FEATURES:

- Package: Ceramic SMT Package with Quartz Glass Lens
- Forward Current: 100mA Forward Voltage (typ.): 7.0V
- Radiant Power (typ.): 12mW@100mA
- Colour: Ultraviolet (UV)
- Peak Wavelength: 320~330nm
- Viewing Angle: 30°
- Materials:
 - Die: InGaN
 - Resin: Quartz Glass (Water Clear)
 - L/F: AIN
- Junction Temperature: +85°C
- Operating Temperature: -30~+60°C
- Storage Temperature: -40~+100°C
- **Grouping Parameters:**
 - Forward voltage
 - Radiant power
 - Peak Wavelength
- Soldering Methods: Reflow soldering
- MSL: Level 4 according to J-STD020
- Packing: 12mm tape with min.100pcs/reel, ø180mm (7")

APPLICATIONS:

- Disinfection
- Sterilization
- **Bio-Analysis**
- Detection
- Sensor Light
- Fluorescent Spectroscopy







CHARACTERISTICS:

Absolute Maximum Characteristics (Ta=25°C)

Parameter	Symbol	Ratings	Unit
Maximum Forward Current	I _{MAX}	100	mA
Junction Temperature	Tj	85	°C
Thermal Resistance Junction to Solder Point	R _{THJS}	31.2	°C/W
Electrostatic Discharge	ESD	2000	V
Operating Temperature	TOPR	-30~+60	°C
Storage Temperature	Тѕтс	-40~+100	°C
Solder Temperature	T _{SOL}	245	°C

Electrical & Optical Characteristics (Ta=25°C)

Parameter	Symbol	Values		Unit	Test	
Parameter	Зуппоот	Min.	Тур.	Max.	Offic	Condition
Forward Voltage	VF	5.0		9.0	V	I _F =100mA
Radiant Power	Po	8		16	mW	I _F =100mA
Wavelength	W _P	320		330	nm	I _F =100mA
Viewing Angle	2θ _{1/2}		30		deg	I _F =100mA

^{1.} Radiant Power (Po) $\pm 10\%$, Forward Voltage (V_F) $\pm 0.2V$, Viewing angle($2\theta_{1/2}$) $\pm 10^{\circ}$, Wavelength (nm) ± 2 nm

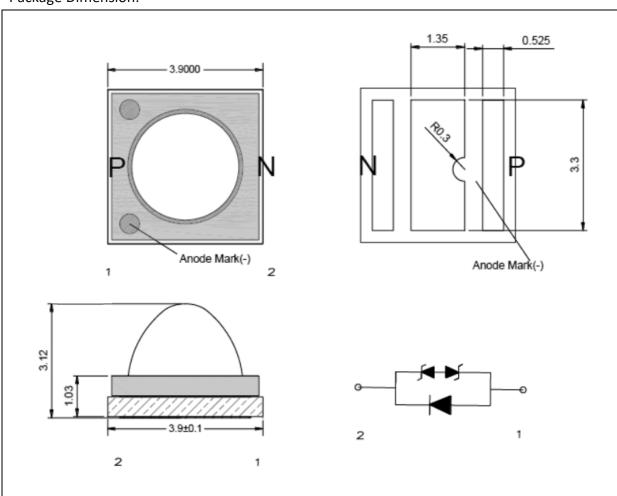






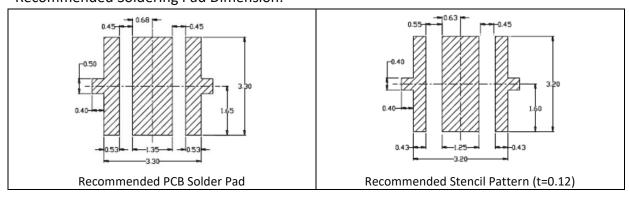
OUTLINE DIMENSION:

Package Dimension:



- 1. All dimensions are in millimetre (mm).
- 2. Tolerance ±0.13mm, unless otherwise noted.

Recommended Soldering Pad Dimension:



- 1. Dimensions are in millimetre (mm).
- 2. Tolerance ±0.13mm with angle tolerance ±0.5°.







BINNING GROUPS:

Forward Voltage Classifications (I_F = 100mA):

Code	Min.	Max.	Unit
V1	5.0	7.0	V
V2	7.0	9.0	V

Radiant Power Classifications ($I_F = 100 \text{mA}$):

Code	Min.	Max.	Unit
A1	8	16	mW

Peak Wavelength Classifications (I_F = 100mA):

Code	Min.	Max.	Unit
UV325	320	330	nm

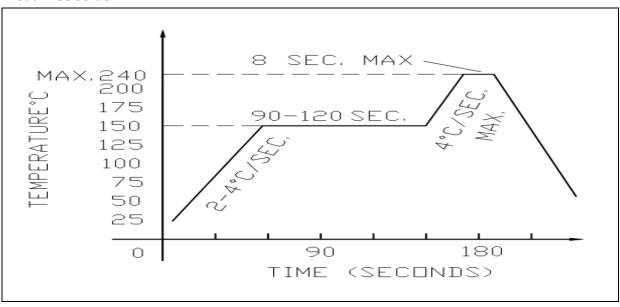






RECOMMENDED SOLDERING PROFILE:

Lead-free Solder:



Note:

- 1. Maximum reflow soldering: 2 times.
- 2. Recommended reflow temperature 240°C. Maximum soldering temperature should be limited to 245°C.
- 3. Before, during, and after soldering, should not apply stress on the components and PCB board.

www.brightekeurope.com

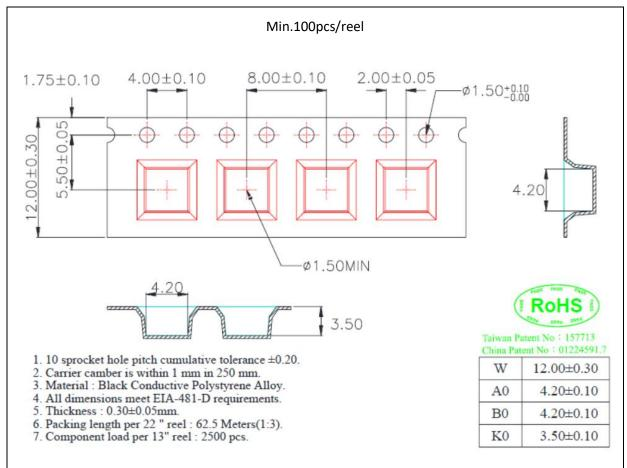


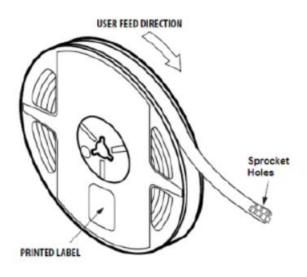




PACKING SPECIFICATION:

Reel Dimension:











PRECAUTIONS OF USE:

Storage:

It is recommended to store the products in the following conditions:

- Humidity: 60% R.H. Max.
- Temperature: 5°C~30°C (41°F ~86°F).

Shelf life in sealed bag: 12 months at 5°C~30°C and <60% R.H.

Once the package is opened, the products should be used within 72 hours. Otherwise, they should be kept in a damp-proof box with descanting agent <10% R.H. and apply baking before use.

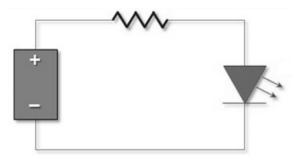
Baking:

It is recommended to bake the LED before soldering if the pack has been unsealed for longer than 24hrs. The suggested baking conditions are as followings:

60±3°C x 12hrs and <5%RH, taped / reel package.

It's normal to see slight color fading of carrier (light yellow) after baking in process.

Testing Circuit:



Must apply resistor(s) for protection (over current proof).

Cleaning:

Use alcohol-based cleaning solvents such as isopropyl alcohol to clean the LED carrier / package. Avoid putting any stress force directly on to the LED lens.

ESD (Electrostatic Discharge):

Static Electricity or power surge will damage the LED. Use of a conductive wrist band or anti-electrosatic glove is recommended when handing the LED all time. All devices, equipment, machinery, work tables, and storage racks must be properly grounded.

In the events of manual working in process, make sure the devices are well protected from ESD at any time.







REVISION RECORD:

Version	Date	Summary of Revision	
A1.0	30/01/2023	Datasheet set-up.	
A1.1	17/04/2023	Revise wavelength range to 320-330nm.	