











PRODUCT DATASHEET



- ► PLCC2 Top View SMD
- ▶ 2214 1.3t
- ► Cool White 6000K

NOW40S10Z-10MA





2214 1.3t Series







FEATURES:

- Package: PLCC2 Single Colour Top View SMD
- Forward Current: 10mA
- Forward Voltage (typ.): 3.0V
- Luminous Intensity (typ.): 730mcd@10mA
- Colour: Cool White
- Colour Temperature (CCT): 5710~6530K
- Viewing angle: 120°
- **Materials:**
 - Die: InGaN
 - Resin: Silicone (Yellow Diffused)
 - Finishing: Ag plated
- Operating Temperature: -40~+105°C
- Storage Temperature: -40~+105°C
- ESD (HBM): 6KV
- **Grouping parameters:**
 - Forward voltage
 - Luminous intensity
 - **CIE Chromaticity**
- Soldering methods: Reflow
- MSL: acc. to JEDEC Level 2a
- Packing: 8mm tape with max.3000/reel, ø180mm (7")

APPLICATIONS:

- Automotive
- Backlighting
- Indication Light
- Switch light
- Dashboard
- **Decoration Lighting**



CHARACTERISTICS:

Absolute Maximum Characteristics (Ta=25°C)

Parameter	Symbol	Ratings	Unit
Forward Current	IF	30	mA
Peak Forward Current Duty 1/10; width 0.1ms	I _{FP}	100	mA
Reverse Voltage	V _R	5	V
Reverse Current @5V	I _R	10	μΑ
Junction Temperature	Tj	115	°C
Thermal Resistance Junction to Solder Point	R _{th}	160	°C/W
Operating Temperature	T _{OPR}	-40~+105	°C
Storage Temperature	T _{STG}	-40~+105	°C

Electrical & Optical Characteristics (Ta=25°C)

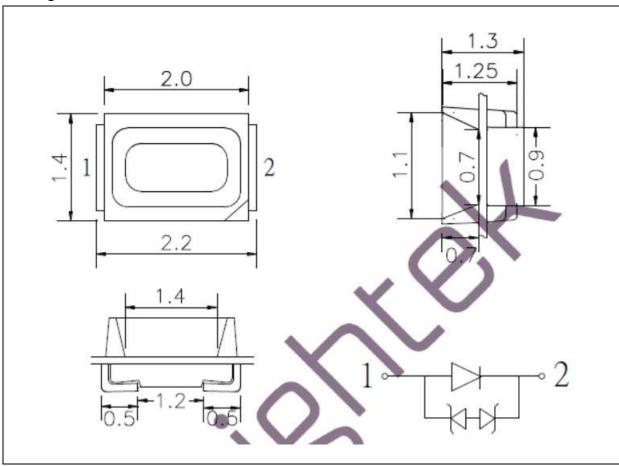
Darameter	Cumbal	Values			Unit	Test	
Parameter	Symbol	Min.	Тур.	Max.	Unit	Condition	
Forward Voltage	V _F	2.6		3.4	V	I _F =10mA	
Luminous Intensity	lv	460	730		mcd	I _F =10mA	
Chromaticity Coordinates	Х		0.3220			I _F =10mA	
	Υ		0.3330				
Colour Temperature	ССТ	5710		6530	К	I _F =10mA	
Viewing Angle	2θ _{1/2}		120		deg	I _F =10mA	

^{1.} Luminous intensity (I_V) $\pm 10\%$, Forward Voltage (V_F) ± 0.1 V.



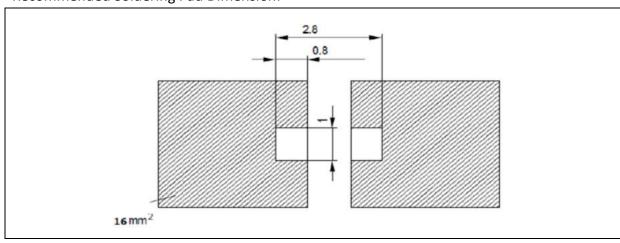
OUTLINE DIMENSION:

Package Dimension:



- 1. All dimensions are in millimetre (mm).
- 2. Tolerance ±0.2mm, unless otherwise noted.

Recommended Soldering Pad Dimension:



- 1. Dimensions are in millimetre (mm).
- 2. Tolerance ±0.1mm with angle tolerance ±0.5°.



BINNING GROUPS:

Forward Voltage Classifications (I_F = 10mA):

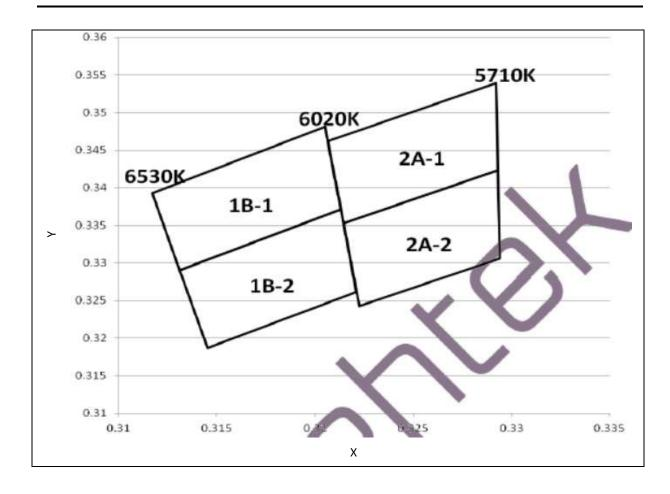
Code	Min.	Max.	Unit
a	2.6	2.7	
А	2.7	2.8	
В	2.8	2.9	
С	2.9	3.0	V
D	3.0	3.1	V
E	3.1	3.2	
F	3.2	3.3	
G	3.3	3.4	

Luminous Intensity Classifications (I_F = 10mA):

Code	Min.	Max.	Unit
12	460	600	
13	600	780	mad
14	780	1000	mcd
15	1000	1300	



CIE CHROMATICITY DIAGRAM:

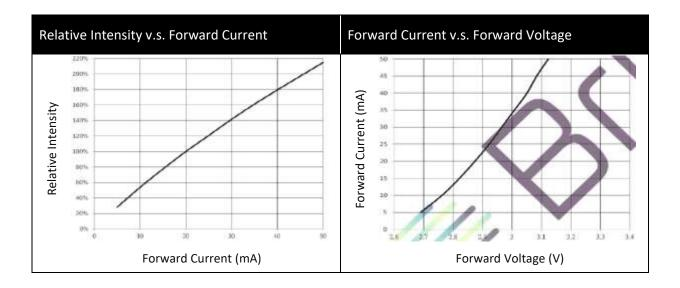


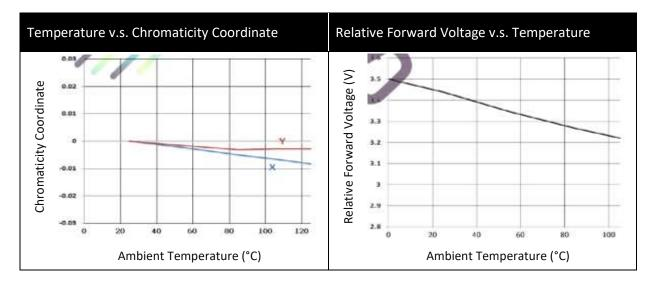
Chromaticity Coordinates Classifications (I_F = 10mA):

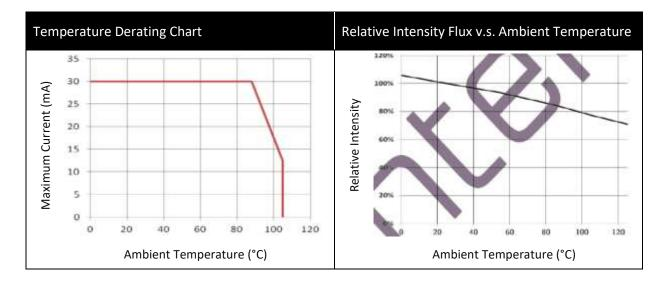
	-	l	2		3		4	
	Х	Υ	Х	Υ	Х	Υ	Х	Υ
1B-1	0.3205	0.3481	0.3117	0.3393	0.3131	0.3290	0.3213	0.3371
1B-2	0.3213	0.3371	0.3131	0.3290	0.3145	0.3187	0.3221	0.3261
2A-1	0.3292	0.3539	0.3206	0.3462	0.3214	0.3353	0.3293	0.3423
2A-2	0.3293	0.3423	0.3214	0.3353	0.3222	0.3243	0.3294	0.3306



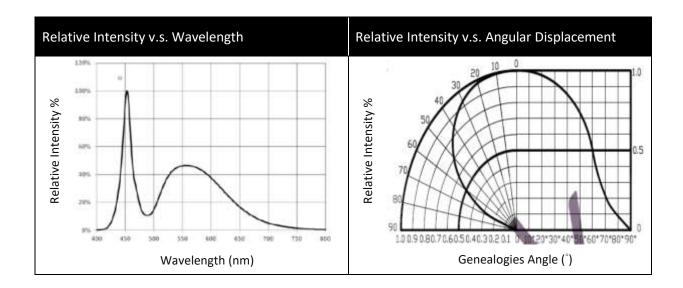
ELECTRO-OPTICAL CHARACTERISTICS:









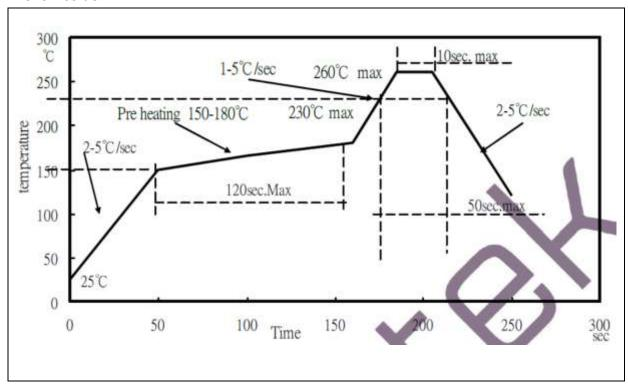


www.brightekeurope.com



RECOMMENDED SOLDERING PROFILE:

Reflow solder:



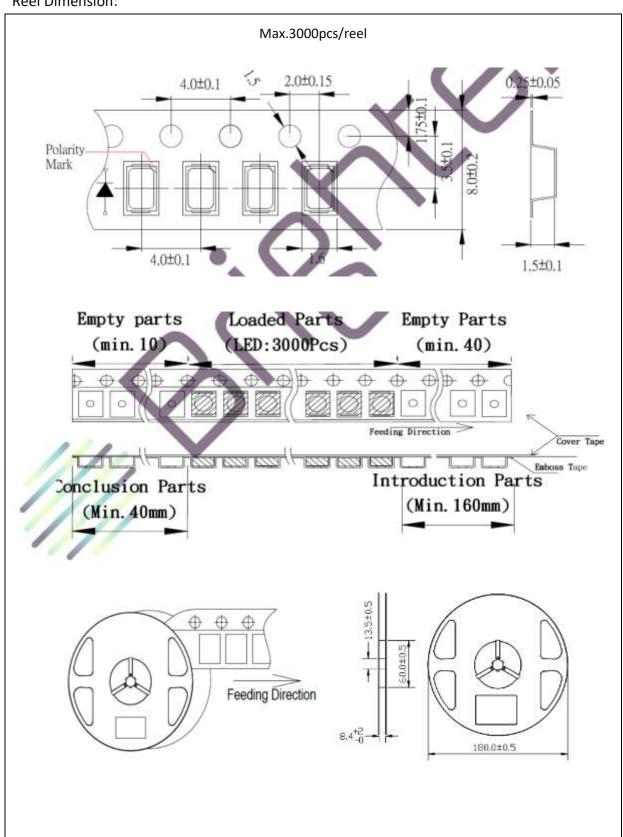
Note:

- 1. Recommend reflow temperature 240°C. The maximum soldering temperature should be limited to 260°C.
- 2. Maximum reflow soldering: 3 times.
- 3. Before, during, and after soldering, should not apply stress on the components and PCB board.



PACKING SPECIFICATION:

Reel Dimension:





PRECAUTIONS OF USE:

Storage:

It is recommended to store the products in the following conditions:

- Humidity: 60% R.H. Max.
- Temperature: 5°C~30°C (41°F ~86°F).

Shelf life in sealed bag: 12 months at 5°C~30°C and <60% R.H.

Once the package is opened, the products should be used within 4 weeks. Otherwise, they should be kept in a damp-proof box with descanting agent <10% R.H. and apply baking before use.

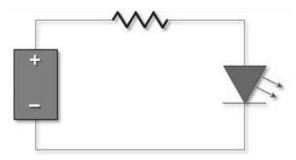
Baking:

It is recommended to bake the LED before soldering if the pack has been unsealed for longer than 24hrs. The suggested baking conditions are as followings:

• 60±3°C x 6hrs and <5%RH, taped / reel package.

It's normal to see slight color fading of carrier (light yellow) after baking in process.

Testing Circuit:



Must apply resistor(s) for protection (over current proof).

Cleaning:

Use alcohol-based cleaning solvents such as isopropyl alcohol to clean the LED carrier / package. Avoid putting any stress force directly on to the LED lens.

ESD (Electrostatic Discharge):

Static Electricity or power surge will damage the LED. Use of a conductive wrist band or anti-electrosatic glove is recommended when handing the LED all time. All devices, equipment, machinery, work tables, and storage racks must be properly grounded.

In the events of manual working in process, make sure the devices are well protected from ESD at any time.



REVISION RECORD:

Version	Date	Summary of Revision
A1.0	15/05/2019	Datasheet set-up.
A1.1	27/05/2022	New datasheet format.