









Release Date: 25 October 2021 Version: A1.1

PRODUCT DATASHEET



- ► PCB / CHIP LED
- ▶ 0402 (1005) 0.48t
- ➤ Yellow 595nm

N0Y58S11



0402 (1005) 0.48t





Package: PCB SMT Package Top View Single Colour

Forward Current: 20mA Forward Voltage (typ.): 2.1V

Luminous Intensity (typ.): 100mcd@20mA

Colour: Yellow

FEATURES:

Wavelength (typ.): 595nm

Viewing angle: 120°

Materials:

Die: AlGaInP

Resin: Epoxy (Water Clear) Operating Temperature: -40~+85°C

Storage Temperature: -40~+100°C

ESD: 2000V

Grouping parameters:

Forward voltage

Luminous intensity

Dominant Wavelength

Soldering methods: Reflow

Preconditioning: acc. to JEDEC Level 3

Packing: 8mm tape with max.3000/reel, ø180mm (7")

0402 (1005) 0.48t

- **APPLICATIONS:** Indication Light
- Switch light
- Dashboard
- Keyboard
- **Consumer Goods**



CHARACTERISTICS:

Absolute Maximum Characteristics (Ta=25°C)

Parameter	Symbol	Ratings	Unit
Forward Current	I _F	25	mA
Peak Forward Current Duty 1/10@10KHz	I _{FP}	60	mA
Reverse Current @5V	I _R	10	μΑ
Power Dissipation	PD	65	mW
Electrostatic Discharge	ESD	2000	V
Operating Temperature	T _{OPR}	-40~+85	°C
Storage Temperature	T _{STG}	-40~+100	°C

Electrical & Optical Characteristics (Ta=25°C)

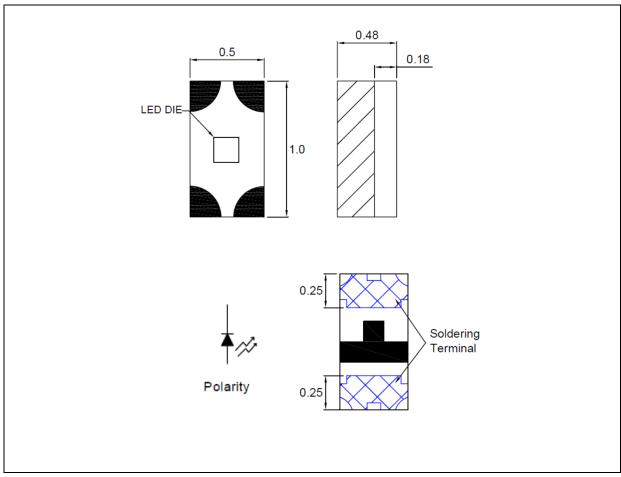
Darameter	Symbol	Values		Linit	Test	
Parameter	Symbol	Min.	Тур.	Max.	Unit	Condition
Forward Voltage	VF	1.7		2.6	V	I _F =20mA
Luminous Intensity	I _V	32	100		mcd	I _F =20mA
Dominant Wavelength	λ_{D}		595		nm	I _F =20mA
Spectral Line Half Bandwidth	Δλ		15		nm	I _F =20mA
Viewing Angle	2θ _{1/2}		120		deg	I _F =20mA

^{1.} Luminous intensity (I_V) ±15%, Forward Voltage (V_F) ±0.1V



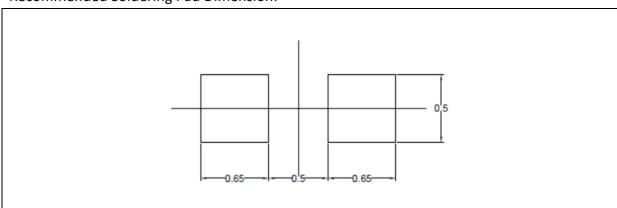
OUTLINE DIMENSION:

Package Dimension:



- 1. All dimensions are in millimetre (mm).
- 2. Tolerance ±0.2mm, unless otherwise noted.

Recommended Soldering Pad Dimension:



- 1. Dimensions are in millimetre (mm).
- 2. Tolerance ±0.1mm with angle tolerance ±0.5°.



BINNING GROUPS:

Forward Voltage Classifications (I_F = 20mA):

Code	Min.	Max.	Unit
1	1.7	1.8	
2	1.8	2.0	
3	2.0	2.2	V
4	2.2	2.4	
5	2.4	2.6	

Luminous Intensity Classifications (I_F = 20mA):

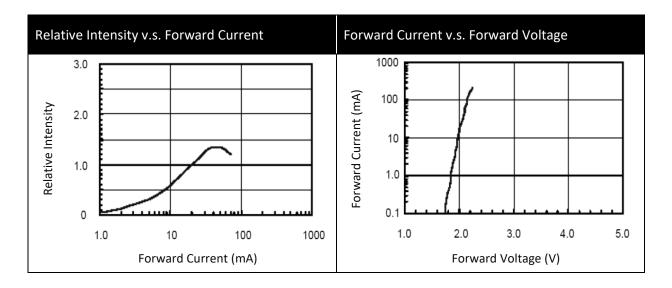
Code	Min.	Max.	Unit
N	32	50	
Р	50	80	mad
Q	80	125	mcd
R	125	200	

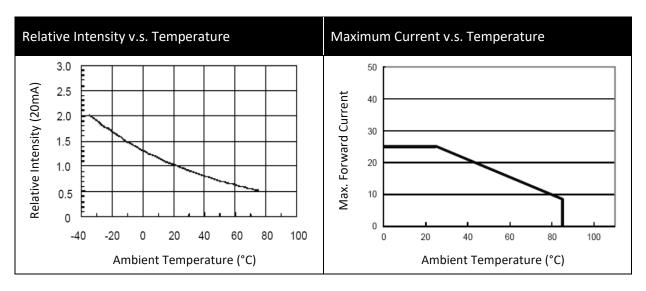
Dominant Wavelength Classifications (IF = 20mA):

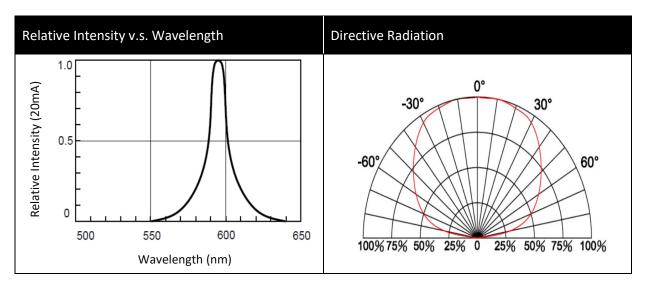
Code	Min.	Max.	Unit
16	587	589	
17	589	592	
18	592	595	nm
19	595	598	



ELECTRO-OPTICAL CHARACTERISTICS:



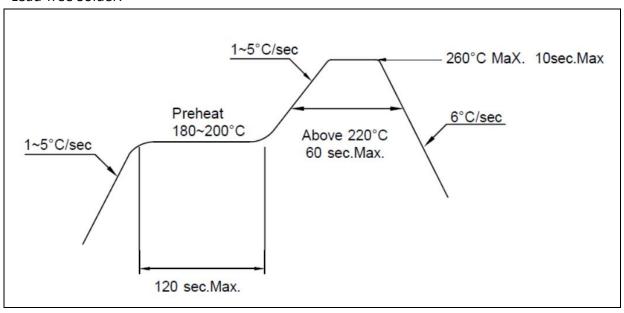






RECOMMENDED SOLDERING PROFILE:

Lead-free Solder:



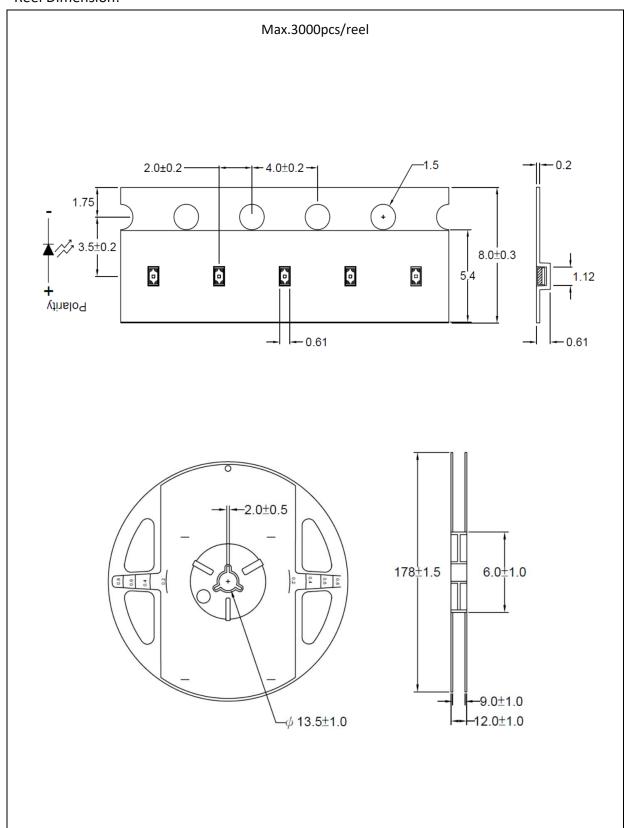
Note:

- 1. Maximum reflow soldering: 2 times.
- 2. Maximum soldering temperature should be limited to 260°C.
- 3. Before, during, and after soldering, should not apply stress on the components and PCB board.



PACKING SPECIFICATION:

Reel Dimension:





PRECAUTIONS OF USE:

Storage:

It is recommended to store the products in the following conditions:

- Humidity: 60% R.H. Max.
- Temperature: 5°C~30°C (41°F ~86°F).

Shelf life in sealed bag: 12 months at 5°C~30°C and <60% R.H.

Once the package is opened, the products should be used within a week. Otherwise, they should be kept in a damp-proof box with descanting agent <10% R.H. and apply baking before use.

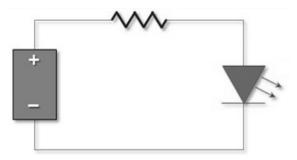
Baking:

It is recommended to bake the LED before soldering if the pack has been unsealed for longer than 24hrs. The suggested baking conditions are as followings:

• 60±3°C x 72hrs and <5%RH, taped / reel package.

It's normal to see slight color fading of carrier (light yellow) after baking in process.

Testing Circuit:



Must apply resistor(s) for protection (over current proof).

Cleaning:

Use alcohol-based cleaning solvents such as isopropyl alcohol to clean the LED carrier / package. Avoid putting any stress force directly on to the LED lens.

ESD (Electrostatic Discharge):

Static Electricity or power surge will damage the LED. Use of a conductive wrist band or anti-electrosatic glove is recommended when handing the LED all time. All devices, equipment, machinery, work tables, and storage racks must be properly grounded.

In the events of manual working in process, make sure the devices are well protected from ESD at any time.



REVISION RECORD:

Version	Date	Summary of Revision
A1.0	14/12/2020	Datasheet set-up.
A1.1	25/10/2021	New datasheet format.