



PRODUCT DATASHEET



- ▶ PCB / CHIP LED
- ▶ 0603 (1608) 0.4t
- Yellow 590nm





N0Y12S94

APPLICATIONS:

- Backlighting
- Indication Light
- Switch light
- Dashboard
- Consumer Goods
- 3C Products

<u>0603 (1608) 0.4t</u>



FEATURES:

- Package: PCB / CHIP LED Top View
- Forward Current: 20mA
- Forward Voltage (typ.): 2.1V
- Luminous Intensity (typ.): 125mcd@20mA
- Colour: Yellow
- Dominant Wavelength (typ.): 590nm
- Viewing Angle: 140°
- Materials:
 - Lead Frame: PCB
 - Resin: Epoxy (Water Clear)
- Operating Temperature: -40~+85°C
- Storage Temperature: -40~+100°C
- Grouping Parameters:
 - Forward voltage
 - Luminous intensity
 - Dominant wavelength
- Soldering Methods: Reflow
- MSL Level: acc. to JEDEC Level 2a
- Packing: 8mm tape with max.4000/reel, ø180mm (7")





CHARACTERISTICS:

Absolute Maximum Characteristics (Ta=25°C)

Parameter	Symbol	Ratings	Unit
Forward Current	lF	30	mA
Peak Forward Current Duty 1/10; width 0.1ms	IFP	100	mA
Reverse Voltage	V _R	8	V
Reverse Current @8V	IR	10	μΑ
Junction Temperature	Tj	110	°C
Operating Temperature	Topr	-40~+80	°C
Storage Temperature	T _{STG}	-40~+100	°C

Electrical & Optical Characteristics (Ta=25°C)

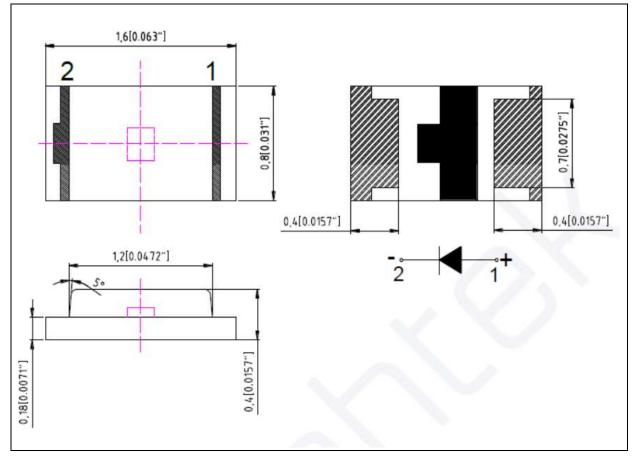
Parameter Symbol		Values			Unit	Test
Parameter Symbol	Symbol	Min.	Тур.	Max.	Omt	Condition
Forward Voltage	VF	1.6		2.5	V	I⊧=20mA
Luminous Intensity	Iv	80	125		mcd	I⊧=20mA
Dominant Wavelength	λ_{D}	585		595	nm	l⊧=20mA
Viewing Angle	20 _{1/2}		140		deg	I _F =20mA

1. Luminous intensity (Iv) $\pm 10\%$, Forward Voltage (V_F) $\pm 0.1V$.



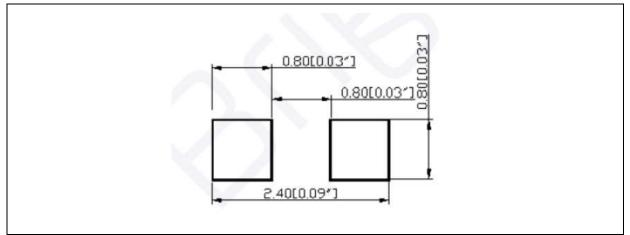
OUTLINE DIMENSION:

Package Dimension:



- 1. All dimensions are in millimetre (mm).
- 2. Tolerance ±0.2mm, unless otherwise noted.

Recommended Soldering Pad Dimension:



- 1. Dimensions are in millimetre (mm).
- 2. Tolerance ± 0.1 mm with angle tolerance $\pm 0.5^{\circ}$.



BINNING GROUPS:

Code	Min.	Max.	Unit
b	1.6	1.9	
с	1.9	2.2	V
d	2.2	2.5	

Forward Voltage Classifications (I_F = 20mA):

Luminous Intensity Classifications (I_F = 20mA):

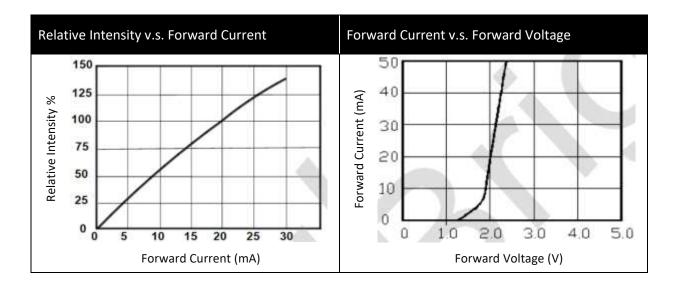
Code	Min.	Max.	Unit
I	80	100	
J	100	125	mod
К	125	160	mcd
L	160	200	

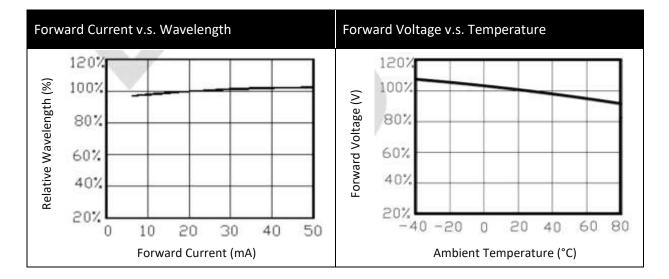
Dominant Wavelength Classifications (I_F = 20mA):

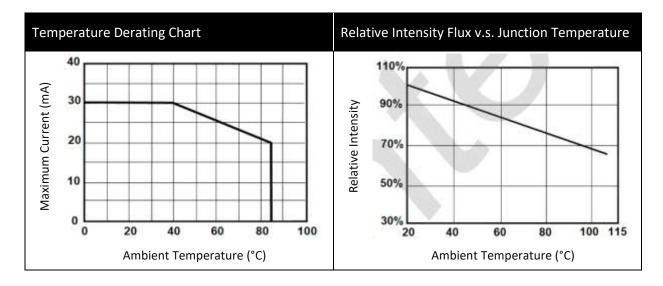
Code	Min.	Max.	Unit
m	585	590	2.22
n	590	595	nm



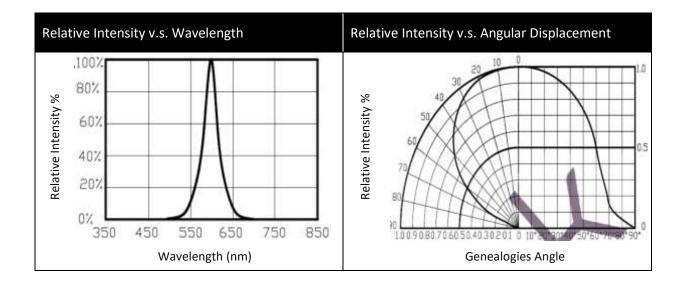
ELECTRO-OPTICAL CHARACTERISTICS:







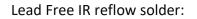


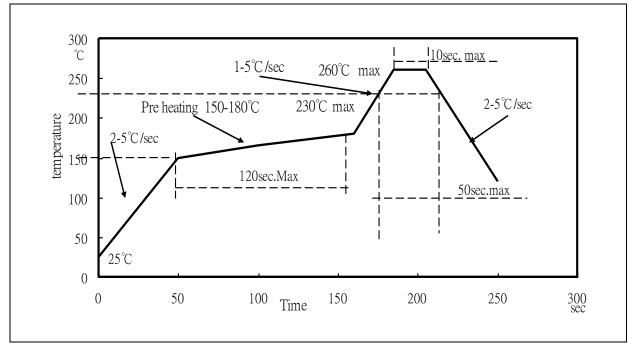


6



RECOMMENDED SOLDERING PROFILE:





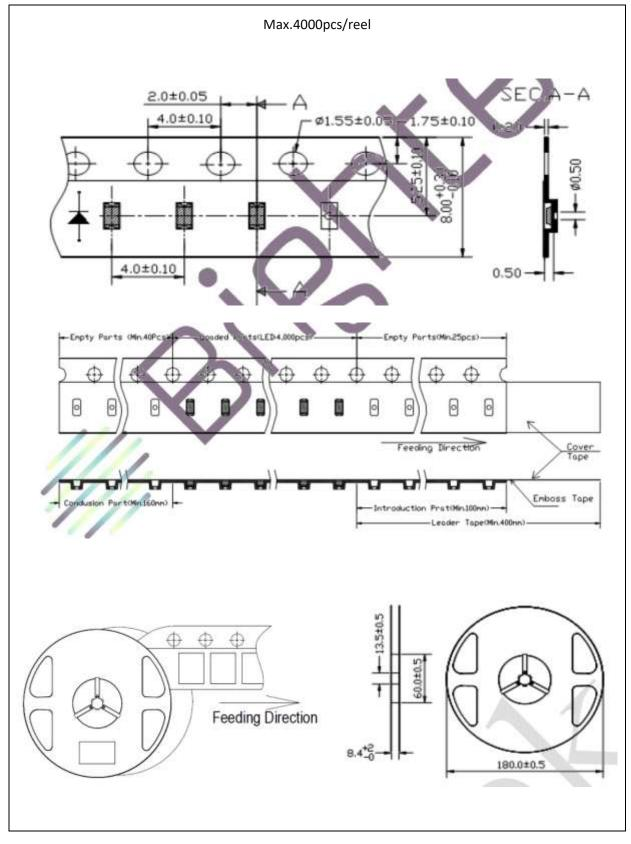
Note:

- 1. Recommend reflow temperature 240°C. The maximum soldering temperature should be limited to 260°C.
- 2. Maxima reflow soldering: 3 times.
- 3. Before, during, and after soldering, should not apply stress on the components and PCB board.



PACKING SPECIFICATION:

Reel Dimension:



Copyright O 2007-2023 Brightek (Europe) Limited. All rights reserved. The information in this document is subject to change without notice.

8

PRECAUTIONS OF USE:



Storage:

It is recommended to store the products in the following conditions:

- Humidity: 60% R.H. Max.
- Temperature: 5°C~30°C (41°F ~86°F).

Shelf life in sealed bag: 12 months at 5°C~30°C and <60% R.H.

Once the package is opened, the products should be used within a week. Otherwise, they should be kept in a damp-proof box with descanting agent <10% R.H. and apply baking before use.

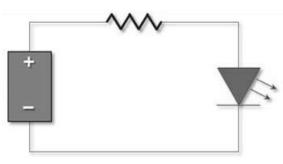
Baking:

It is recommended to bake the LED before soldering if the pack has been unsealed for longer than 24hrs. The suggested baking conditions are as followings:

• 60±3°C x 6hrs and <5%RH, taped / reel package.

It's normal to see slight color fading of carrier (light yellow) after baking in process.

Testing Circuit:



Must apply resistor(s) for protection (over current proof).

Cleaning:

Use alcohol-based cleaning solvents such as isopropyl alcohol to clean the LED carrier / package. Avoid putting any stress force directly on to the LED lens.

ESD (Electrostatic Discharge):

Static Electricity or power surge will damage the LED. Use of a conductive wrist band or anti-electrosatic glove is recommended when handing the LED all time. All devices, equipment, machinery, work tables, and storage racks must be properly grounded.

In the events of manual working in process, make sure the devices are well protected from ESD at any time.



REVISION RECORD:

Version	Date	Summary of Revision
A1.0	19/05/2016	Datasheet set-up.
A1.1	23/05/2022	New datasheet format.
A1.2	07/09/2023	Revise Viewing Angle value.