













- ► EMC 2-PIN SMD
- ➤ 3030 0.52t
- ► Warm White 3200K

NOW63S73 (High TLCI)





# **3030 EMC Series**





Release Date: 18 May 2023 Version: A1.0

Package: Top View EMC White Package

Forward Current: 120mA Forward Voltage (typ.): 5.9V

Luminous Flux (typ.): 72lm@120mA

Colour: Warm White

Colour Temperature (CCT): 3200K

Viewing Angle: 120°

**Materials:** 

**FEATURES:** 

Die: InGaN

Resin: Silicon (Yellow Diffused)

Package: EMC

Operating Temperature: -40~+105°C Storage Temperature: -40~+105°C

CRI/TLCI (min.): 95/95

**Grouping Parameters:** 

Forward Voltage

Luminous Flux

**CIE Chromaticity** 

**Soldering Methods: Reflow Soldering** 

MSL Level: MSL3 according to J-STD020

Packing: 8mm tape with max.5000/reel, ø165mm (6.5")

#### **APPLICATIONS:**

- **General Lighting**
- Museum Lighting
- Portable Lighting
- **Commercial Lighting**

Backlight for LCD

**Indoor Lighting** 



### **CHARACTERISTICS:**

### Absolute Maximum Characteristics (Ta=25°C)

Parameter	Symbol	Ratings	Unit
DC Forward Current	I <sub>F</sub>	200	mA
Pulse Forward Current (Duty 1/10, width≤100μS)	I <sub>PF</sub>	300	mA
Power Dissipation	P <sub>D</sub>	640	mW
Reverse Voltage	$V_R$	5	V
Reverse Current @10V	I <sub>R</sub>	10	μΑ
Junction Temperature	Tj	120	°C
Thermal Resistance (Junction to Solder Point)	R <sub>THJS</sub>	13	°C/W
Operating Temperature	T <sub>OPR</sub>	-40~+105	°C
Storage Temperature	T <sub>STG</sub>	-40~+105	°C
Soldering Temperature	T <sub>SOL</sub>	230/260 for 10S	°C
Colour Rendering Index	CRI	min.95 / typ.96	
Television Lighting Consistency Index	TLCI	min.95	

## Electrical & Optical Characteristics (Ta=25°C)

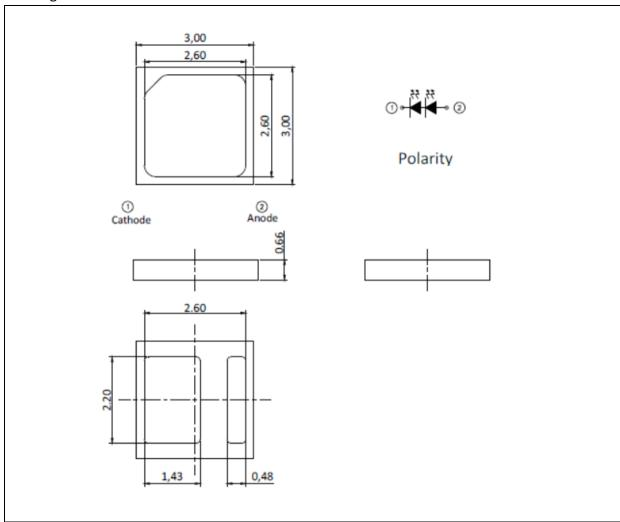
Darameter	Cumbal	Values			Unit	Test	
Parameter	Symbol	Min.	Тур.	Max.	Onit	Condition	
Forward Voltage	$V_{F}$	5.6	5.9	6.4	V	I <sub>F</sub> =120mA	
Luminous Flux	Ф۷	65	72	85	lm	I <sub>F</sub> =120mA	
Chromaticity Coordinates	Х		0.4263			I <sub>F</sub> =120mA	
	Υ		0.4003				
Colour Temperature	ССТ		3200		К	I <sub>F</sub> =120mA	
Viewing Angle	2θ <sub>1/2</sub>		120		deg	I <sub>F</sub> =120mA	

<sup>1.</sup> Luminous flux ( $\Phi_V$ ) ±7%, Forward Voltage ( $V_F$ ) ±0.1V



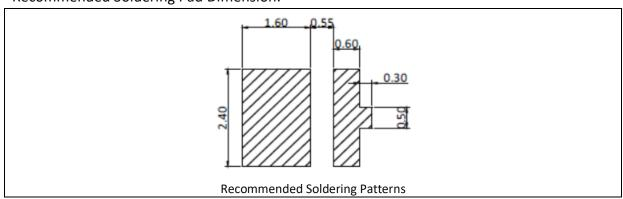
### **OUTLINE DIMENSION:**

### Package Dimension:



- 1. All dimensions are in millimetre (mm).
- 2. Tolerance ±0.2mm, unless otherwise noted.

### Recommended Soldering Pad Dimension:



- 1. Dimensions are in millimetre (mm).
- 2. Tolerance  $\pm 0.1$ mm with angle tolerance  $\pm 0.5$ °.



### **BINNING GROUPS:**

### Forward Voltage Classifications (I<sub>F</sub> = 120mA):

Code	Min.	Max.	Unit	
Z3	5.6	5.8		
A4	5.8	6.0	V	
B4	6.0	6.2		
C4	6.2	6.4		

### Luminous Flux Classifications ( $I_F = 120 \text{mA}$ ):

Code	Min.	Max.	Unit	
1T	65	70	- lm	
1W	70	75		
1X	75	80		
5A	80	85		



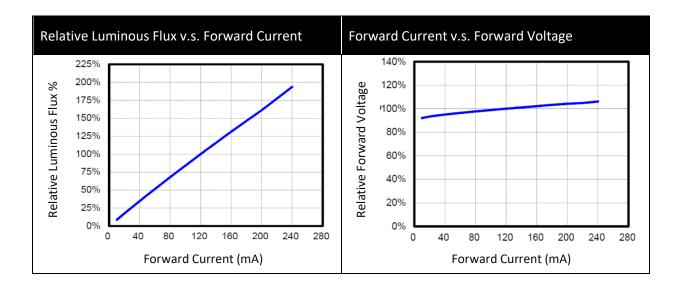
### **CIE CHROMATICITY DIAGRAM:**

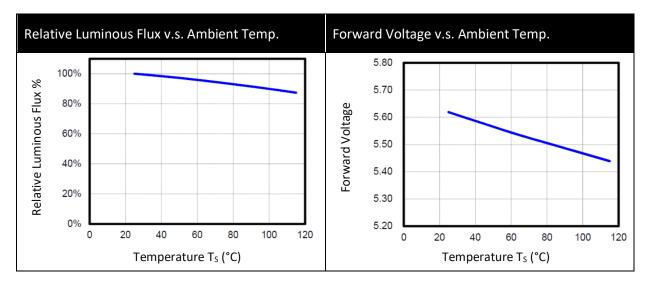
Chromaticity Coordinates Classifications (I<sub>F</sub> = 120mA):

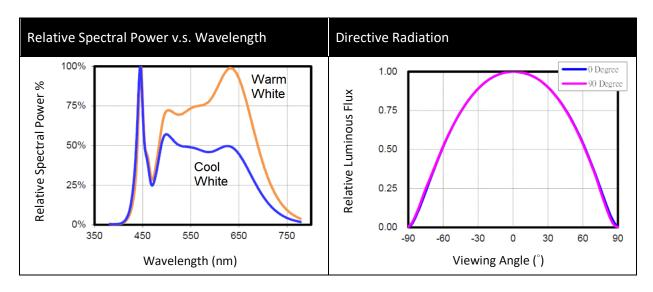
	Code	Centre		Radius		Angle	
a / )		Х	Υ	а	b	Φ	
<u>Б</u> Ф	32SC5	0.4263	0.4003	0.014675	0.006850	53.43	



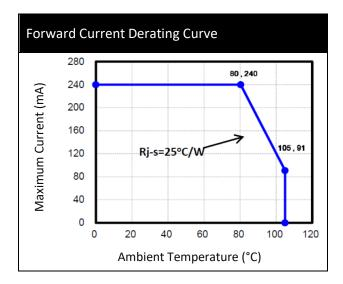
### **ELECTRO-OPTICAL CHARACTERISTICS:**







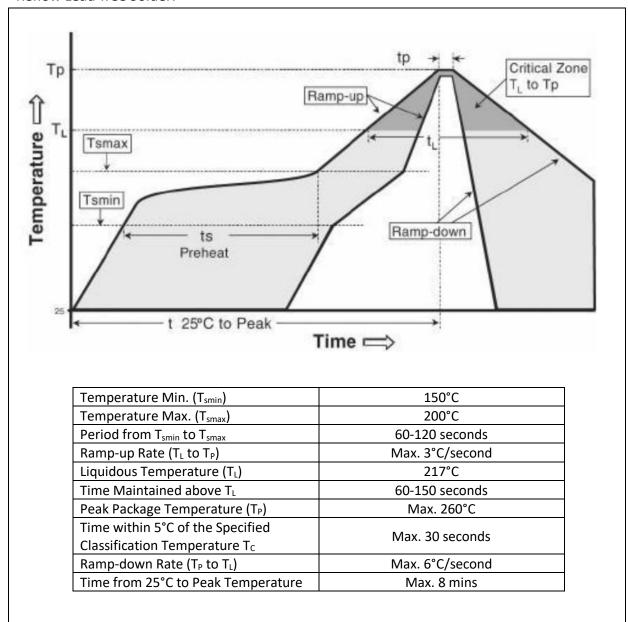






#### **RECOMMENDED SOLDERING PROFILE:**

#### Reflow Lead-free Solder:



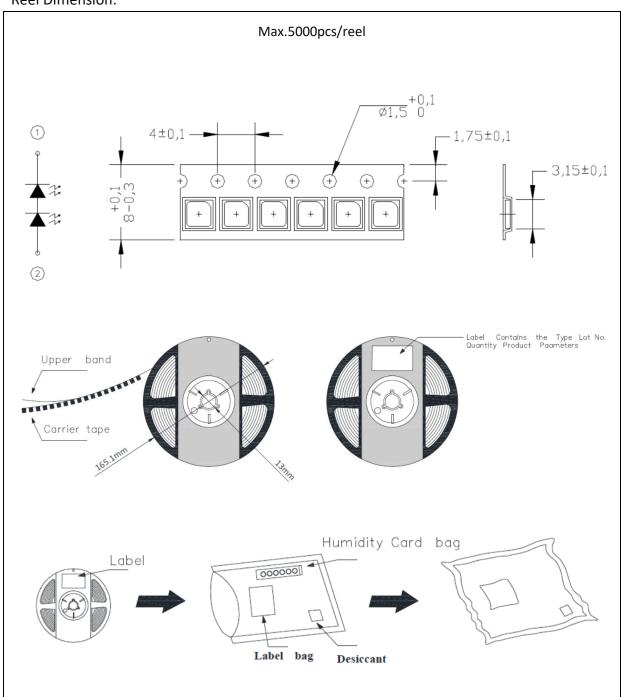
#### Note:

- 1. Maximum reflow soldering: 2 times.
- 2. Before, during, and after soldering, should not apply stress on the components and PCB board.
- 3. Recommended soldering temperature: 230°C. The maximum soldering temperature should be limited to 260°C for max. 10seconds.



### **PACKING SPECIFICATION:**

### Reel Dimension:





#### PRECAUTIONS OF USE:

#### Storage:

It is recommended to store the products in the following conditions:

• Humidity: 60% R.H. Max.

• Temperature: 5°C~30°C (41°F ~86°F).

Shelf life in sealed bag: 12 months at 5°C~30°C and <60% R.H.

Once the package is opened, the products should be used within a week. Otherwise, they should be kept in a damp-proof box with descanting agent <10% R.H. and apply baking before use.

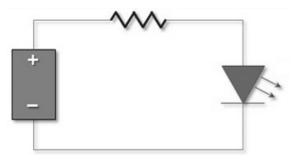
#### Baking:

It is recommended to bake the LED before soldering if the pack has been unsealed for longer than 24hrs. The suggested baking conditions are as followings:

• 60±5°C x 24hrs and <5%RH, taped / reel package.

It's normal to see slight color fading of carrier (light yellow) after baking in process.

#### **Testing Circuit:**



Must apply resistor(s) for protection (over current proof).

#### Cleaning:

Use alcohol-based cleaning solvents such as isopropyl alcohol to clean the LED carrier / package. Avoid putting any stress force directly on to the LED lens.

#### ESD (Electrostatic Discharge):

Static Electricity or power surge will damage the LED. Use of a conductive wrist band or anti-electrosatic glove is recommended when handing the LED all time. All devices, equipment, machinery, work tables, and storage racks must be properly grounded.

In the events of manual working in process, make sure the devices are well protected from ESD at any time.



### **REVISION RECORD:**

Version	Date	Summary of Revision
A1.0	18/05/2023	Datasheet set-up.