










PRODUCT DATASHEET



- ► CSP CHIP LED
- ➤ 2020 0.94t Series
- ► Cool White (5700K)

N0W57S21





2020 0.94t Series





FEATURES:

Package: Ceramic High Power CSP Package

Forward Current: 350~500mA Forward Voltage (typ.): 9.0V

Luminous Flux (typ.): 390lm@350mA

Colour: Cool White

CCT/Colour Temperature (typ.): 5400~6000K

Viewing angle: 115°

Materials:

Die: Flip-Chip InGaN

Resin: Silicon (Yellow Diffused)

L/T Finish: Ag plated

Operating Temperature: -40~+125°C Storage Temperature: -40~+125°C

Grouping parameters:

Forward Voltage

Luminous Flux

CIE Chromaticity

Soldering methods: IR Reflow

Preconditioning: MSL2 according to J-STD020

Packing: 8mm tape with max.1000pcs /reel, ø180mm (7")

APPLICATIONS:

- Automotive Lightning
- **Decorative Lighting**
- Portable Lighting
- **Outdoor Lighting**
- **Commercial Lighting**
- **Indoor Lighting**
- **Industrial Lighting**

Release Date: 30 November 2021 Version: A1.1



CHARACTERISTICS:

Absolute Maximum Characteristics (Ta=25°C)

Parameter	Symbol	Ratings	Unit
DC Forward Current	I _F	500	mA
Reverse Voltage	V _R	12	V
Junction Temperature	Tj	150	°C
Thermal Resistance Junction to Solder Point	R _{th(J-S)}	4	°C/W
Temperature Coefficient of Voltage		-2.5	mV/°C
Operating Temperature	T _{OPR}	-40~+125	°C
Storage Temperature	T _{STG}	-40~+125	°C
Colour Rendering Index / Ra	CRI	70	

Electrical & Optical Characteristics (Ta=25°C)

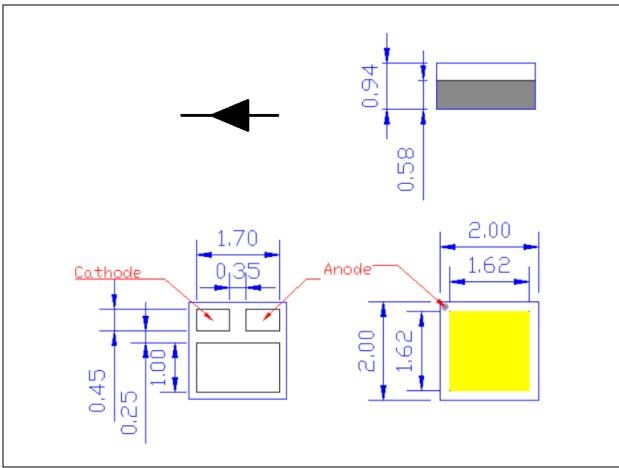
Parameter	Symbol	Values			Unit	Test	
raiailletei	Зуппоот	Min.	Тур.	Max.	Offic	Condition	
Forward Voltage	VF	8.5	9.0	10.0	V	I _F =350mA	
Luminous Flux	Ф۷	360	390	420	lm	I _F =350mA	
Chromaticity Coordinates	Х		0.3290			I _F =350mA	
	Υ		0.3417				
ССТ		5400		6000	К	I _F =350mA	
Viewing Angle	2θ _{1/2}		115		deg	I _F =350mA	

^{1.} Luminous flux (Φ_V) ±7%, Forward Voltage (V_F) ±0.05V, Viewing angle($2\theta_{1/2}$) ±10°, CRI ±2



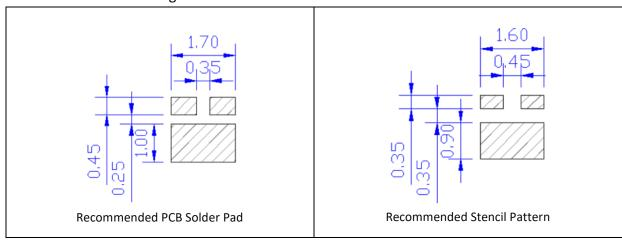
OUTLINE DIMENSION:

Package Dimension:



- 1. All dimensions are in millimetre (mm).
- 2. Tolerance ±0.13mm, unless otherwise noted.

Recommended Soldering Pad Dimension:



- 1. Dimensions are in millimetre (mm).
- 2. Tolerance ±0.12mm with angle tolerance ±0.5°.



BINNING GROUPS:

Forward Voltage Classifications (I_F = 350mA):

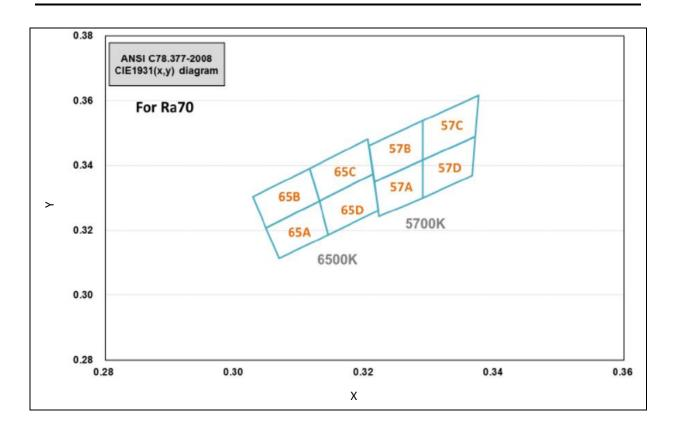
Code	Min.	Max.	Unit
ВР	8.5	8.8	
BQ	8.8	9.1	V
BR	9.1	9.4	V
BS	9.4	9.7	

Luminous Flux Classifications (I_F = 350mA):

Code	Min.	Max.	Unit
U18	360	380	
U19	380	400	lm
U20	400	420	



CIE CHROMATICITY DIAGRAM:

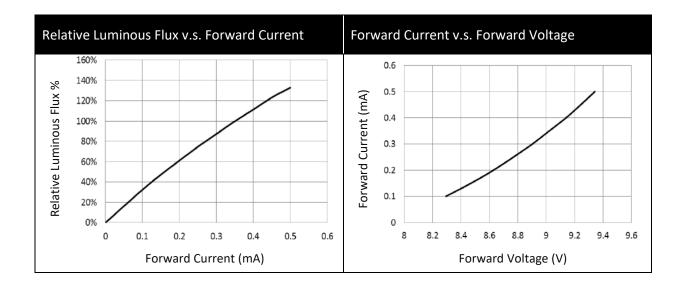


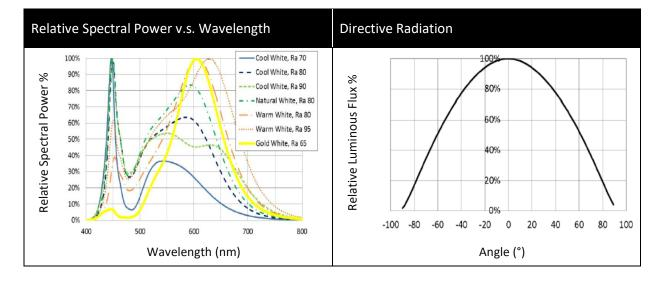
Chromaticity Coordinates Classifications (I_F = 350mA):

	1	1	2		3		4	
	Х	Y	Х	Υ	Х	Y	Х	Υ
57A	0.3215	0.3350	0.3290	0.3417	0.3290	0.3300	0.3222	0.3243
57B	0.3207	0.3462	0.3290	0.3538	0.3290	0.3417	0.3215	0.3350
57C	0.3290	0.3538	0.3376	0.3616	0.3371	0.3490	0.3290	0.3417
57D	0.3290	0.3417	0.3371	0.3490	0.3366	0.3369	0.3290	0.3300



ELECTRO-OPTICAL CHARACTERISTICS:

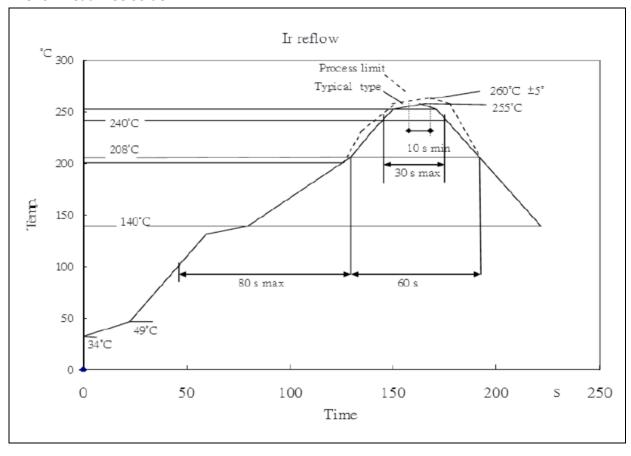






RECOMMENDED SOLDERING PROFILE:

Reflow Lead-free Solder:



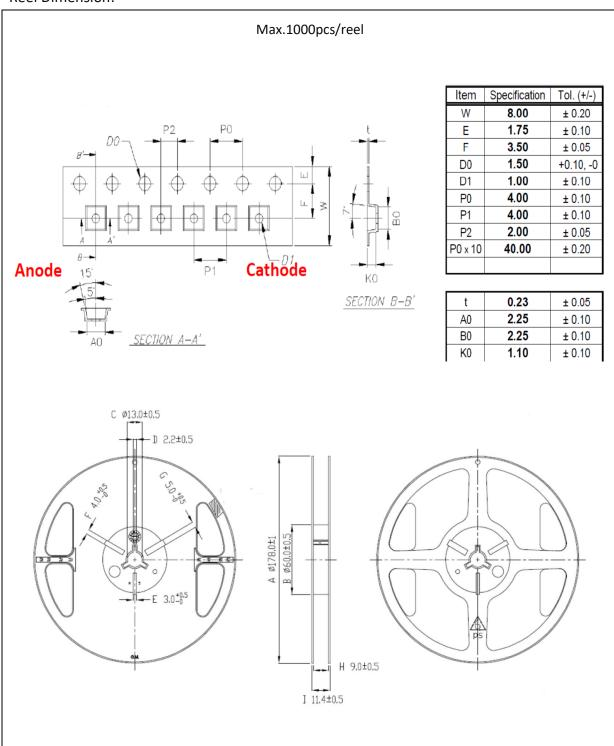
Note:

- 1. Maxima reflow soldering: 1 time.
- 2. The recommended reflow temperature is 240°C. The maximum soldering temperature should be limited to 260°C.
- 3. Before, during, and after soldering, should not apply stress on the components and PCB board.



PACKING SPECIFICATION:

Reel Dimension:





PRECAUTIONS OF USE:

Storage:

It is recommended to store the products in the following conditions:

- Humidity: 60% R.H. Max.
- Temperature: 5°C~30°C (41°F ~86°F).

Shelf life in sealed bag: 12 months at 5°C~30°C and <60% R.H.

Once the package is opened, the products should be used within a week. Otherwise, they should be kept in a damp-proof box with descanting agent <10% R.H. and apply baking before use.

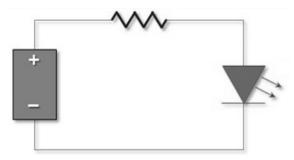
Baking:

It is recommended to bake the LED before soldering if the pack has been unsealed for longer than 24hrs. The suggested baking conditions are as followings:

• 60±3°C x 24hrs and <5%RH, taped / reel package.

It's normal to see slight color fading of carrier (light yellow) after baking in process.

Testing Circuit:



Must apply resistor(s) for protection (over current proof).

Cleaning:

Use alcohol-based cleaning solvents such as isopropyl alcohol to clean the LED carrier / package. Avoid putting any stress force directly on to the LED lens.

ESD (Electrostatic Discharge):

Static Electricity or power surge will damage the LED. Use of a conductive wrist band or anti-electrosatic glove is recommended when handing the LED all time. All devices, equipment, machinery, work tables, and storage racks must be properly grounded.

In the events of manual working in process, make sure the devices are well protected from ESD at any time.



REVISION RECORD:

Version	Date	Summary of Revision
A1.0	06/11/2020	Datasheet set-up.
A1.1	30/11/2021	New datasheet format.