









Release Date: 27 September 2021 Version: A1.1


PRODUCT DATASHEET



- ► CSP CHIP LED
- ▶ 0808 0.28t Series
- ► Cool White (6000K)

N0W53S65







FEATURES:

Package: Ceramic High Power CSP Package

Forward Current: 200~400mA Forward Voltage (typ.): 3.0V

Luminous Flux (typ.): 68lm@200mA

Colour: Cool White

CCT/Colour Temperature (typ.): 6000K

Viewing angle: 120°

Materials:

Die: Flip-Chip InGaN

Resin: Silicon (Yellow Diffused)

L/T Finish: Au plated

Operating Temperature: -40~+125°C Storage Temperature: -40~+125°C

Grouping parameters:

Forward Voltage

Luminous Flux

CIE Chromaticity

Soldering Method: IR Reflow

Recommended Soldering Paste: SAC305

Preconditioning: MSL2 according to J-STD020

Packing: Adhesive sheet with min.2000pcs/sheet

0808 0.28t Series





- **Decorative Lighting**
- Portable Lighting
- **Outdoor Lighting**
- **Commercial Lighting**
- **Indoor Lighting**
- **Industrial Lighting**



CHARACTERISTICS:

Absolute Maximum Characteristics (Ta=25°C)

| Parameter | Symbol | Ratings | Unit |
|-----------------------------|------------------|----------|------|
| DC Forward Current | IF | 400 | mA |
| Peak Pulsed Current * | IPF | 600 | mA |
| Power Dissipation | P _D | 1.34 | W |
| Reverse Voltage | V _R | 5 | V |
| Junction Temperature | Tj | 150 | °C |
| Operating Temperature | T _{OPR} | -40~+125 | °C |
| Storage Temperature | T _{STG} | -40~+125 | °C |
| Colour Rendering Index / Ra | CRI | 80 | |

^{* 1/10} duty cycle @1KHz

Electrical & Optical Characteristics (Ta=25°C)

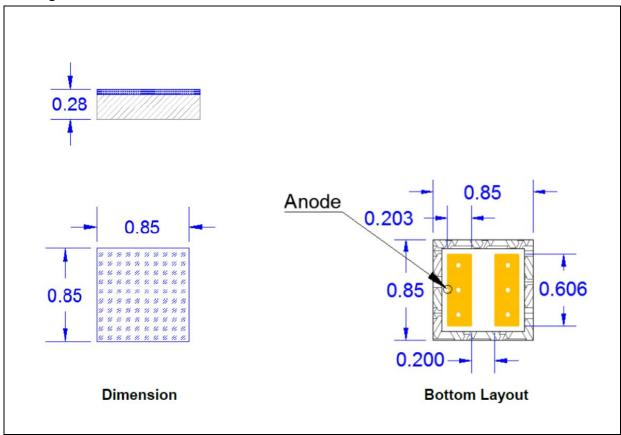
| Parameter | Symbol | Values | | | Unit | Test |
|-----------------------------|-------------------|--------|------|--------|-------------|-----------------------|
| raiailletei | Зуппоп | Min. | Тур. | Max. | Offic | Condition |
| Forward Voltage | V _F | 2.9 | 3.0 | 3.2 | V | I _F =200mA |
| Luminous Flux | Ф۷ | 64 | 68 | 72 | lm | I _F =200mA |
| Chromaticity Coordinates | Х | 0.3365 | | 0.3582 | | I _F =200mA |
| | Υ | 0.3245 | | 0.3905 | | |
| ССТ | | | 6000 | | К | I _F =200mA |
| Viewing Angle | 2θ _{1/2} | | 120 | | deg | I _F =200mA |

^{1.} Luminous flux (Φ_V) ±7%, Forward Voltage (V_F) ±0.05V, Viewing angle($2\theta_{1/2}$) ±10°, CRI ±2



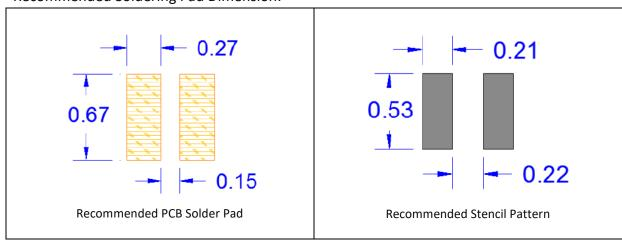
OUTLINE DIMENSION:

Package Dimension:



- 1. All dimensions are in millimetre (mm).
- 2. Tolerance ±0.13mm, unless otherwise noted.

Recommended Soldering Pad Dimension:



- 1. Dimensions are in millimetre (mm).
- 2. Tolerance ±0.12mm with angle tolerance ±0.5°.



BINNING GROUPS:

Forward Voltage Classifications (I_F = 200mA):

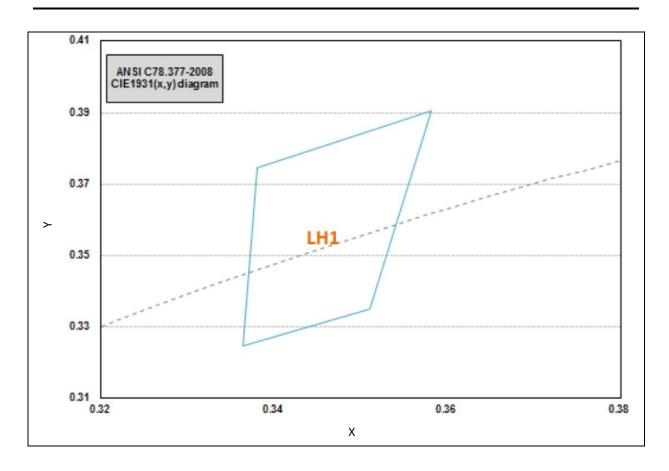
| Code | Min. | Max. | Unit |
|------|------|------|------|
| A9 | 2.9 | 3.0 | |
| AA | 3.0 | 3.1 | V |
| AB | 3.1 | 3.2 | |

Luminous Flux Classifications ($I_F = 200 \text{mA}$):

| Code | Min. | Max. | Unit |
|------|------|------|------|
| BD2 | 64 | 66 | |
| BD3 | 66 | 68 | lua |
| BD4 | 68 | 70 | lm |
| BD5 | 70 | 72 | |



CIE CHROMATICITY DIAGRAM:

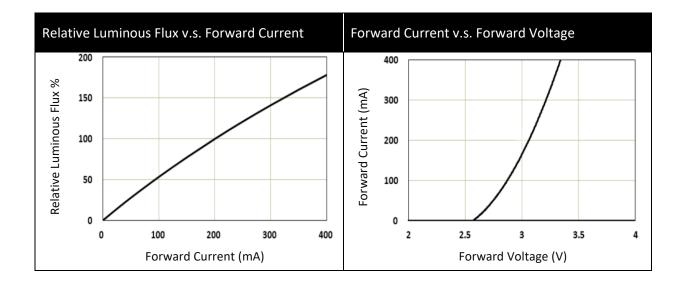


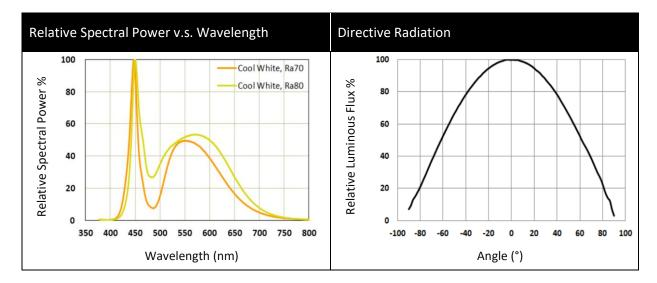
Chromaticity Coordinates Classifications (IF = 200mA):

| | 1 | | 1 2 | | 3 | | 4 | |
|-----|--------|--------|--------|--------|--------|--------|--------|--------|
| | Х | Y | Х | Y | Х | Υ | Х | Υ |
| LH1 | 0.3381 | 0.3745 | 0.3365 | 0.3245 | 0.3511 | 0.3349 | 0.3582 | 0.3905 |



ELECTRO-OPTICAL CHARACTERISTICS:

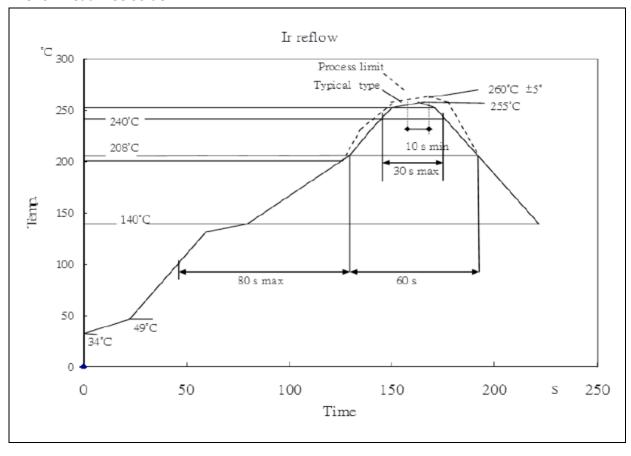






RECOMMENDED SOLDERING PROFILE:

Reflow Lead-free Solder:



Note:

- 1. Maxima reflow soldering: 1 time.
- 2. The recommended reflow temperature is 240°C. The maximum soldering temperature should be limited to 260°C.
- 3. Before, during, and after soldering, should not apply stress on the components and PCB board.

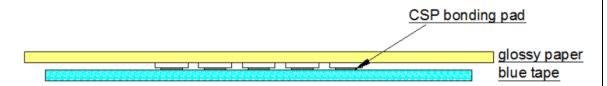


PACKING SPECIFICATION:

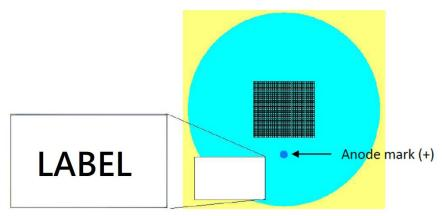
Adhesive Sheet Dimension:

Min.2000pcs/reel

1. CSP LEDs are placed on the blue adhesive tape and the bonding pads facing down (i.e., Bonding pad is adhered to the tape) and covered with a glossy paper as below figure.



2. CSP LEDs array must be placed within the center of the blue adhesive tape and the bar code label is located on the back of the blue tape at the left lower corner as below figure.



| Item | Dimension |
|-----------------------------|--|
| Blue adhesive tape | 215 mm X 210 mm (± 10 mm) |
| Backing glossy paper | Ф204 mm (± 10 mm) |
| Label location on blue tape | Lower left corner; 75 mm X 45 mm (± 10 mm) |

- 3. The sheet (blue adhesion tape & glossy paper) must be packed in an anti-electrostatic bag and paper box for shipment.
- 4. The ESD attention label is stamped on bag.
- 5. Each box and each sheet should be labeled with information describing its content.



PRECAUTIONS OF USE:

Storage:

It is recommended to store the products in the following conditions:

- Humidity: 60% R.H. Max.
- Temperature: 5°C~30°C (41°F ~86°F).

Shelf life in sealed bag: 12 months at 5°C~30°C and <60% R.H.

Once the package is opened, the products should be used within a week. Otherwise, they should be kept in a damp-proof box with descanting agent <10% R.H. and apply baking before use.

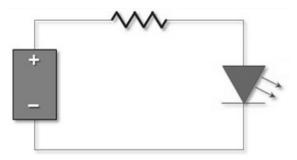
Baking:

It is recommended to bake the LED before soldering if the pack has been unsealed for longer than 24hrs. The suggested baking conditions are as followings:

• 60±3°C x 24hrs and <5%RH, taped / reel package.

It's normal to see slight color fading of carrier (light yellow) after baking in process.

Testing Circuit:



Must apply resistor(s) for protection (over current proof).

Cleaning:

Use alcohol-based cleaning solvents such as isopropyl alcohol to clean the LED carrier / package. Avoid putting any stress force directly on to the LED lens.

ESD (Electrostatic Discharge):

Static Electricity or power surge will damage the LED. Use of a conductive wrist band or anti-electrosatic glove is recommended when handing the LED all time. All devices, equipment, machinery, work tables, and storage racks must be properly grounded.

In the events of manual working in process, make sure the devices are well protected from ESD at any time.



REVISION RECORD:

| Version | Date | Summary of Revision |
|---------|------------|-----------------------|
| A1.0 | 14/10/2020 | Datasheet set-up. |
| A1.1 | 27/09/2021 | New datasheet format. |