










PRODUCT DATASHEET



- ► CSP CHIP LED
- ▶ 1818 0.92t Series
- Cool White (5400~8000K)

N0W53S46





1818 0.92t Series





Release Date: 29 November 2021 Version: A1.1

FEATURES:

Package: Ceramic High Power CSP Package

Forward Current: 300mA Forward Voltage (typ.): 9.5V

Luminous Flux (typ.): 350lm@300mA

Colour: Cool White

CCT/Colour Temperature (typ.): 5400~8000K

Viewing angle: 115°

Materials:

Die: Flip-Chip InGaN

Resin: Silicon (Yellow Diffused)

L/T Finish: Ag plated

Operating Temperature: -40~+125°C Storage Temperature: -40~+125°C

Grouping parameters:

Forward Voltage

Luminous Flux

CIE Chromaticity

Soldering methods: IR Reflow

Preconditioning: MSL2 according to J-STD020

Packing: 8mm tape with max.1000pcs /reel, ø180mm (7")

APPLICATIONS:

- **Decorative Lighting**
- Portable Lighting
- **Outdoor Lighting**
- **Commercial Lighting**
- **Indoor Lighting Industrial Lighting**



CHARACTERISTICS:

Absolute Maximum Characteristics (Ta=25°C)

Parameter	Symbol	Ratings	Unit
DC Forward Current	IF	350	mA
Power Dissipation	P _D	3.5	W
Reverse Voltage	V _R	15	V
Junction Temperature	Tj	150	°C
Thermal Resistance Junction to Solder Point	R _{th(J-S)}	10	°C/W
Temperature Coefficient of Voltage		-2.5	mV/°C
Operating Temperature	T _{OPR}	-40~+125	°C
Storage Temperature	T _{STG}	-40~+125	°C
Colour Rendering Index / Ra	CRI	70	

Electrical & Optical Characteristics (Ta=25°C)

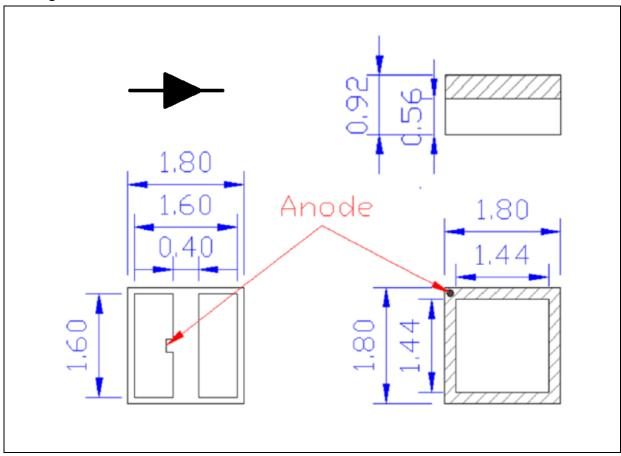
Parameter	Symbol	Values			Unit	Test	
Parameter	Зуппоп	Min.	Тур.	Max.	Offic	Condition	
Forward Voltage	V _F	8.8	9.5	10	V	I _F =300mA	
Luminous Flux	Ф۷	330	350	370	lm	I _F =300mA	
Chromaticity Coordinates	Х		0.3215			I _F =300mA	
	Υ		0.3350				
ССТ		5400		8000	К	I _F =300mA	
Viewing Angle	2θ _{1/2}		115		deg	I _F =300mA	

^{1.} Luminous flux (Φ_V) ±7%, Forward Voltage (V_F) ±0.05V, Viewing angle($2\theta_{1/2}$) ±10°, CRI ±2



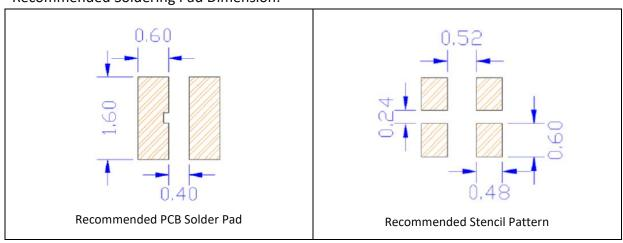
OUTLINE DIMENSION:

Package Dimension:



- 1. All dimensions are in millimetre (mm).
- 2. Tolerance ±0.13mm, unless otherwise noted.

Recommended Soldering Pad Dimension:



- 1. Dimensions are in millimetre (mm).
- 2. Tolerance ±0.12mm with angle tolerance ±0.5°.



BINNING GROUPS:

Forward Voltage Classifications (I_F = 300mA):

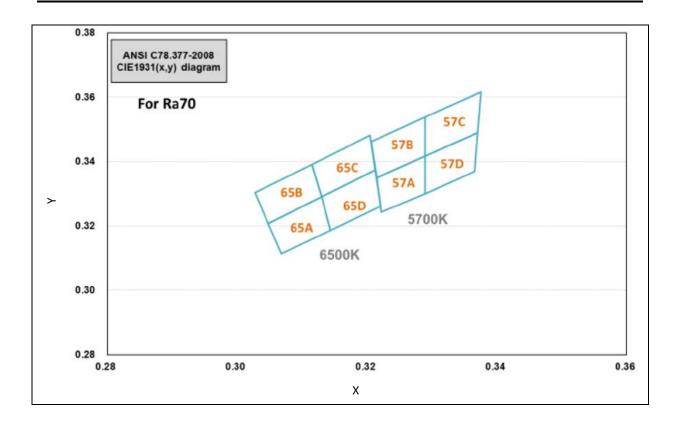
Code	Min.	Max.	Unit
BQ	8.8	9.1	
BR	9.1	9.4	
BS	9.4	9.7	V
ВТ	9.7	10.0	
BU	10.0	10.3	

Luminous Flux Classifications (I_F = 300mA):

Code	Min.	Max.	Unit	
E17	330	350	lue	
E18	350	370	lm	



CIE CHROMATICITY DIAGRAM:

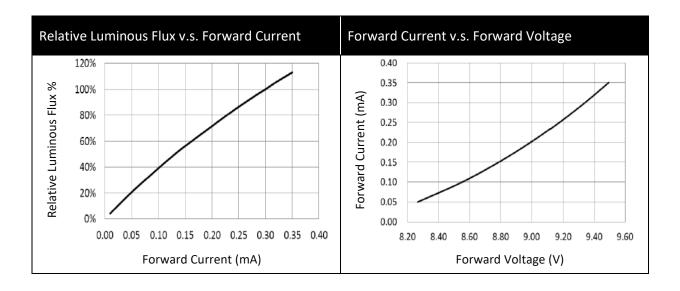


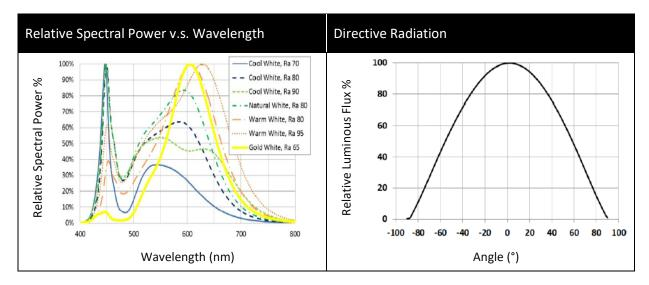
Chromaticity Coordinates Classifications (I_F = 300mA):

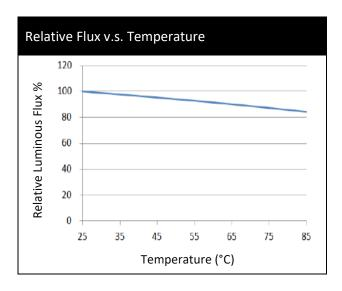
	1	l	2		3		4	
	Х	Υ	Х	Υ	Х	Υ	Х	Υ
57A	0.3215	0.3350	0.3290	0.3417	0.3290	0.3300	0.3222	0.3243
57B	0.3207	0.3462	0.3290	0.3538	0.3290	0.3417	0.3215	0.3350
57C	0.3290	0.3538	0.3376	0.3616	0.3371	0.3490	0.3290	0.3417
57D	0.3290	0.3417	0.3371	0.3490	0.3366	0.3369	0.3290	0.3300
65A	0.3048	0.3207	0.31310	0.3290	0.3144	0.3186	0.3068	0.3113
65B	0.3028	0.3304	0.3115	0.3391	0.3130	0.3290	0.3048	0.3207
65C	0.3115	0.3391	0.3205	0.3481	0.3213	0.3373	0.3130	0.3290
65D	0.3130	0.3290	0.3213	0.3373	0.3221	0.3261	0.3144	0.3186



ELECTRO-OPTICAL CHARACTERISTICS:



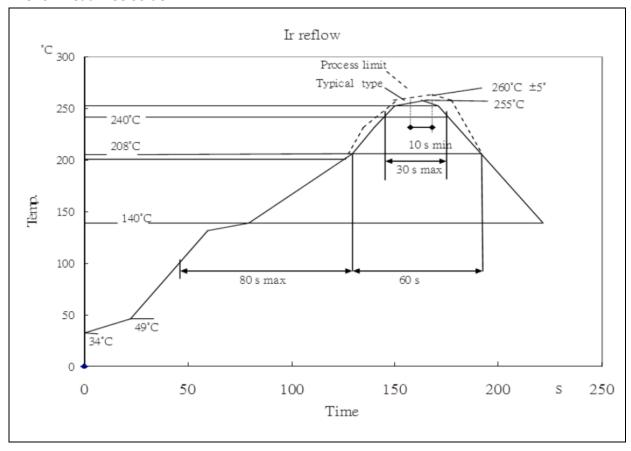






RECOMMENDED SOLDERING PROFILE:

Reflow Lead-free Solder:



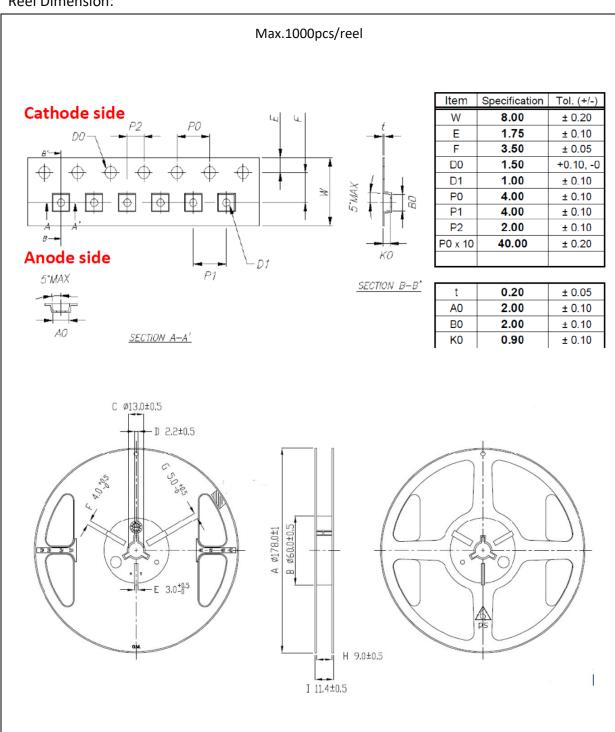
Note:

- 1. Maxima reflow soldering: 1 time.
- 2. The recommended reflow temperature is 240°C. The maximum soldering temperature should be limited to 260°C.
- 3. Before, during, and after soldering, should not apply stress on the components and PCB board.



PACKING SPECIFICATION:

Reel Dimension:





PRECAUTIONS OF USE:

Storage:

It is recommended to store the products in the following conditions:

- Humidity: 60% R.H. Max.
- Temperature: 5°C~30°C (41°F ~86°F).

Shelf life in sealed bag: 12 months at 5°C~30°C and <60% R.H.

Once the package is opened, the products should be used within a week. Otherwise, they should be kept in a damp-proof box with descanting agent <10% R.H. and apply baking before use.

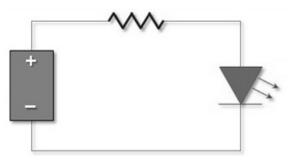
Baking:

It is recommended to bake the LED before soldering if the pack has been unsealed for longer than 24hrs. The suggested baking conditions are as followings:

• 60±3°C x 24hrs and <5%RH, taped / reel package.

It's normal to see slight color fading of carrier (light yellow) after baking in process.

Testing Circuit:



Must apply resistor(s) for protection (over current proof).

Cleaning:

Use alcohol-based cleaning solvents such as isopropyl alcohol to clean the LED carrier / package. Avoid putting any stress force directly on to the LED lens.

ESD (Electrostatic Discharge):

Static Electricity or power surge will damage the LED. Use of a conductive wrist band or anti-electrosatic glove is recommended when handing the LED all time. All devices, equipment, machinery, work tables, and storage racks must be properly grounded.

In the events of manual working in process, make sure the devices are well protected from ESD at any time.



REVISION RECORD:

Version	Date	Summary of Revision
A1.0	06/11/2020	Datasheet set-up.
A1.1	29/11/2021	New datasheet format.