









PRODUCT DATASHEET



- ► PLCC6 SMD
- ➤ 3433 1.92t Series
- ► Natural White (5000K)

N0W49S40Z





3433 1.92t Series





AEC-Q101

FEATURES:

Package: PLCC6 Top View White SMT Package

Forward Current: 140mA Forward Voltage (typ.): 3.2V

Luminous Intensity (typ.): 15900mcd@140mA

Colour: Natural White

Colour Temperature (CCT): 4745~5310

Viewing angle: 120°

Materials:

Resin: Silicon (Yellow Diffused)

L/T Finish: Ag plated

Operating Temperature: -40~+105°C

Storage Temperature: -40~+105°C

ESD (HBM): 6kV

Grouping parameters:

Forward voltage

Luminous intensity

CIE Chromaticity

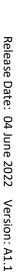
Soldering methods: IR Reflow

MSL: acc. to JEDEC Level 3 (J-STD20D)

Packing: 12mm tape with max.1000/reel, ø180mm (7")

APPLICATIONS:

- Automotive
- **Decorative Lighting**
- Backlighting
- Indicator
- Dashboard
- Display





CHARACTERISTICS:

Absolute Maximum Characteristics (Ta=25°C)

Parameter	Symbol	Ratings	Unit
Forward Current	IF	240	mA
Pulse Forward Current Duty 1/10, width 0.1ms	IPF	300	mA
Reverse Voltage	V _R	5	V
Reverse Current @10V	I _R	10	μΑ
Junction Temperature	Tj	125	°C
Electrostatics Discharge (HBM)	ESD	6000	V
Operating Temperature	T _{OPR}	-40~+105	°C
Storage Temperature	T _{STG}	-40~+105	°C
Soldering Temperature	T _{SD}	260	°C
Colour Rendering Index	CRI	80	

Electrical & Optical Characteristics (Ta=25°C)

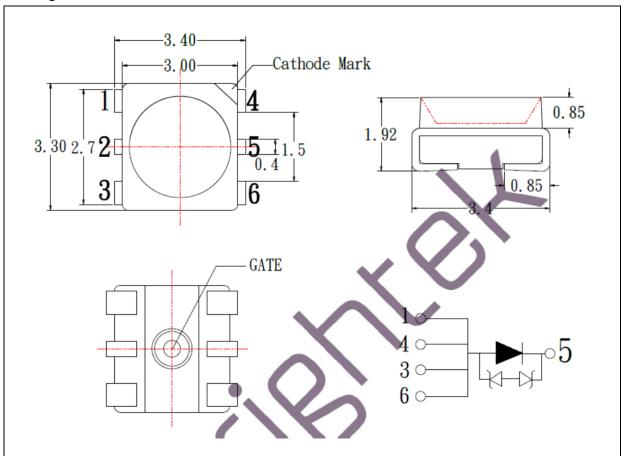
Darameter	Values			Unit	Test		
Parameter	Symbol	Min.	Тур.	Max.	Onit	Condition	
Forward Voltage	V _F	2.7	3.1	3.9	V	I _F =140mA	
Luminous Intensity	lv	10100	15900		mcd	I _F =140mA	
Luminous Flux	Ф۷		50		lm	I _F =140mA	
Chromaticity Coordinates	Х		0.3452			I _F =140mA	
	Υ		0.3558				
Colour Temperature	ССТ	4745	5000	5310	К	I _F =140mA	
Viewing Angle	2θ _{1/2}		120		deg	I _F =140mA	

^{1.} Luminous intensity (I_V) $\pm 10\%$, Forward Voltage (V_F) $\pm 0.1V$, Viewing angle($2\theta_{1/2}$) $\pm 5\%$, Wavelength ± 1 nm



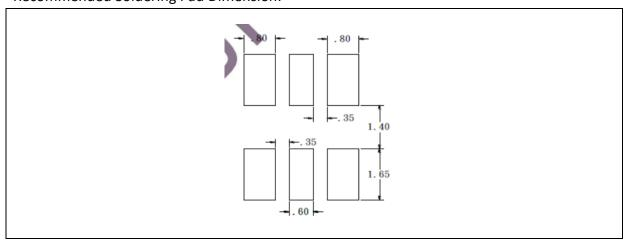
OUTLINE DIMENSION:

Package Dimension:



- 1. All dimensions are in millimetre (mm).
- 2. Tolerance ±0.2mm, unless otherwise noted.

Recommended Soldering Pad Dimension:



- 1. Dimensions are in millimetre (mm).
- 2. Tolerance ±0.1mm with angle tolerance ±0.5°.



BINNING GROUPS:

Forward Voltage Classifications (I_F = 140mA):

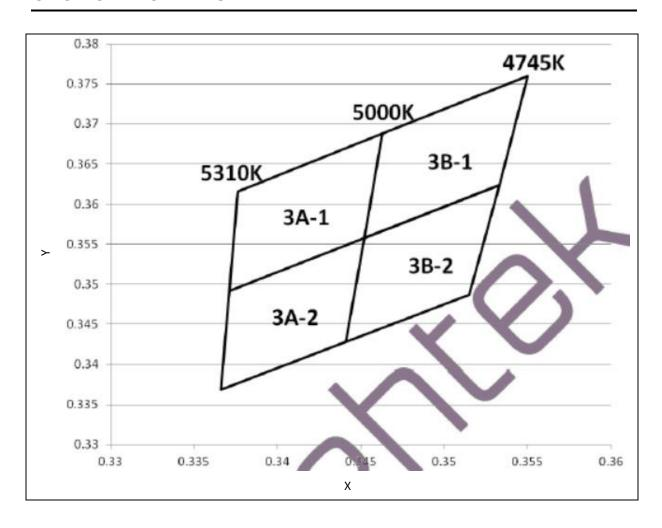
Code	Min.	Max.	Unit
Н	2.7	3.0	
I	3.0	3.3	V
J	3.3	3.6	V
К	3.6	3.9	

Luminous Intensity Classifications (I_F = 140mA):

Code	Min.	Max.	Unit
24	10100	13130	
25	13130	17000	mcd
26	17000	22110	



CIE CHROMATICITY DIAGRAM:

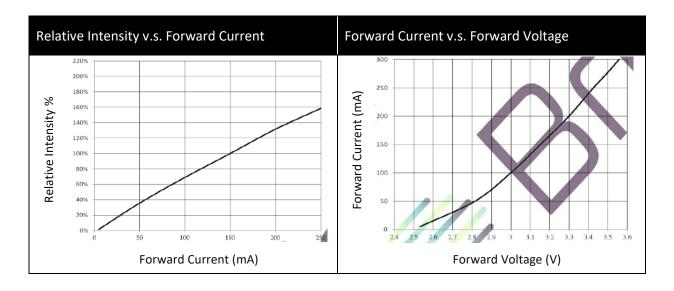


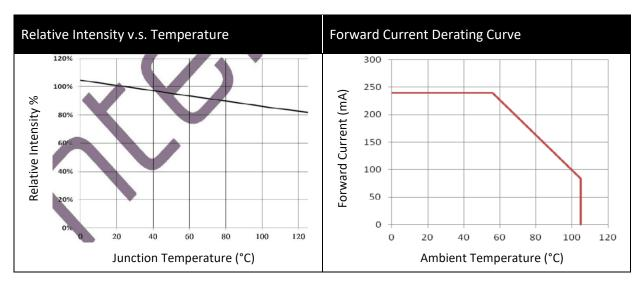
Chromaticity Coordinates Classifications (IF = 140mA):

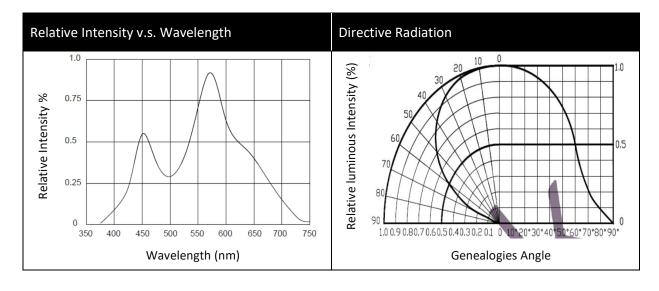
	1	1	2		3		4	
	Х	Υ	Х	Υ	Х	Υ	Х	Υ
3A-1	0.3463	0.3688	0.3376	0.3616	0.3371	0.3492	0.3452	0.3558
3A-2	0.3452	0.3558	0.3371	0.3492	0.3366	0.3369	0.3341	0.3428
3B-1	0.3452	0.3558	0.3463	0.3688	0.3550	0.3760	0.3533	0.3624
3B-2	0.3441	0.3428	0.3452	0.3558	0.3533	0.3624	0.3515	0.3487



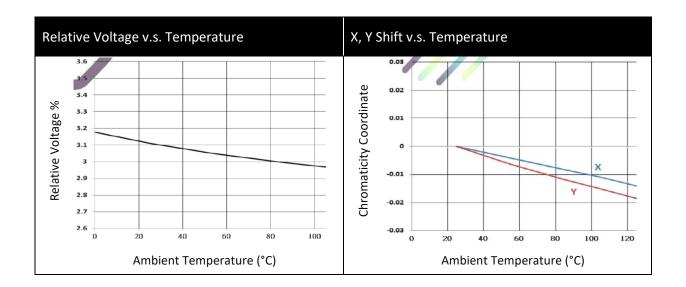
ELECTRO-OPTICAL CHARACTERISTICS:









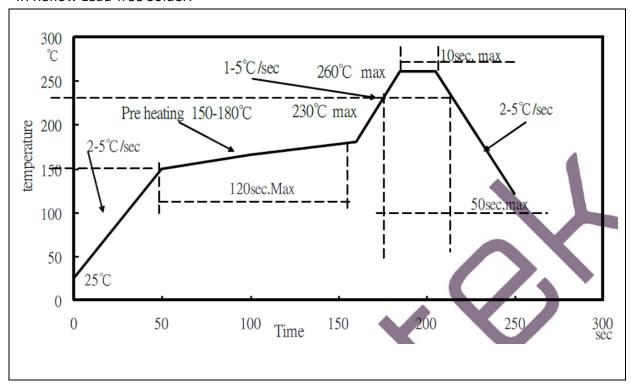


www.brightekeurope.com



RECOMMENDED SOLDERING PROFILE:

IR Reflow Lead-free Solder:



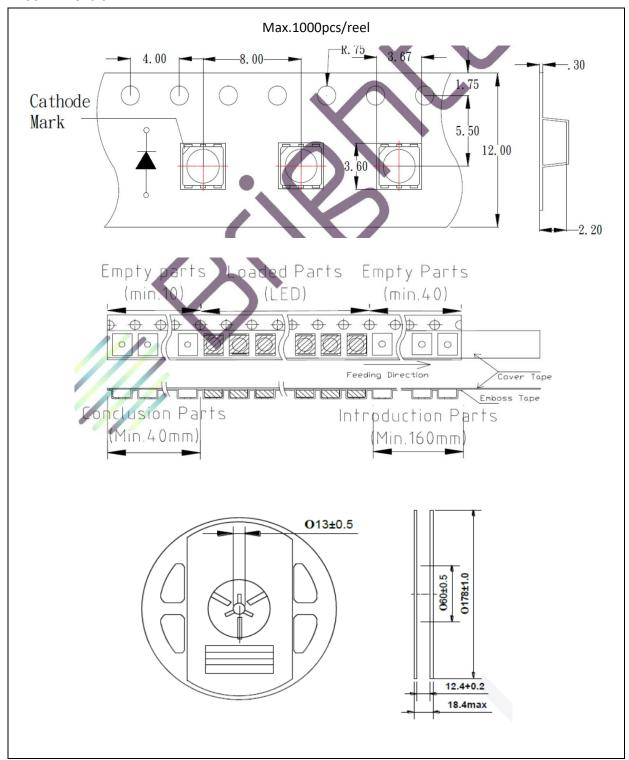
Note:

- 1. Maximum reflow soldering: 3 times.
- 2. Recommended reflow temperature 240°C. The maximum soldering temperature should be limited to 260°C.
- 3. Before, during, and after soldering, should not apply stress on the components and PCB board.



PACKING SPECIFICATION:

Reel Dimension:





PRECAUTIONS OF USE:

Storage:

It is recommended to store the products in the following conditions:

- Humidity: 60% R.H. Max.
- Temperature: 5°C~30°C (41°F ~86°F).

Shelf life in sealed bag: 12 months at 5°C~30°C and <60% R.H.

Once the package is opened, the products should be used within a week. Otherwise, they should be kept in a damp-proof box with descanting agent <10% R.H. and apply baking before use.

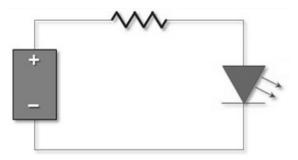
Baking:

It is recommended to bake the LED before soldering if the pack has been unsealed for longer than 24hrs. The suggested baking conditions are as followings:

• 60±3°C x 6hrs and <5%RH, for reel package.

It's normal to see slight color fading of carrier (light yellow) after baking in process.

Testing Circuit:



Must apply resistor(s) for protection (over current proof).

Cleaning:

Use alcohol-based cleaning solvents such as isopropyl alcohol to clean the LED carrier / package. Avoid putting any stress force directly on to the LED lens.

ESD (Electrostatic Discharge):

Static Electricity or power surge will damage the LED. Use of a conductive wrist band or anti-electrosatic glove is recommended when handing the LED all time. All devices, equipment, machinery, work tables, and storage racks must be properly grounded.

In the events of manual working in process, make sure the devices are well protected from ESD at any time.



REVISION RECORD:

Version	Date	Summary of Revision
A1.0	28/05/2019	Datasheet set-up.
A1.1	04/06/2022	New datasheet format.