



PRODUCT DATASHEET



- ▶ 3030 0.52t
- Natural White (4000K)





N0W47S14

APPLICATIONS:

- **General Lighting** •
- **Portable Lighting**
- **Commercial Lighting** •
- Indoor Lighting •
- Backlight for LCD •

3030 EMC Series



FEATURES:

- Package: Top View EMC White Package
- Forward Current: 120mA
- Forward Voltage (typ.): 5.9V
- Luminous Flux (typ.): 96lm@120mA •
- Colour: Natural White .
- Colour Temperature (CCT): 4000K .
- Viewing angle: 120° •
 - Materials:

.

- Die: InGaN _
- _ Resin: Silicon (Yellow Diffused)
- _ Package: EMC
- Operating Temperature: -40~+105°C
- Storage Temperature: -40~+85°C
- Electrostatics Discharge: 1000V
 - **Grouping parameters:**
 - Forward Voltage _
 - Luminous Flux _
 - **CIE Chromaticity** _
- Soldering methods: Reflow Soldering
- MSL Level: MSL3 according to J-STD020
- Packing: 8mm tape with Max.5000/reel, ø165mm (6.5")





CHARACTERISTICS:

Absolute Maximum Characteristics (Ta=25°C, RH=60%)

Parameter	Symbol	Ratings	Unit
DC Forward Current	lf	200	mA
Pulse Forward Current (Duty 1/10, width≤100µS)	Ipf	300	mA
Power Dissipation	PD	1280	mW
Reverse Voltage	V _R	5	V
Reverse Current @10V	IR	10	μΑ
Junction Temperature	Tj	120	°C
Electrostatic Discharge	ESD	1000	V
Thermal Resistance (Junction to Solder Point)	Rтнлs	13	°C/W
Operating Temperature	T _{OPR}	-40~+105	°C
Storage Temperature	Тѕтб	-40~+85	°C
Soldering Temperature	T _{SOL}	230/260 for 10S	°C
Colour Rendering Index	CRI	92	

Electrical & Optical Characteristics (Ta=25°C, RH=60%)

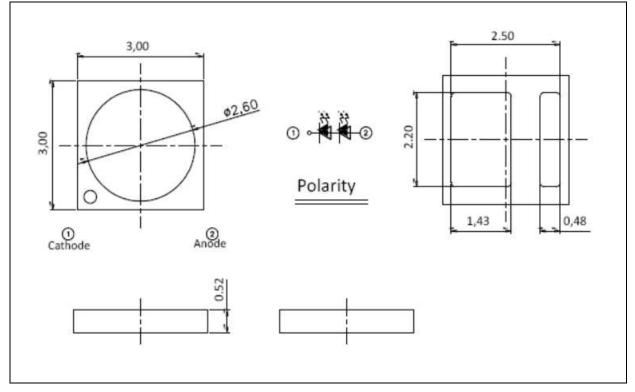
Parameter	Symbol	Values			Unit	Test	
Parameter	Symbol	Min.	Тур.	Max.	Onit	Condition	
Forward Voltage	V _F	5.6	5.9	6.4	V	I _F =120mA	
Luminous Flux	Φv	90	96	110	lm	I⊧=120mA	
Chromaticity	х		0.3875			L = 120m A	
Coordinates	Y		0.3868			I⊧=120mA	
Colour Temperature	ССТ	3710	3985	4260	К	I⊧=120mA	
Viewing Angle	20 _{1/2}		120		deg	I⊧=120mA	

1. Luminous flux (Φ_V) ±10%, Forward Voltage (V_F) ±0.1V, CRI ±2



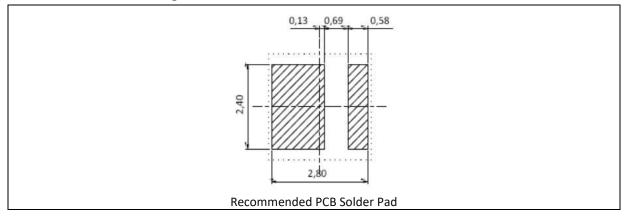
OUTLINE DIMENSION:

Package Dimension:



- 1. All dimensions are in millimetre (mm).
- 2. Tolerance ±0.2mm, unless otherwise noted.

Recommended Soldering Pad Dimension:



1. Dimensions are in millimetre (mm).

3

2. Tolerance ± 0.1 mm with angle tolerance $\pm 0.5^{\circ}$.



BINNING GROUPS:

Code	Min.	Max.	Unit	
Z3	5.6	5.8		
A4	5.8	6.0	V	
B4	6.0	6.2	V	
C4	6.2	6.4		

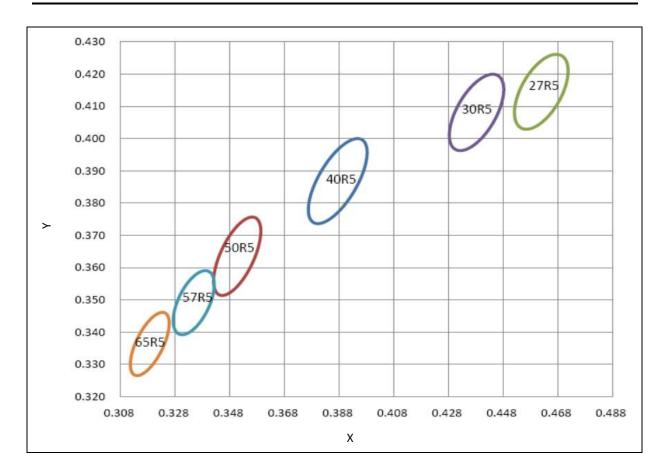
Forward Voltage Classifications (I_F = 120mA):

Luminous Flux Classifications (I_F = 120mA):

Code	Min.	Max.	Unit	
5C	90	95	lm	
5D	95	100		
5E	100	105		
5F	105	110		



CIE CHROMATICITY DIAGRAM:

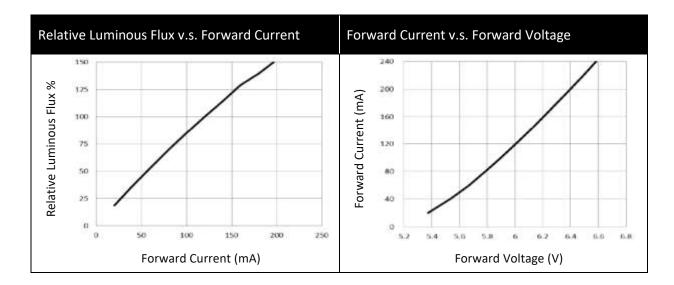


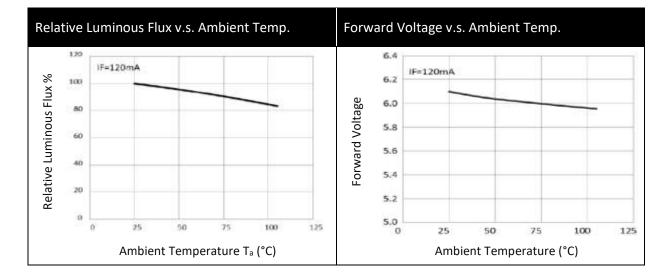
Chromaticity Coordinates Classifications (I_F = 120mA):

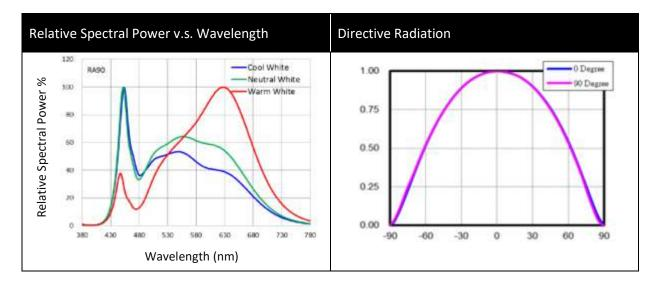
\sim	Cada	Centre		Radius		Angle
(a/)	Code	Х	Y	а	b	Φ
B C D D	40R5	0.3875	0.3868	0.015650	0.006700	53.43



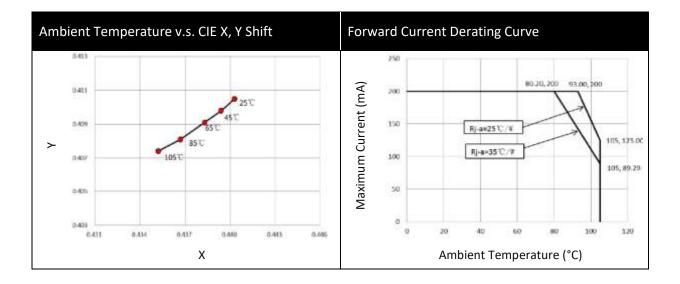
ELECTRO-OPTICAL CHARACTERISTICS:





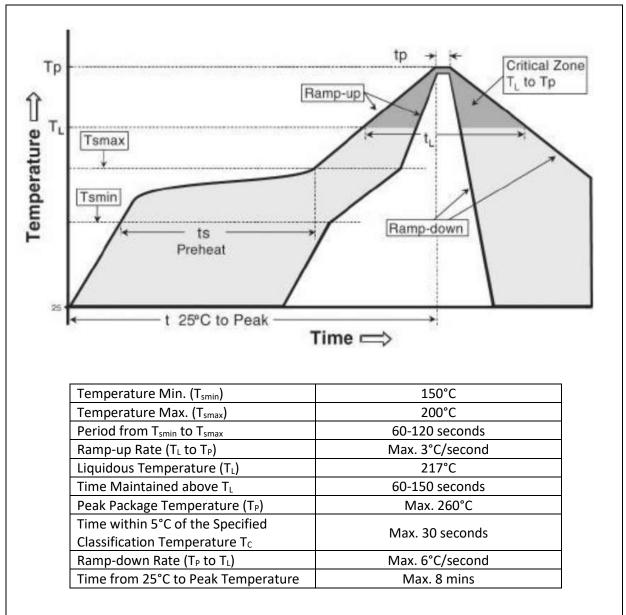








RECOMMENDED SOLDERING PROFILE:



Reflow Lead-free Solder:

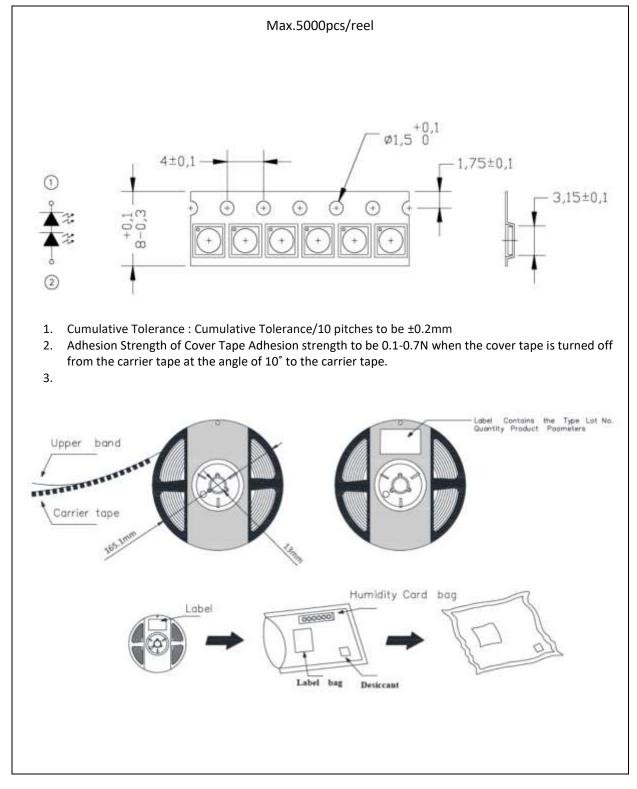
Note:

- 1. Maximum reflow soldering: 2 times.
- 2. Before, during, and after soldering, should not apply stress on the components and PCB board.
- 3. Recommended soldering temperature: 240°C. The maximum soldering temperature should be limited to 260°C for max. 10seconds.



PACKING SPECIFICATION:

Reel Dimension:



PRECAUTIONS OF USE:



Storage:

It is recommended to store the products in the following conditions:

- Humidity: 60% R.H. Max.
- Temperature: 5°C~30°C (41°F ~86°F).

Shelf life in sealed bag: 12 months at 5°C~30°C and <60% R.H.

Once the package is opened, the products should be used within a week. Otherwise, they should be kept in a damp-proof box with descanting agent and apply baking at 60°C±5°C for 15hrs before use.

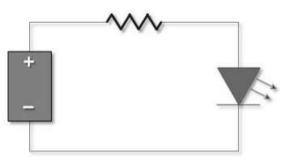
Baking:

It is recommended to bake the LED before soldering if the pack has been unsealed for longer than 24hrs. The suggested baking conditions are as followings:

• 60±3°C x 24hrs and <5%RH, taped / reel package.

It's normal to see slight color fading of carrier (light yellow) after baking in process.

Testing Circuit:



Must apply resistor(s) for protection (over current proof).

Cleaning:

Use alcohol-based cleaning solvents such as isopropyl alcohol to clean the LED carrier / package. Avoid putting any stress force directly on to the LED lens.

ESD (Electrostatic Discharge):

Static Electricity or power surge will damage the LED. Use of a conductive wrist band or anti-electrosatic glove is recommended when handing the LED all time. All devices, equipment, machinery, work tables, and storage racks must be properly grounded.

In the events of manual working in process, make sure the devices are well protected from ESD at any time.



REVISION RECORD:

Version	Date	Summary of Revision
A1.0	22/11/2018	Datasheet set-up.