



PRODUCT DATASHEET



- ► EMC 2-PIN SMD
- ▶ 1616 Cube 0.9t
- Cool White (5000K)





NOW30S41

APPLICATIONS:

- General Lighting
- Portable Lighting
- Commercial Lighting
- Indoor Lighting
- Backlight for LCD

1616 EMC Series



FEATURES:

- Package: Top View EMC Package
- Forward Current: 150mA
- Forward Voltage (typ.): 6.2V
- Luminous Flux (typ.): 130lm@150mA
- Colour: Cool White
- Colour Temperature (CCT): 5000K
- Viewing angle: 170°
 - Materials:

.

- Die: InGaN
- Resin: Silicon (Yellow Diffused)Package: EMC
- Operating Temperature: -40~+85°C
- Storage Temperature: -40~+85°C
- Electrostatics Discharge: 2000V
 - Grouping parameters:
 - Forward Voltage
 - Luminous Flux
 - CIE Chromaticity
- Soldering methods: Reflow Soldering
- MSL Level: MSL3 according to J-STD020
- Packing: 8mm tape with Max.5000/reel, ø178mm (7.5")





CHARACTERISTICS:

Absolute Maximum Characteristics (Ta=25°C, RH=60%)

Parameter	Symbol	Ratings	Unit
DC Forward Current	lf	200	mA
Pulse Forward Current (Duty 1/10, width≤100µS)	Ipf	300	mA
Power Dissipation	PD	1240	mW
Reverse Voltage	V _R	5	V
Reverse Current @10V	IR	10	μΑ
Junction Temperature	Tj	115	°C
Electrostatic Discharge	ESD	2000	V
Thermal Resistance (Junction to Solder Point)	R _{тн} лs	12	°C/W
Operating Temperature	T _{OPR}	-40~+85	°C
Storage Temperature	Тѕтб	-40~+85	°C
Soldering Temperature	T _{SOL}	230 or 260 for 10S	°C
Colour Rendering Index	CRI	80	

Electrical & Optical Characteristics (Ta=25°C, RH=60%)

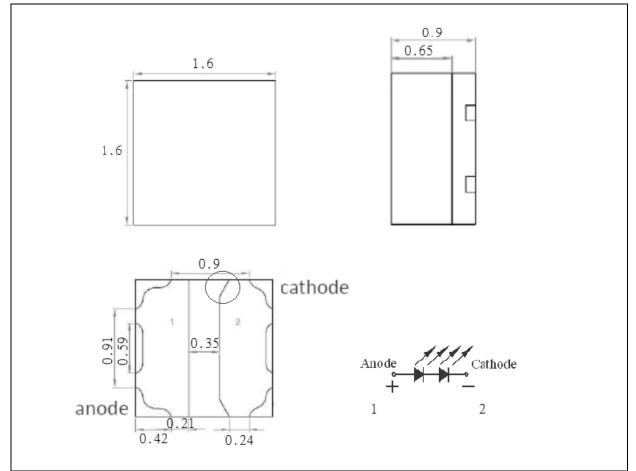
Parameter	Symbol	Values			Unit	Test	
Parameter	Symbol	Min.	Тур.	Max.	Onit	Condition	
Forward Voltage	V _F	5.9	6.2	6.9	V	I _F =150mA	
Luminous Flux	Φv	114	130	139	lm	l⊧=150mA	
Chromaticity Coordinates	х		0.3530			I⊧=150mA	
	Y		0.3665				
Colour Temperature	ССТ	4745	5028	5311	К	I⊧=150mA	
Viewing Angle	20 _{1/2}		170		deg	l⊧=150mA	

1. Luminous flux (Φ_V) ±10%, Forward Voltage (V_F) ±0.1V



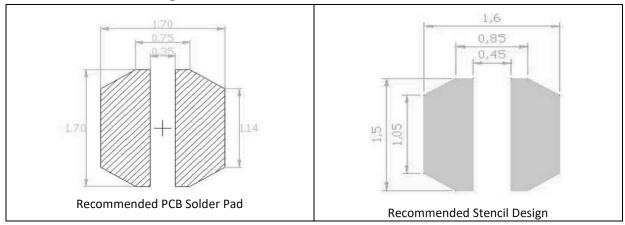
OUTLINE DIMENSION:

Package Dimension:



- 1. All dimensions are in millimetre (mm).
- 2. Tolerance ±0.2mm, unless otherwise noted.

Recommended Soldering Pad Dimension:



- 1. Dimensions are in millimetre (mm).
- 2. Tolerance ± 0.1 mm with angle tolerance $\pm 0.5^{\circ}$.



BINNING GROUPS:

Code	Min.	Max.	Unit
В	5.9	6.1	
С	6.1	6.3	
D	6.3	6.5	V
E	6.5	6.7	
F	6.7	6.9	

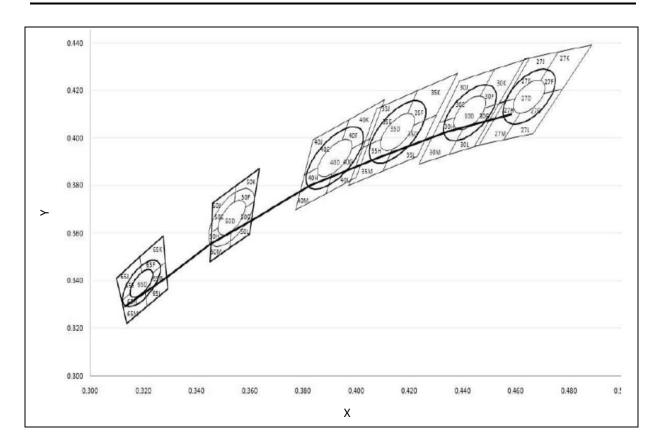
Forward Voltage Classifications (I_F = 150mA):

Luminous Flux Classifications (I_F = 150mA):

Code	Min.	Max.	Unit
2D	114	122	
2E	122	130	lm
2F	130	139	



CIE CHROMATICITY DIAGRAM:

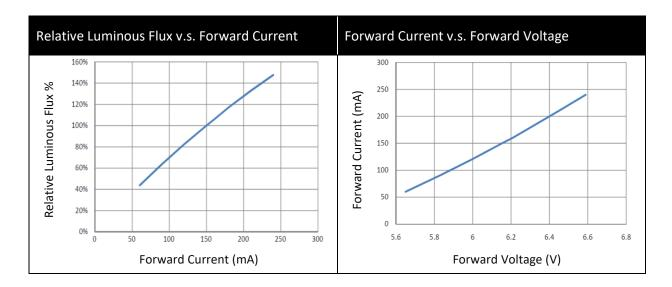


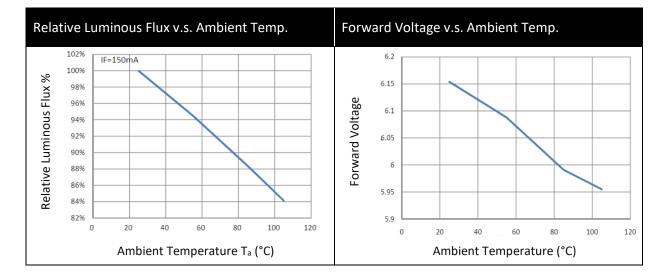
Chromaticity Coordinates Classifications (I_F = 150mA):

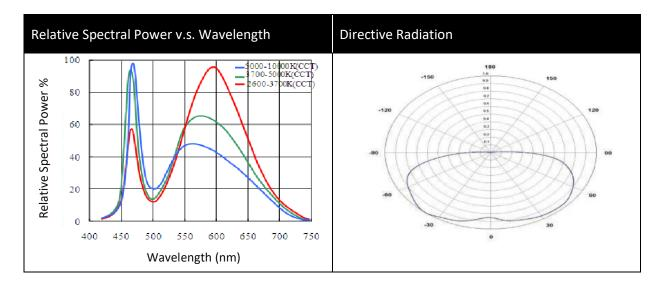
a	Cada	Centre		Radius		Angle
	Code	Х	Y	а	b	Φ
b o	50DEFHG	0.3530	0.3665	0.00457	0.00197	59.37



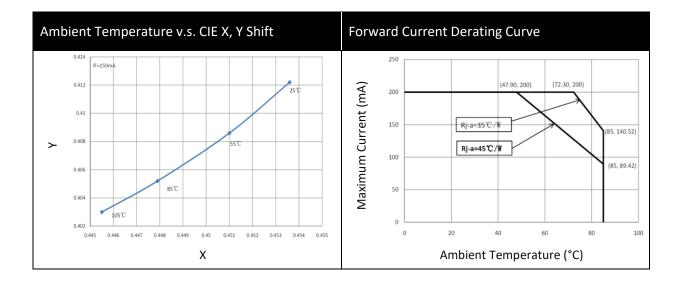
ELECTRO-OPTICAL CHARACTERISTICS:





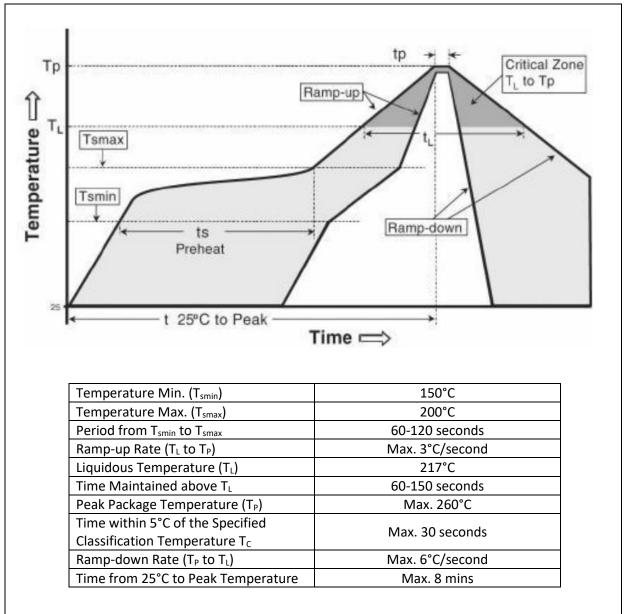








RECOMMENDED SOLDERING PROFILE:



Reflow Lead-free Solder:

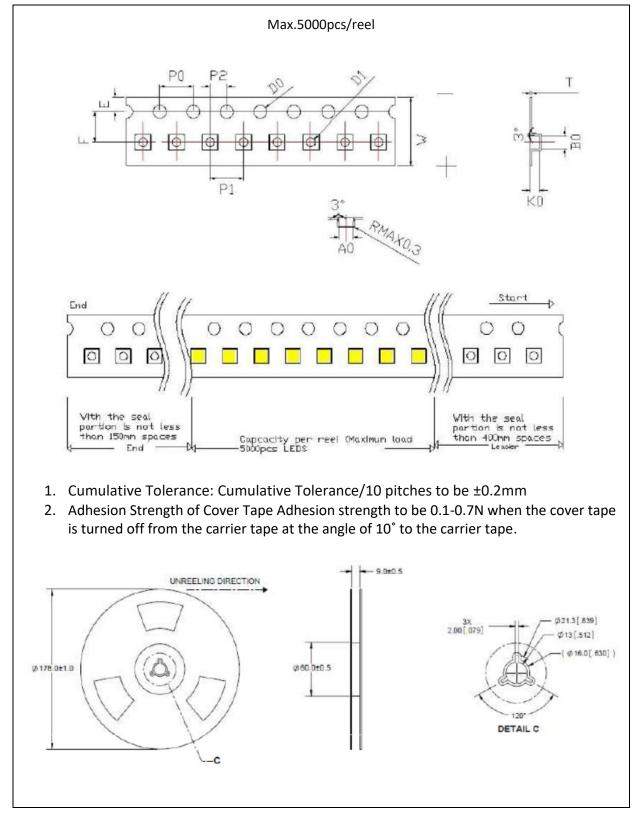
Note:

- 1. Maximum reflow soldering: 2 times.
- 2. Before, during, and after soldering, should not apply stress on the components and PCB board.
- 3. Recommended soldering temperature: 230°C. The maximum soldering temperature should be limited to 260°C for max. 10seconds.



PACKING SPECIFICATION:

Reel Dimension:



PRECAUTIONS OF USE:



Storage:

It is recommended to store the products in the following conditions:

- Humidity: 60% R.H. Max.
- Temperature: 5°C~30°C (41°F ~86°F).

Shelf life in sealed bag: 12 months at 5°C~30°C and <60% R.H.

Once the package is opened, the products should be used within a week. Otherwise, they should be kept in a damp-proof box with descanting agent and apply baking at 60°C±5°C for 15hrs before use.

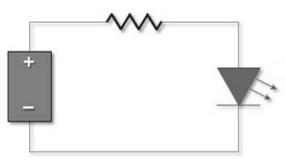
Baking:

It is recommended to bake the LED before soldering if the pack has been unsealed for longer than 24hrs. The suggested baking conditions are as followings:

• 60±3°C x 15hrs and <5%RH, taped / reel package.

It's normal to see slight color fading of carrier (light yellow) after baking in process.

Testing Circuit:



Must apply resistor(s) for protection (over current proof).

Cleaning:

Use alcohol-based cleaning solvents such as isopropyl alcohol to clean the LED carrier / package. Avoid putting any stress force directly on to the LED lens.

ESD (Electrostatic Discharge):

Static Electricity or power surge will damage the LED. Use of a conductive wrist band or anti-electrosatic glove is recommended when handing the LED all time. All devices, equipment, machinery, work tables, and storage racks must be properly grounded.

In the events of manual working in process, make sure the devices are well protected from ESD at any time.



REVISION RECORD:

Version	Date	Summary of Revision
A1.0	04/01/2017	Datasheet set-up.
A1.1	05/04/2018	Revise binning range.