









PRODUCT DATASHEET



- ► CHIP LED
- ▶ 0603 (1608) 0.4t
- ➤ Sky White (9000K)

N0W29S24-10MA



0603 (1608) 0.4t





FEATURES:

- Package: CHIP / PCB Top View SMD Package
- Forward Current: 10mA Forward Voltage (typ.): 3.0V
- Luminous Intensity (typ.): 360mcd@10mA
- Colour: Sky White
- Colour Temperature (CCT): 9000K
- Viewing angle: 140°
- **Materials:**
 - Die: InGaN
 - Resin: Silicon (Yellow Diffused)
 - L/T Finish: Au plated
- Operating Temperature: -40~+85°C
- Storage Temperature: -40~+100°C
- **Grouping parameters:**
 - Forward Voltage
 - **Luminous Intensity**
 - **CIE Chromaticity**
- Soldering methods: Reflow Soldering
- Preconditioning: MSL2a according to JEDEC
- Packing: 8mm tape with max. 4000/reel, ø180mm (7")

APPLICATIONS:

0603 (1608) 0.4t

- Signal Light
- **Back Light**
- Indication Light
- **Indoor Decoration**
- 3C Electronics



CHARACTERISTICS:

Absolute Maximum Characteristics (Ta=25°C)

Parameter	Symbol	Ratings	Unit
DC Forward Current	l _F	30	mA
Pulse Forward Current (Duty 1/10, width 0.1ms)	IPF	100	mA
Reverse Voltage	V _R	5	V
Reverse Current @5V	I _R	10	μΑ
Power Dissipation	P _D	100	mW
Junction Temperature	Tj	110	°C
Operating Temperature	T _{OPR}	-40~+85	°C
Storage Temperature	T _{STG}	-40~+100	°C
Electrostatics Discharge (HBM)	ESD	1000	V
Soldering Temperature	T _{SOL}	260	°C

Electrical & Optical Characteristics (Ta=25°C)

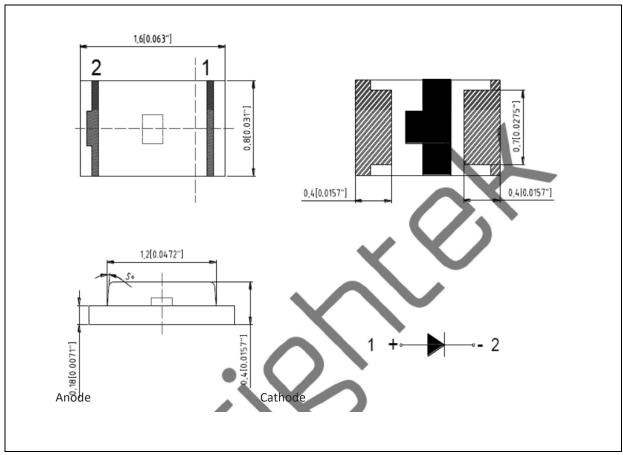
Parameter	Symbol	Values			Unit	Test	
Parameter	Зуппоп	Min.	Тур.	Max.	Offic	Condition	
Forward Voltage	VF	2.5		3.4	V	I _F =10mA	
Luminous Intensity	Ф۷	250	360		mcd	I _F =10mA	
Chromaticity Coordinates	Х		0.288			I _F =10mA	
	Υ		0.284				
Colour Temperature	ССТ		9000		К	I _F =10mA	
Viewing Angle	2θ _{1/2}		140		deg	I _F =10mA	

^{1.} Luminous Intensity (Φ_V) $\pm 10\%$, Forward Voltage (V_F) $\pm 0.1V$, Viewing angle($2\theta_{1/2}$) $\pm 5\%$, Coordinate (X, Y) ± 0.006



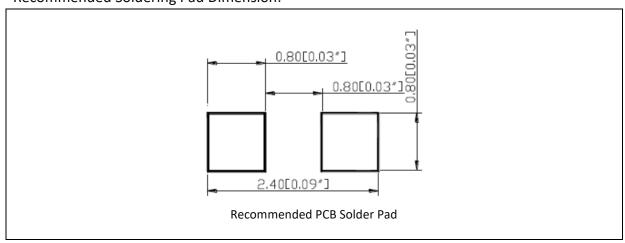
OUTLINE DIMENSION:

Package Dimension:



- 1. All dimensions are in millimetre (mm).
- 2. Tolerance ±0.13mm, unless otherwise noted.

Recommended Soldering Pad Dimension:



- 1. Dimensions are in millimetre (mm).
- 2. Tolerance ±0.1mm with angle tolerance ±0.5°.



BINNING GROUPS:

Forward Voltage Classifications (I_F = 10mA):

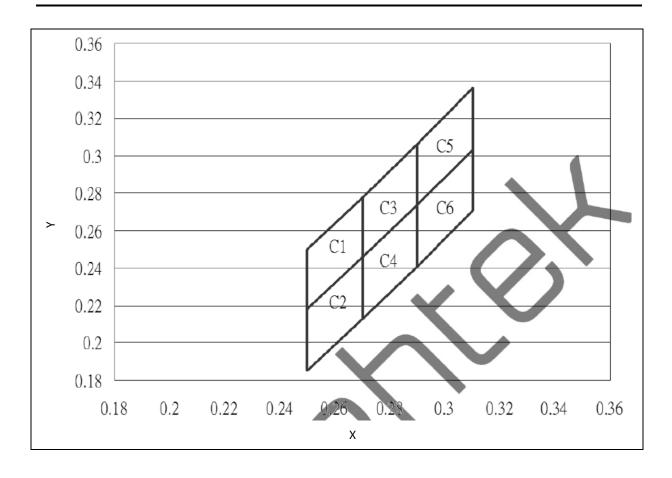
Code	Min.	Max.	Unit
E	2.5	2.8	
F	2.8	3.1	V
G	3.1	3.4	

Luminous Intensity Classifications (I_F = 10mA):

Code	Min.	Max.	Unit	
N	250	320		
0	320	400		
Р	400	500	mcd	
Q	500	630		



CIE CHROMATICITY DIAGRAM:



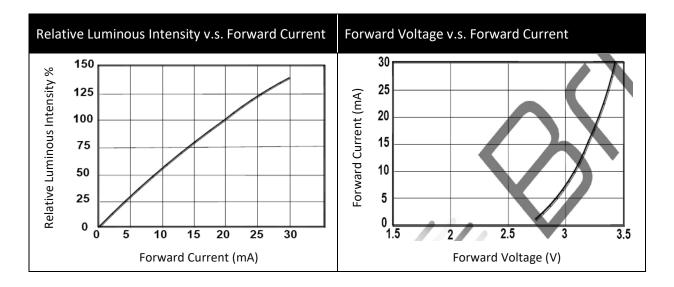
Chromaticity Coordinates Classifications (I_F = 10mA):

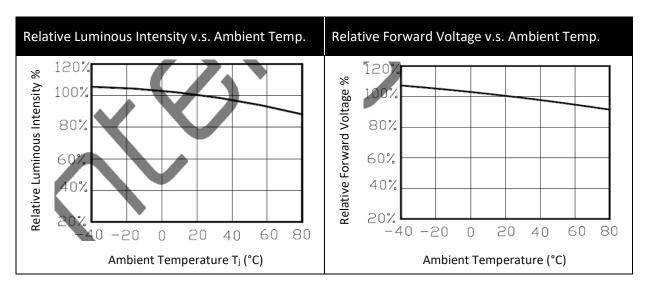
	1	1	2		3		4	
	Х	Υ	Х	Υ	Х	Υ	Х	Υ
C1	0.270	0.278	0.250	0.250	0.250	0.218	0.270	0.246
C2	0.270	0.246	0.250	0.218	0.250	0.185	0.270	0.213
С3	0.290	0.306	0.270	0.278	0.270	0.246	0.290	0.274
C4	0.290	0.274	0.270	0.246	0.270	0.213	0.290	0.241
C5	0.310	0.336	0.290	0.306	0.290	0.274	0.310	0.303
C6	0.310	0.303	0.290	0.274	0.290	0.241	0.310	0.271

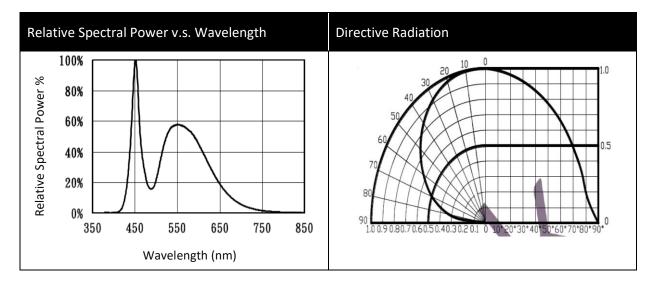
www.brightekeurope.com



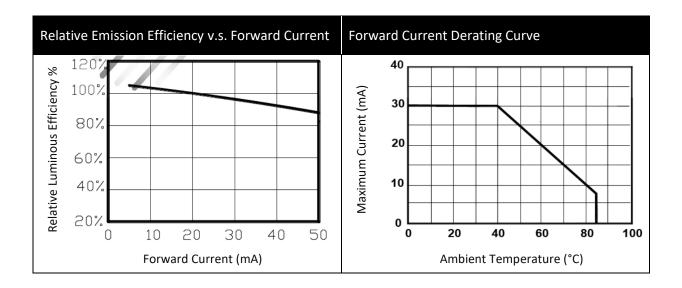
ELECTRO-OPTICAL CHARACTERISTICS:







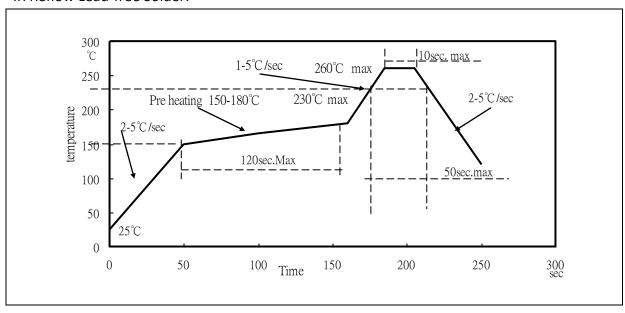






RECOMMENDED SOLDERING PROFILE:

IR Reflow Lead-free Solder:



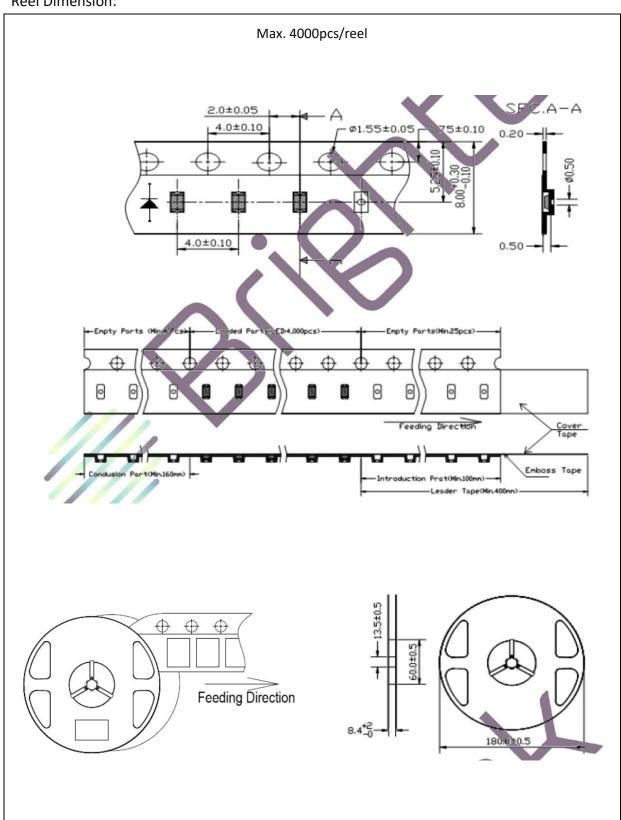
Note:

- 1. Maximum reflow soldering: 3 times.
- 2. Recommended reflow temperature: 240°C. Maximum soldering temperature should be limited to 260°C.
- 3. Before, during, and after soldering, should not apply stress on the components and PCB board.



PACKING SPECIFICATION:

Reel Dimension:





PRECAUTIONS OF USE:

Storage:

It is recommended to store the products in the following conditions:

- Humidity: 60% R.H. Max.
- Temperature: 5°C~30°C (41°F ~86°F).

Shelf life in sealed bag: 12 month at 5°C~30°C and <60% R.H.

Once the package is opened, the products should be used within a week. Otherwise, they should be kept in a damp-proof box with descanting agent and apply baking at 60°C±5°C for 15hrs before use.

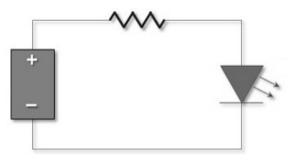
Baking:

It is recommended to bake the LED before soldering if the pack has been unsealed for longer than 24hrs. The suggested baking conditions are as followings:

• 60±3°C x 24hrs and <5%RH, taped / reel package.

It's normal to see slight color fading of carrier (light yellow) after baking in process.

Testing Circuit:



Must apply resistor(s) for protection (over current proof).

Cleaning:

Use alcohol-based cleaning solvents such as isopropyl alcohol to clean the LED carrier / package. Avoid putting any stress force directly on to the LED lens.

ESD (Electrostatic Discharge):

Static Electricity or power surge will damage the LED. Use of a conductive wrist band or anti-electrosatic glove is recommended when handing the LED all time. All devices, equipment, machinery, work tables, and storage racks must be properly grounded.

In the events of manual working in process, make sure the devices are well protected from ESD at any time.



REVISION RECORD:

Version	Date	Summary of Revision
A1.0	23/07/2017	Datasheet set-up.
A1.1	17/07/2018	Add suffix -10MA.