



PRODUCT DATASHEET



- PLCC6 SMD
- 5050 1.6t Series
- Cool White (6300K)





N0W28S54Z

APPLICATIONS:

- General Lighting
- Portable Lighting
- Commercial Lighting
- Indoor Lighting
- Backlight for LCD

5050 1.6t Series



FEATURES:

- Package: PLCC2 White SMD Package
- Forward Current: 20mA*3
- Forward Voltage (typ.): 3.2V
- Luminous Flux (typ.): 21.7lm/6900mcd@60mA
- Colour: Cool White
- Colour Temperature (CCT): 6300K
- Viewing angle: 120°
 - Materials:
 - Die: InGaN
 - Resin: Silicon (Yellow Diffused)
 - L/T Finish: Ag plated
- Operating Temperature: -40~+80°C
- Storage Temperature: -40~+100°C
- Grouping parameters:
 - Forward Voltage
 - Luminous Intensity
 - CIE Chromaticity
- Soldering methods: Reflow Soldering
- MSL Level: MSL3 according to JEDEC
- Packing: 12mm tape with 1000/reel, ø180mm (7")





CHARACTERISTICS:

Absolute Maximum Characteristics (Ta=25°C)

Parameter	Symbol	Ratings	Unit
DC Forward Current	I _F	30*3	mA
Pulse Forward Current (duty 1/10, pulse 0.1mS)	I _{PF}	100*3	mA
Reverse Voltage	V _R	5	V
Reverse Current @5V	I _R	10	μΑ
Junction Temperature	Tj	110	°C
Operating Temperature	T _{OPR}	-40~+80	°C
Storage Temperature	T _{STG}	-40~+100	°C
Colour Rendering Index	CRI	80 (typ)	

Electrical & Optical Characteristics (Ta=25°C)

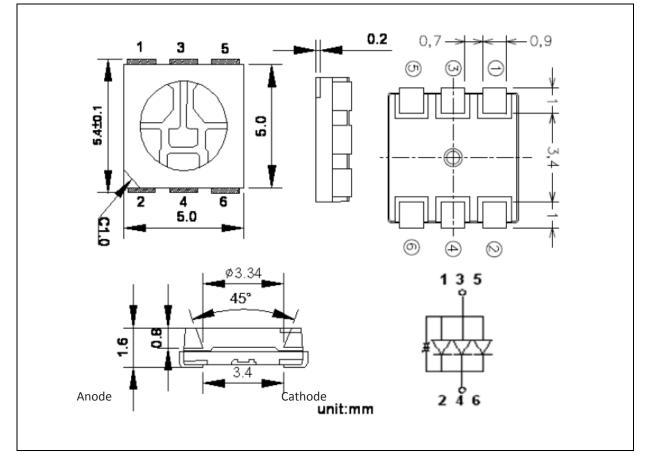
Parameter	Symbol	Values			Unit	Test	
Parameter	Symbol	Min.	Тур.	Max.	Unit	Condition	
Forward Voltage	V _F	2.8	3.2	3.8	V	I _F =20mA*3	
Luminous Intensity	Iv	6000	6900	10100	mcd	I _F =20mA*3	
Luminous Flux	Φν		21.7		lm	I _F =20mA*3	
Chromaticity	х		0.3180			L = 20m A * 2	
Coordinates	Y		0.3270			I _F =20mA*3	
Colour Temperature	ССТ	6000	6300	6650	к	I _F =20mA*3	
Viewing Angle	20 _{1/2}		120		deg	I _F =20mA*3	

1. Luminous flux (Φ_V) ±10%, Forward Voltage (V_F) ±0.1V



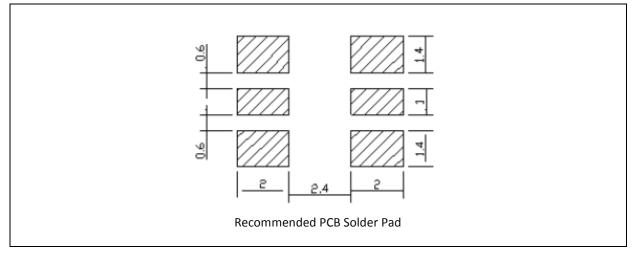
OUTLINE DIMENSION:

Package Dimension:



- 1. All dimensions are in millimetre (mm).
- 2. Tolerance ±0.13mm, unless otherwise noted.

Recommended Soldering Pad Dimension:



- 1. Dimensions are in millimetre (mm).
- 2. Tolerance ± 0.1 mm with angle tolerance $\pm 0.5^{\circ}$.



BINNING GROUPS:

Code	Min.	Max.	Unit
В	2.8	2.9	
С	2.9	3.0	
D	3.0	3.1	
E	3.1	3.2	
F	3.2	3.3	V
G	3.3	3.4	v
Н	3.4	3.5	
I	3.5	3.6	
J	3.6	3.7	
К	3.7	3.8	

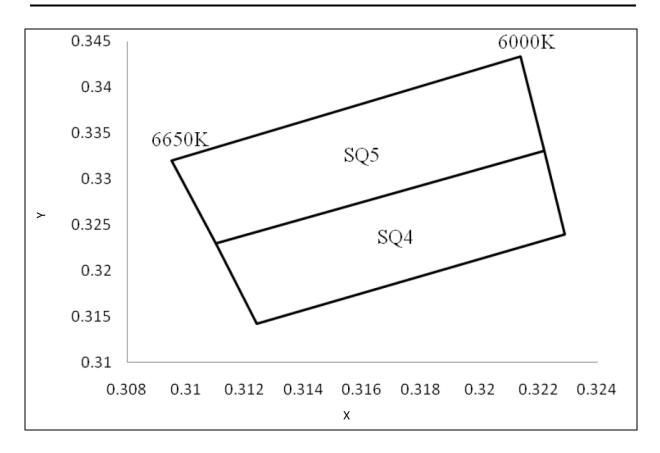
Forward Voltage Classifications ($I_F = 20mA^*3$):

Luminous Intensity Classifications ($I_F = 20mA^*3$):

Code	Min.	Max.	Unit
22	6000	7800	med
23	7800	10100	mcd



CIE CHROMATICITY DIAGRAM:

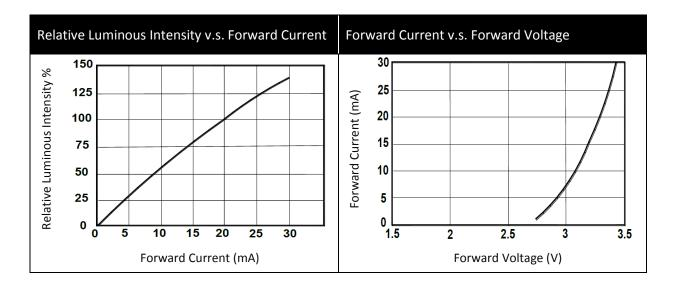


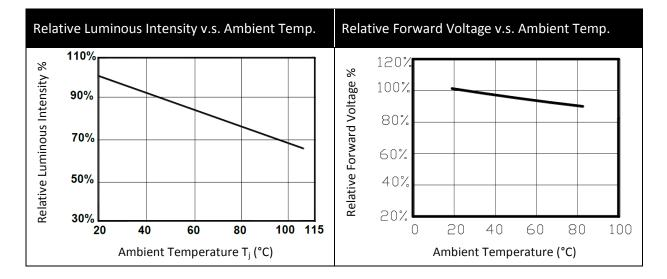
Chromaticity Coordinates Classifications (I_F = 20mA*3):

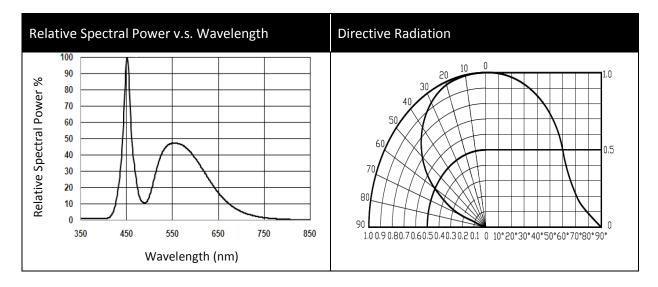
	Í	1	2		3		4	
	Х	Y	Х	Y	Х	Y	Х	Y
SQ4	0.3110	0.3230	0.3124	0.3142	0.3229	0.3240	0.3222	0.3331
SQ5	0.3095	0.3320	0.3110	0.3230	0.3222	0.3331	0.3214	0.3434



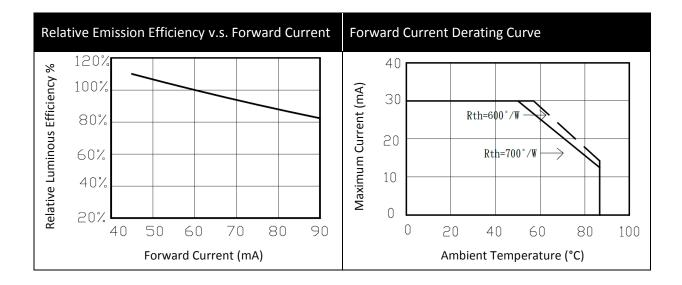
ELECTRO-OPTICAL CHARACTERISTICS:







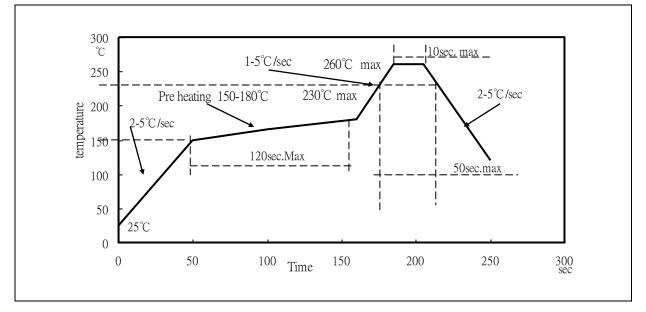






RECOMMENDED SOLDERING PROFILE:

IR Reflow Lead-free Solder:



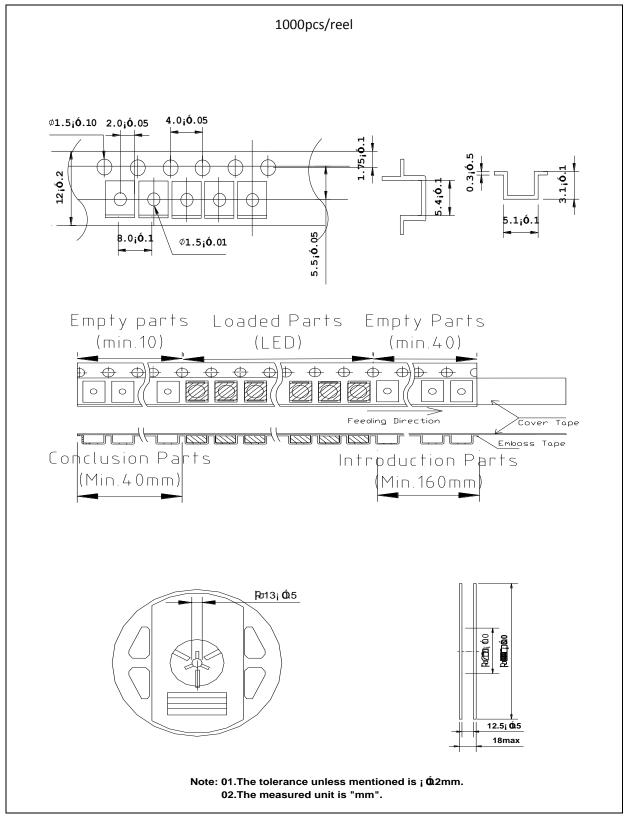
Note:

- 1. Maximum reflow soldering: 3 times.
- 2. Recommended reflow temperature: 240°C. Maximum soldering temperature should be limited to 260°C.
- 3. Before, during, and after soldering, should not apply stress on the components and PCB board.



PACKING SPECIFICATION:

Reel Dimension:



PRECAUTIONS OF USE:



Storage:

It is recommended to store the products in the following conditions:

- Humidity: 60% R.H. Max.
- Temperature: 5°C~30°C (41°F ~86°F).

Shelf life in sealed bag: 12 month at 5°C~30°C and <60% R.H.

Once the package is opened, the products should be used within a week. Otherwise, they should be kept in a damp-proof box with descanting agent and apply baking at 60°C±5°C for 15hrs before use.

Baking:

It is recommended to bake the LED before soldering if the pack has been unsealed for longer than 24hrs. The suggested baking conditions are as followings:

- 70±3°C x 24hrs and <5%RH, taped / reel package.
- 100±3°C x 2hrs, bulk (loose) package.
- 130±3°C x 30min, bulk (loose) package.

It's normal to see slight color fading of carrier (light yellow) after baking in process.

Testing Circuit:



Must apply resistor(s) for protection (over current proof).

Cleaning:

Use alcohol-based cleaning solvents such as isopropyl alcohol to clean the LED carrier / package. Avoid putting any stress force directly on to the LED lens.

ESD (Electrostatic Discharge):

Static Electricity or power surge will damage the LED. Use of a conductive wrist band or anti-electrosatic glove is recommended when handing the LED all time. All devices, equipment, machinery, work tables, and storage racks must be properly grounded.

In the events of manual working in process, make sure the devices are well protected from ESD at any time.



REVISION RECORD:

Version	Date	Summary of Revision
A1.0	07/03/2016	Datasheet set-up.