










PRODUCT DATASHEET



- ► EMC 2-PIN SMD
- ▶ 3020 0.52t
- ► Cool White (6500K)

N0W26S06





3020 EMC Series





APPLICATIONS:

- **General Lighting**
- Portable Lighting
- **Commercial Lighting**
- **Indoor Lighting**
- Backlight for LCD

FEATURES:

- Package: Top View EMC White Package
- Forward Current: 100mA Forward Voltage (typ.): 9.6V
- Luminous Flux (typ.): 113lm@100mA
- Colour: Cool White
- Colour Temperature (CCT): 6500K
- Viewing angle: 110°
- **Materials:**
 - Die: InGaN
 - Resin: Silicon (Yellow Diffused)
 - Package: EMC
- Operating Temperature: -40~+85°C
- **Storage Temperature:** -40~+85°C
- **Electrostatics Discharge: 1000V**
- **Grouping parameters:**
 - Forward Voltage
 - Luminous Flux
 - **CIE Chromaticity**
- Soldering methods: Reflow Soldering
- MSL Level: MSL3 according to J-STD020
- Packing: 8mm tape with Max. 5000/reel, ø165mm (6.5")



CHARACTERISTICS:

Absolute Maximum Characteristics (Ta=25°C, RH=60%)

Parameter	Symbol	Ratings	Unit
DC Forward Current	I _F	120	mA
Pulse Forward Current (Duty 1/10, width≤100μS)	Ipf	160	mA
Power Dissipation	P _D	1260	mW
Reverse Voltage	VR	5	V
Reverse Current @10V	I _R	10	μΑ
Junction Temperature	Tj	115	°C
Electrostatic Discharge	ESD	1000	V
Thermal Resistance (Junction to Solder Point)	R _{тн} з	19	°C/W
Operating Temperature	T _{OPR}	-40~+85	°C
Storage Temperature	T _{STG}	-40~+85	°C
Soldering Temperature	T _{SOL}	230/260 for 10S	°C
Colour Rendering Index	CRI	80	

Electrical & Optical Characteristics (Ta=25°C, RH=60%)

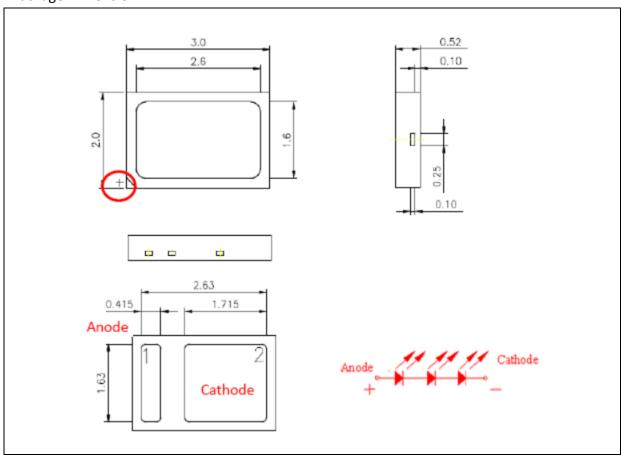
Darameter	Symbol	Values			Unit	Test	
Parameter	Symbol	Min.	Тур.	Max.	Unit	Condition	
Forward Voltage	V_{F}	8.0	9.6	10.5	V	I _F =100mA	
Luminous Flux	Ф۷	100	113	122	lm	I _F =100mA	
Chromaticity Coordinates	Х		0.3130			I _F =100mA	
	Υ		0.3290				
Colour Temperature	ССТ	6020	6530	7040	К	I _F =100mA	
Viewing Angle	2θ _{1/2}		110		deg	I _F =100mA	

^{1.} Luminous flux (Φ_V) ±10%, Forward Voltage (V_F) ±0.1V



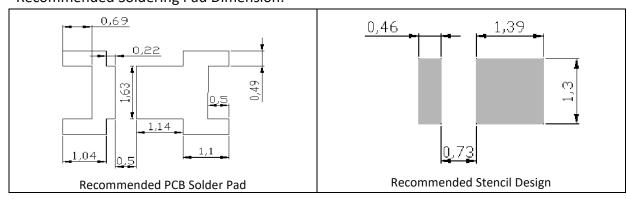
OUTLINE DIMENSION:

Package Dimension:



- 1. All dimensions are in millimetre (mm).
- 2. Tolerance ±0.2mm, unless otherwise noted.

Recommended Soldering Pad Dimension:



- 1. Dimensions are in millimetre (mm).
- 2. Tolerance ±0.1mm with angle tolerance ±0.5°.



BINNING GROUPS:

Forward Voltage Classifications (I_F = 100mA):

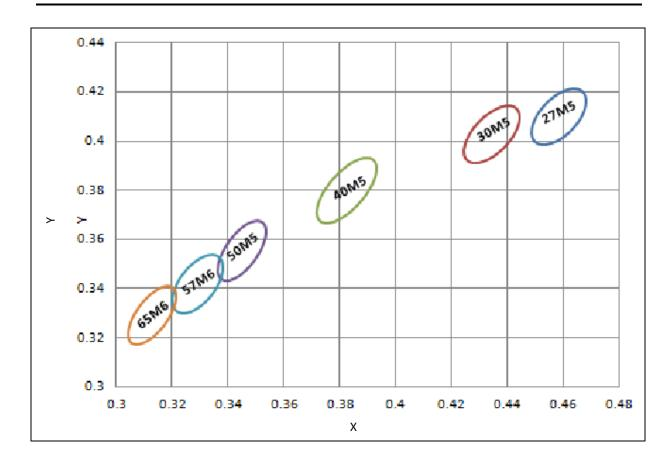
Code	Min.	Max.	Unit
С	8	9	
D	9	10	V
Е	10	11	

Luminous Flux Classifications ($I_F = 100 \text{mA}$):

Code	Min.	Max.	Unit
2B	100	107	
2C	107	114	lm
2D	114	122	



CIE CHROMATICITY DIAGRAM:

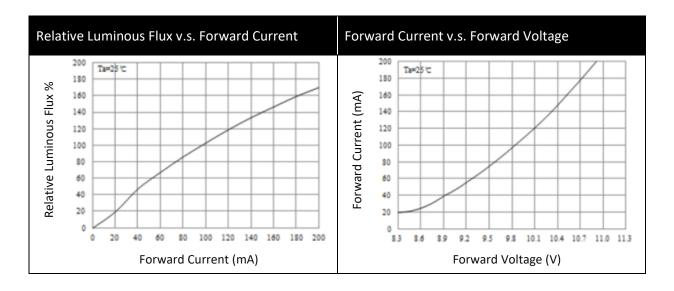


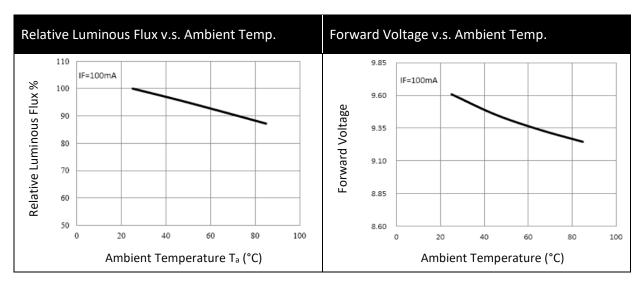
Chromaticity Coordinates Classifications (IF = 100mA):

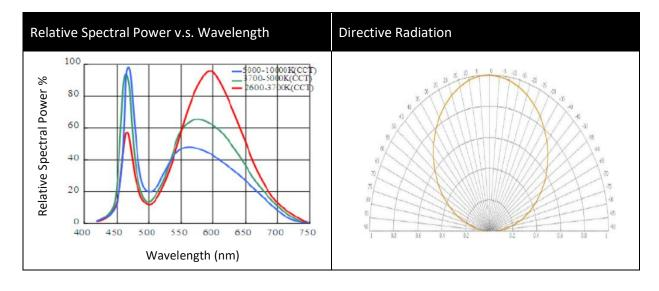
	Codo	Centre		Radius		Angle
a /)	Code	Х	Υ	а	b	Φ
D D	65M6	0.3130	0.3290	0.01338	0.00570	58.34



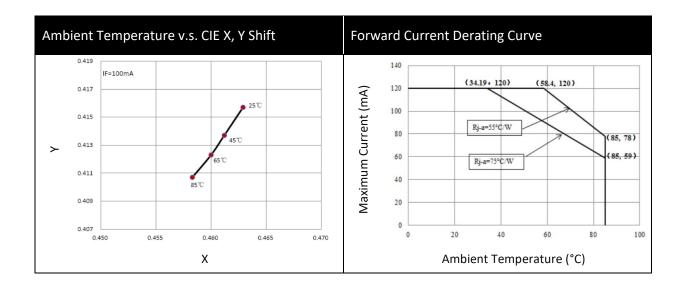
ELECTRO-OPTICAL CHARACTERISTICS:







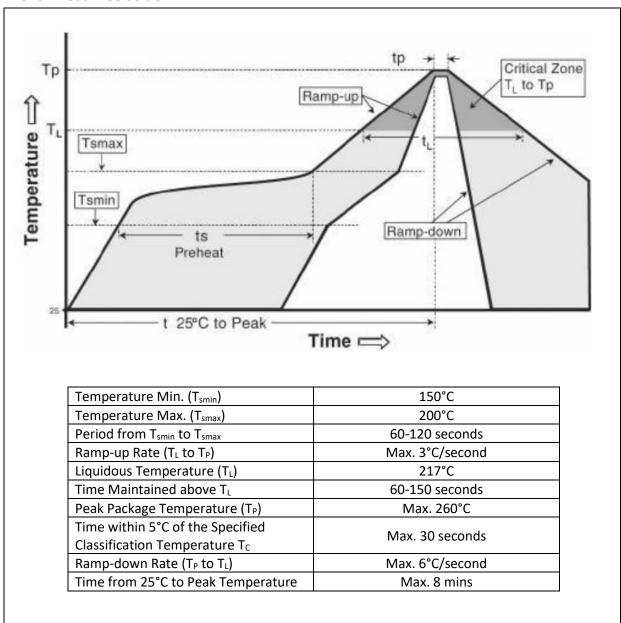






RECOMMENDED SOLDERING PROFILE:

Reflow Lead-free Solder:

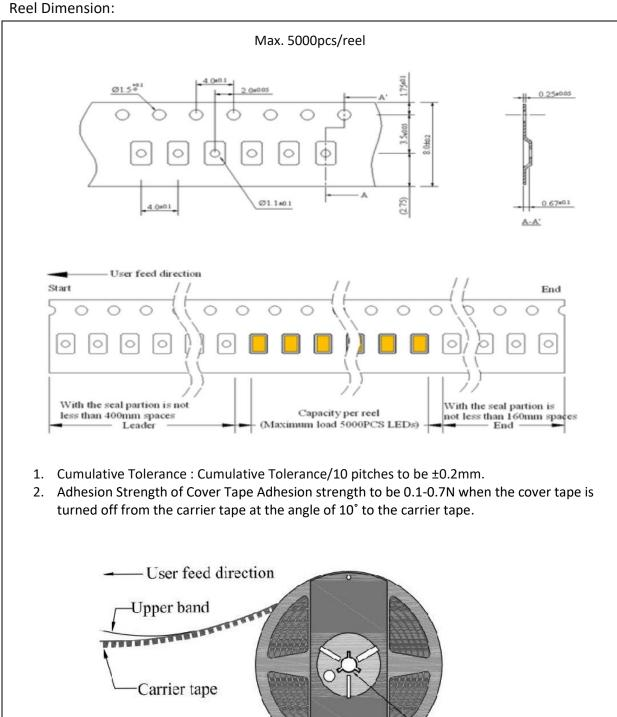


Note:

- 1. Maximum reflow soldering: 2 times.
- 2. Before, during, and after soldering, should not apply stress on the components and PCB board.
- 3. Recommended soldering temperature: 230°C. The maximum soldering temperature should be limited to 260°C for max. 10seconds.



PACKING SPECIFICATION:



Ø165.1mm(6.5inch)

Ø13mm



PRECAUTIONS OF USE:

Storage:

It is recommended to store the products in the following conditions:

- Humidity: 60% R.H. Max.
- Temperature: 5°C~30°C (41°F ~86°F).

Shelf life in sealed bag: 12 months at 5°C~30°C and <60% R.H.

Once the package is opened, the products should be used within a week. Otherwise, they should be kept in a damp-proof box with descanting agent and apply baking at 60°C±5°C for 15hrs before use.

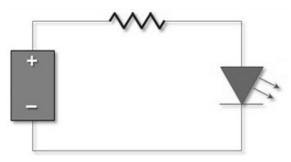
Baking:

It is recommended to bake the LED before soldering if the pack has been unsealed for longer than 24hrs. The suggested baking conditions are as followings:

• 60±3°C x 24hrs and <5%RH, taped / reel package.

It's normal to see slight color fading of carrier (light yellow) after baking in process.

Testing Circuit:



Must apply resistor(s) for protection (over current proof).

Cleaning:

Use alcohol-based cleaning solvents such as isopropyl alcohol to clean the LED carrier / package. Avoid putting any stress force directly on to the LED lens.

ESD (Electrostatic Discharge):

Static Electricity or power surge will damage the LED. Use of a conductive wrist band or anti-electrosatic glove is recommended when handing the LED all time. All devices, equipment, machinery, work tables, and storage racks must be properly grounded.

In the events of manual working in process, make sure the devices are well protected from ESD at any time.



REVISION RECORD:

Version	Date	Summary of Revision
A1.0	29/11/2014	Datasheet set-up.
A1.1	25/04/2014	Flux upgrade.
A1.2	26/06/2018	New datasheet format.