









Release Date: 07 August 2018 Version: A1.2






- ► EMC 2-PIN SMD
- ▶ 3020 0.52t
- ► Cool White (5700K)

N0W26S05





3020 EMC Series





FEATURES:

Package: Top View EMC White Package

Forward Current: 100mA Forward Voltage (typ.): 9.6V

Luminous Flux (typ.): 113lm@100mA

Colour: Cool White

Colour Temperature (CCT): 5700K

Viewing angle: 110°

Materials:

Die: InGaN

Resin: Silicon (Yellow Diffused)

Package: EMC

Operating Temperature: -40~+85°C Storage Temperature: -40~+85°C **Electrostatics Discharge: 1000V**

Grouping parameters:

Forward Voltage

Luminous Flux

CIE Chromaticity

Soldering methods: Reflow Soldering

MSL Level: MSL3 according to J-STD020

Packing: 8mm tape with Max. 5000/reel, ø165mm (6.5")

APPLICATIONS:

- **General Lighting**
- Portable Lighting
- **Commercial Lighting**
- **Indoor Lighting**
- Backlight for LCD



CHARACTERISTICS:

Absolute Maximum Characteristics (Ta=25°C, RH=60%)

| Parameter | Symbol | Ratings | Unit |
|--|-------------------|-----------------|------|
| DC Forward Current | lF | 120 | mA |
| Pulse Forward Current (Duty 1/10, width≤100μS) | IPF | 160 | mA |
| Power Dissipation | P _D | 1260 | mW |
| Reverse Voltage | V _R | 5 | V |
| Reverse Current @10V | I _R | 10 | μΑ |
| Junction Temperature | Tj | 115 | °C |
| Electrostatic Discharge | ESD | 1000 | V |
| Thermal Resistance (Junction to Solder Point) | R _{THJS} | 19 | °C/W |
| Operating Temperature | T _{OPR} | -40~+85 | °C |
| Storage Temperature | T _{STG} | -40~+85 | °C |
| Soldering Temperature | T _{SOL} | 230/260 for 10S | °C |
| Colour Rendering Index | CRI | 80 | |

Electrical & Optical Characteristics (Ta=25°C, RH=60%)

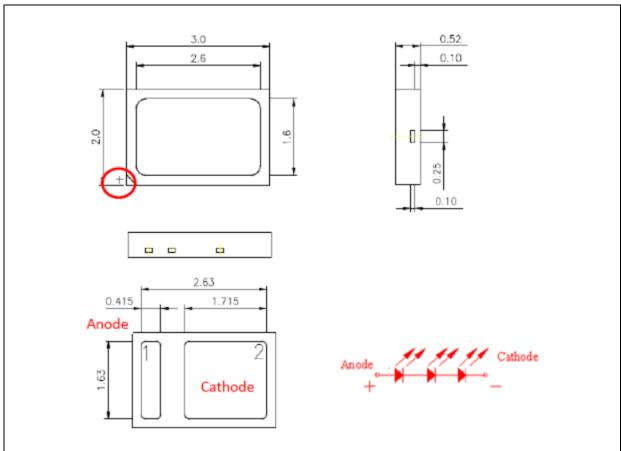
| Parameter | Symbol | Values | | | Unit | Test |
|-----------------------------|-------------------|--------|--------|------|-------|-----------------------|
| raiailletei | Зуппоп | Min. | Тур. | Max. | Offic | Condition |
| Forward Voltage | V_{F} | 8.0 | 9.6 | 10.5 | V | I _F =100mA |
| Luminous Flux | Ф۷ | 100 | 113 | 122 | lm | I _F =100mA |
| Chromaticity Coordinates | Х | | 0.3290 | | | I _F =100mA |
| | Υ | | 0.3417 | | | |
| Colour Temperature | ССТ | 5310 | 5665 | 6020 | К | I _F =100mA |
| Viewing Angle | 2θ _{1/2} | | 110 | | deg | I _F =100mA |

^{1.} Luminous flux (Φ_V) ±10%, Forward Voltage (V_F) ±0.1V



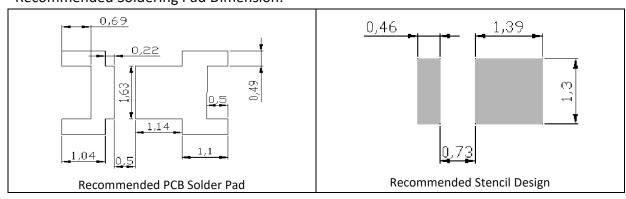
OUTLINE DIMENSION:

Package Dimension:



- 1. All dimensions are in millimetre (mm).
- 2. Tolerance ±0.2mm, unless otherwise noted.

Recommended Soldering Pad Dimension:



- 1. Dimensions are in millimetre (mm).
- 2. Tolerance ±0.1mm with angle tolerance ±0.5°.



BINNING GROUPS:

Forward Voltage Classifications (I_F = 100mA):

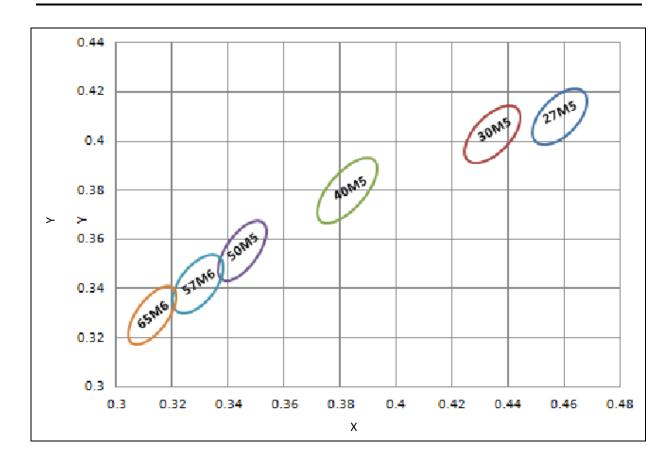
| Code | Min. | Max. | Unit |
|------|------|------|------|
| С | 8 | 9 | |
| D | 9 | 10 | V |
| Е | 10 | 11 | |

Luminous Flux Classifications ($I_F = 100 \text{mA}$):

| Code | Min. | Max. | Unit | |
|------|------|------|------|--|
| 2B | 100 | 107 | | |
| 2C | 107 | 114 | lm | |
| 2D | 114 | 122 | | |



CIE CHROMATICITY DIAGRAM:

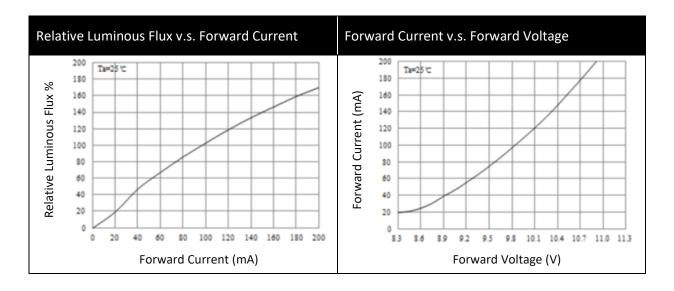


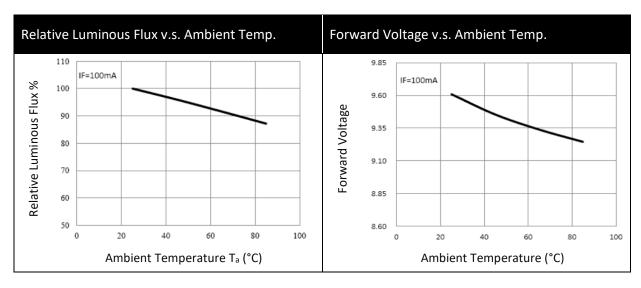
Chromaticity Coordinates Classifications (IF = 100mA):

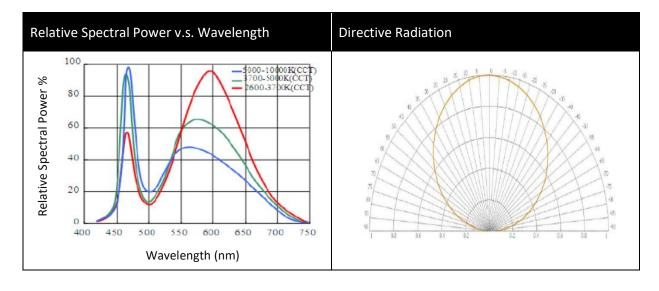
| | Code | Centre | | Radius | | Angle |
|-------|------|--------|--------|---------|---------|-------|
| a /) | coue | Х | Υ | а | b | Φ |
| b Ф | 57M6 | 0.3290 | 0.3417 | 0.01341 | 0.00660 | 58.35 |



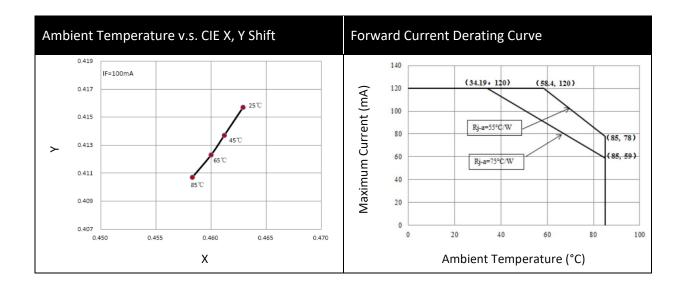
ELECTRO-OPTICAL CHARACTERISTICS:







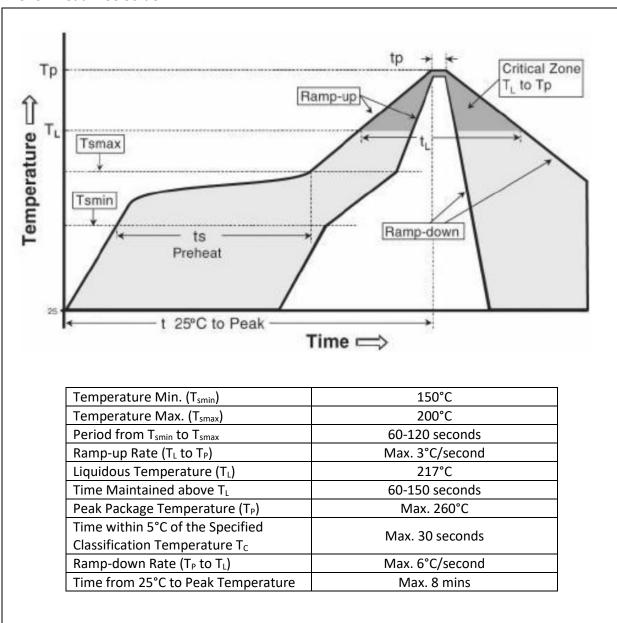






RECOMMENDED SOLDERING PROFILE:

Reflow Lead-free Solder:

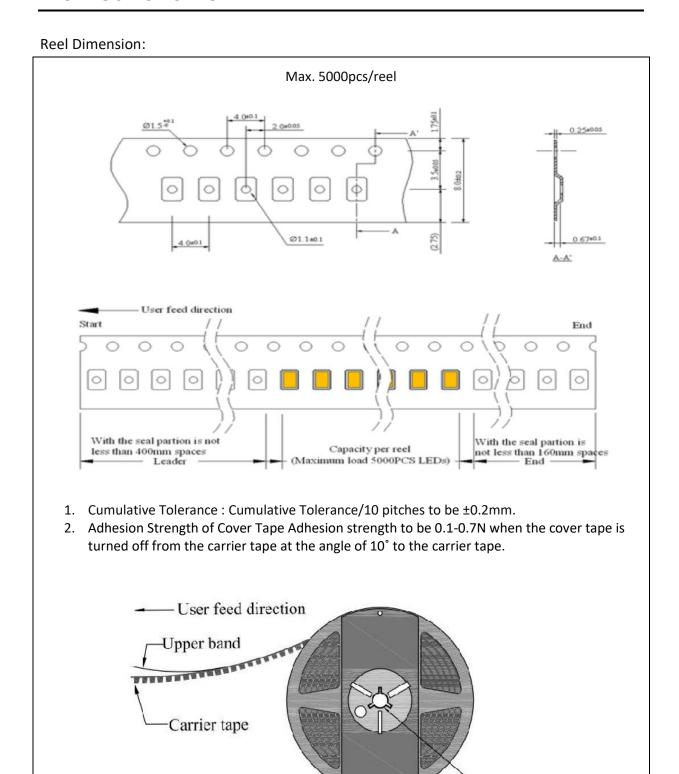


Note:

- 1. Maximum reflow soldering: 2 times.
- 2. Before, during, and after soldering, should not apply stress on the components and PCB board.
- 3. Recommended soldering temperature: 230°C. The maximum soldering temperature should be limited to 260°C for max. 10seconds.



PACKING SPECIFICATION:



Ø165.1mm(6.5inch)

Ø13mm



PRECAUTIONS OF USE:

Storage:

It is recommended to store the products in the following conditions:

- Humidity: 60% R.H. Max.
- Temperature: 5°C~30°C (41°F ~86°F).

Shelf life in sealed bag: 12 months at 5°C~30°C and <60% R.H.

Once the package is opened, the products should be used within a week. Otherwise, they should be kept in a damp-proof box with descanting agent and apply baking at 60°C±5°C for 15hrs before use.

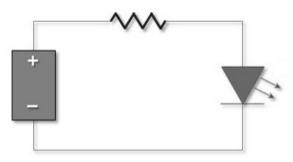
Baking:

It is recommended to bake the LED before soldering if the pack has been unsealed for longer than 24hrs. The suggested baking conditions are as followings:

• 60±3°C x 24hrs and <5%RH, taped / reel package.

It's normal to see slight color fading of carrier (light yellow) after baking in process.

Testing Circuit:



Must apply resistor(s) for protection (over current proof).

Cleaning:

Use alcohol-based cleaning solvents such as isopropyl alcohol to clean the LED carrier / package. Avoid putting any stress force directly on to the LED lens.

ESD (Electrostatic Discharge):

Static Electricity or power surge will damage the LED. Use of a conductive wrist band or anti-electrosatic glove is recommended when handing the LED all time. All devices, equipment, machinery, work tables, and storage racks must be properly grounded.

In the events of manual working in process, make sure the devices are well protected from ESD at any time.



REVISION RECORD:

| Version | Date | Summary of Revision |
|---------|------------|-----------------------|
| A1.0 | 29/11/2014 | Datasheet set-up. |
| A1.1 | 25/04/2014 | Flux upgrade. |
| A1.2 | 07/08/2018 | New datasheet format. |