



## PRODUCT DATASHEET




- EMC 2-PIN SMD
  5050 0.7t
- Natural White (5000K)



# 3030 EMC Series





N0W21S53

## **APPLICATIONS:**

- General Lighting
- Portable Lighting
- Commercial Lighting
- Indoor Lighting
- Backlight for LCD

# FEATURES:

- Package: Top View EMC White Package
- Forward Current: 200mA
- Forward Voltage (typ.): 26.0V
- Luminous Flux (typ.): 680lm@200mA
- Colour: Natural White
- Colour Temperature (CCT): 5000K
- Viewing angle: 115°
  - Materials:

.

- Die: InGaN
- Resin: Silicon (Yellow Diffused)Package: EMC
- **Operating Temperature:** -40~+85°C
- Storage Temperature: -40~+85°C
- Electrostatics Discharge: 1000V
  - Grouping parameters:
    - Forward Voltage
    - Luminous Flux
  - CIE Chromaticity
- Soldering methods: Reflow Soldering
  MSL Level: MSL3 according to J-STD020
- Packing: 8mm tape with Max. 2000/reel, ø165mm (6.5")



## CHARACTERISTICS:

#### Absolute Maximum Characteristics (Ta=25°C, RH=60%)

Parameter	Symbol	Ratings	Unit
DC Forward Current	I <sub>F</sub>	240	mA
Pulse Forward Current (Duty 1/10, width≤100µS)	I <sub>PF</sub>	300	mA
Power Dissipation	P <sub>D</sub>	6960	mW
Reverse Voltage	V <sub>R</sub>	5	V
Reverse Current @10V	I <sub>R</sub>	10	μΑ
Junction Temperature	Tj	115	°C
Electrostatic Discharge	ESD	1000	V
Thermal Resistance (Junction to Solder Point)	R <sub>THJS</sub>	2	°C/W
Operating Temperature	T <sub>OPR</sub>	-40~+85	°C
Storage Temperature	T <sub>STG</sub>	-40~+85	°C
Soldering Temperature	T <sub>SOL</sub>	230/260 for 10S	°C
Colour Rendering Index	CRI	80	

## Electrical & Optical Characteristics (Ta=25°C, RH=60%)

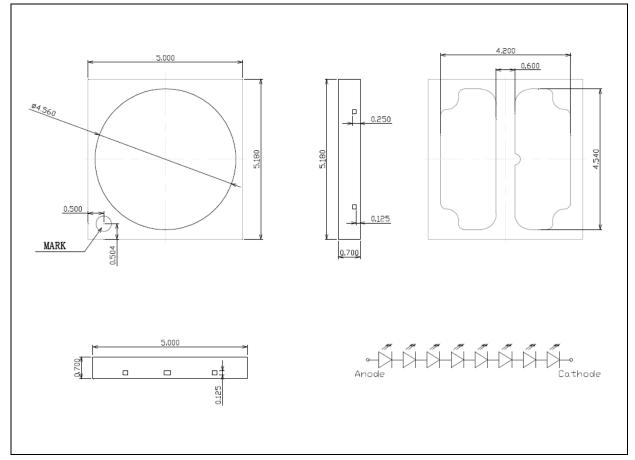
Parameter	Sumbol	Values			Unit	Test	
Parameter	Symbol	Min.	Тур.	Max.	Unit	Condition	
Forward Voltage	$V_{\rm F}$	23	26	29	V	I <sub>F</sub> =200mA	
Luminous Flux	Φν	640	680	700	lm	I <sub>F</sub> =200mA	
Chromaticity	х		0.3451			I <sub>F</sub> =200mA	
Coordinates	Y		0.3554				
Colour Temperature	Colour Temperature CCT 4745 5028 531		5311	К	I <sub>F</sub> =200mA		
Viewing Angle	20 <sub>1/2</sub>		115		deg	I <sub>F</sub> =200mA	

1. Luminous flux ( $\Phi_v$ ) ±10%, Forward Voltage (V<sub>F</sub>) ±0.1V, CRI ±2



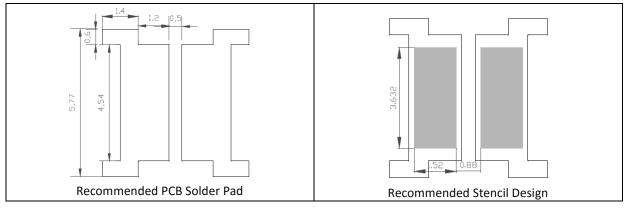
## **OUTLINE DIMENSION:**

#### Package Dimension:



- 1. All dimensions are in millimetre (mm).
- 2. Tolerance ±0.2mm, unless otherwise noted.

#### Recommended Soldering Pad Dimension:



- 1. Dimensions are in millimetre (mm).
- 2. Tolerance  $\pm 0.1$ mm with angle tolerance  $\pm 0.5^{\circ}$ .



## **BINNING GROUPS:**

5	,		
Code	Min.	Max.	Unit
С	23	24	
D	24	25	
E	25	26	M
F	26	27	v
G	27	28	
Н	28	29	

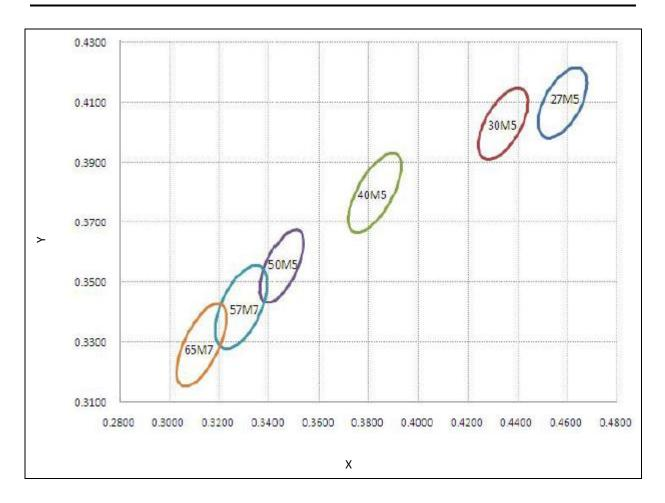
#### Forward Voltage Classifications (I<sub>F</sub> = 200mA):

## Luminous Flux Classifications (I<sub>F</sub> = 200mA):

Code	Min.	Max.	Unit	
3E	600	650	lm	
3F	650	700		



## **CIE CHROMATICITY DIAGRAM:**

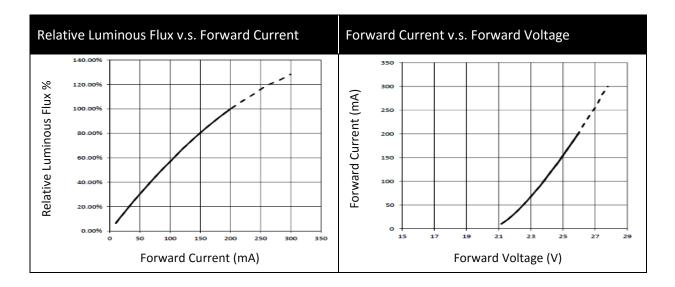


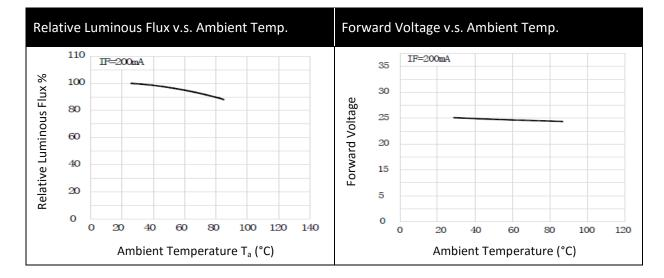
#### Chromaticity Coordinates Classifications (I<sub>F</sub> = 200mA):

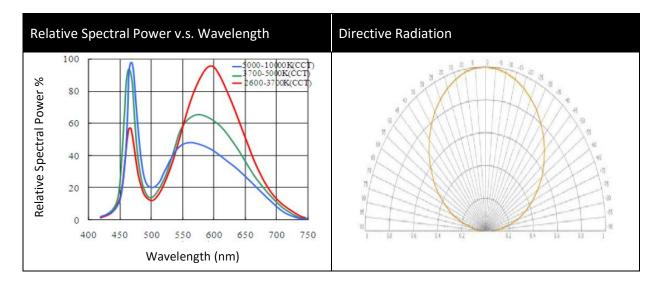
	Cada	Centre		Radius		Angle
a	Code	х	Y	а	b	Φ
	50M5	0.3451	0.3554	0.013700	0.005900	59.37



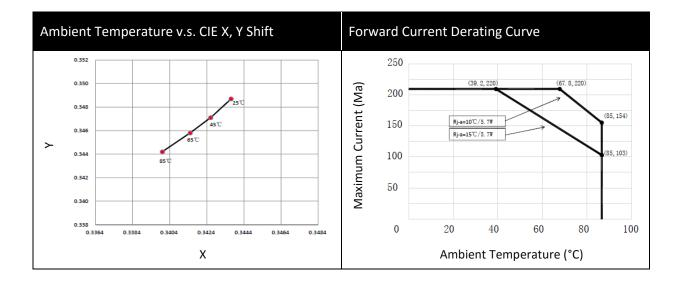
## **ELECTRO-OPTICAL CHARACTERISTICS:**





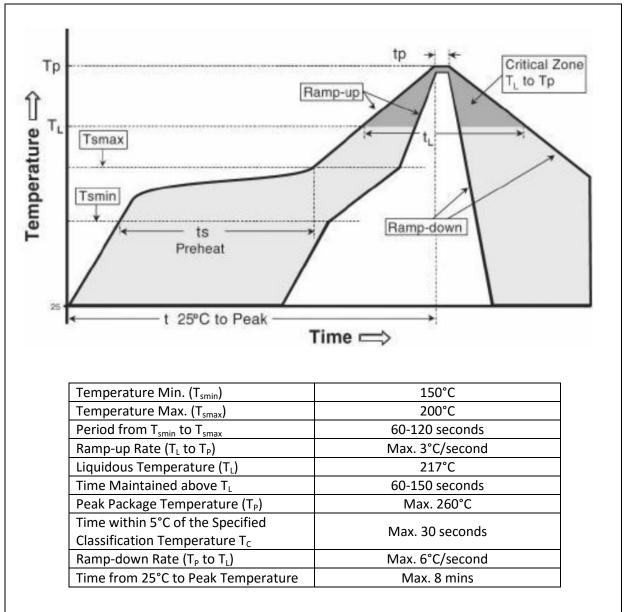








## **RECOMMENDED SOLDERING PROFILE:**



Reflow Lead-free Solder:

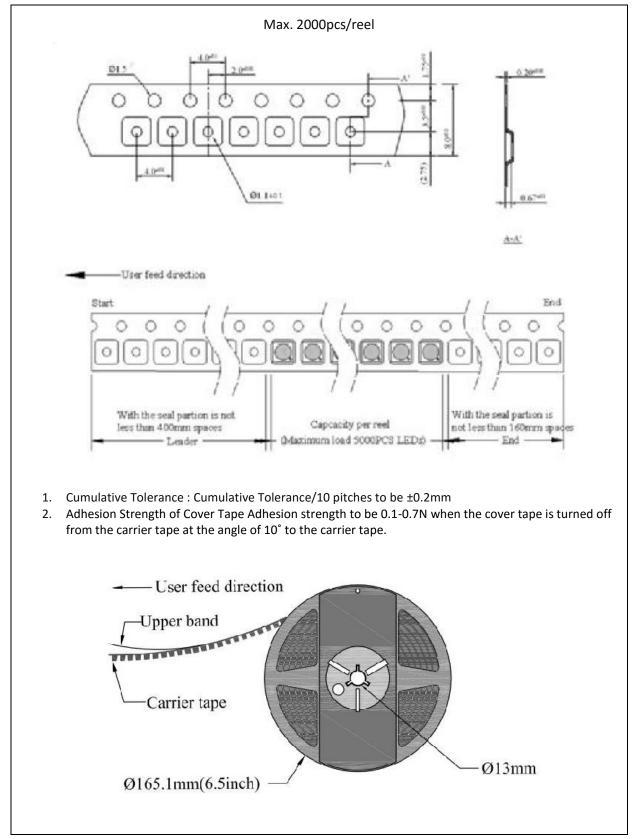
Note:

- 1. Maximum reflow soldering: 2 times.
- 2. Before, during, and after soldering, should not apply stress on the components and PCB board.
- 3. Recommended soldering temperature: 230°C. The maximum soldering temperature should be limited to 260°C for max. 10seconds.



## **PACKING SPECIFICATION:**

#### Reel Dimension:



## **PRECAUTIONS OF USE:**



#### Storage:

It is recommended to store the products in the following conditions:

- Humidity: 60% R.H. Max.
- Temperature: 5°C~30°C (41°F ~86°F).

Shelf life in sealed bag: 12 month at 5°C~30°C and <60% R.H.

Once the package is opened, the products should be used within a week. Otherwise, they should be kept in a damp-proof box with descanting agent and apply baking at 60°C±5°C for 15hrs before use.

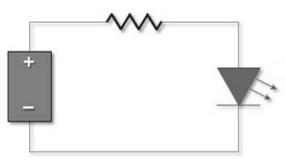
#### Baking:

It is recommended to bake the LED before soldering if the pack has been unsealed for longer than 24hrs. The suggested baking conditions are as followings:

• 70±3°C x 24hrs and <5%RH, taped / reel package.

It's normal to see slight color fading of carrier (light yellow) after baking in process.

#### **Testing Circuit:**



Must apply resistor(s) for protection (over current proof).

#### Cleaning:

Use alcohol-based cleaning solvents such as isopropyl alcohol to clean the LED carrier / package. Avoid putting any stress force directly on to the LED lens.

#### ESD (Electrostatic Discharge):

Static Electricity or power surge will damage the LED. Use of a conductive wrist band or anti-electrosatic glove is recommended when handing the LED all time. All devices, equipment, machinery, work tables, and storage racks must be properly grounded.

In the events of manual working in process, make sure the devices are well protected from ESD at any time.



## **REVISION RECORD:**

Version	Date	Summary of Revision
A1.0	24/08/2016	Datasheet set-up.