









# PRODUCT DATASHEET



- ► EMC 2-PIN SMD
- ▶ 2016 0.52t
- ► Cool White (5700K)

N0W20S32







Forward Current: 60mA Forward Voltage (typ.): 2.9V

**2016 EMC Series** 

Luminous Flux (typ.): 27lm@60mA

Colour: Cool White

Colour Temperature (CCT): 5700K

Viewing angle: 120°

**Materials:** 

Die: InGaN

Resin: Silicon (Yellow Diffused)

Package: EMC

Operating Temperature: -40~+85°C Storage Temperature: -40~+105°C **Electrostatics Discharge: 1000V** 

**Grouping parameters:** 

Forward Voltage

Luminous Flux

**CIE Chromaticity** 

Soldering methods: Reflow Soldering

MSL Level: MSL3 according to J-STD020

Packing: 8mm tape with max.5000/reel, ø165mm (6.5")

# **FEATURES:**

**APPLICATIONS:** 

- **General Lighting**
- Portable Lighting
- Commercial Lighting
- **Indoor Lighting**
- Backlight for LCD



#### **CHARACTERISTICS:**

# Absolute Maximum Characteristics (Ta=25°C)

Parameter	Symbol	Ratings	Unit
DC Forward Current	I <sub>F</sub>	150	mA
Pulse Forward Current (Duty 1/10, width≤100μS)	IPF	225	mA
Power Dissipation	P <sub>D</sub>	480	mW
Reverse Voltage	V <sub>R</sub>	5	V
Reverse Current @10V	I <sub>R</sub>	10	μΑ
Junction Temperature	Tj	120	°C
Electrostatic Discharge	ESD	1000	V
Thermal Resistance (Junction to Solder Point)	R <sub>THJS</sub>	38	°C/W
Operating Temperature	T <sub>OPR</sub>	-40~+85	°C
Storage Temperature	T <sub>STG</sub>	-40~+105	°C
Soldering Temperature	T <sub>SOL</sub>	230/260 for 10S	°C
Colour Rendering Index	CRI	80	

# Electrical & Optical Characteristics (Ta=25°C)

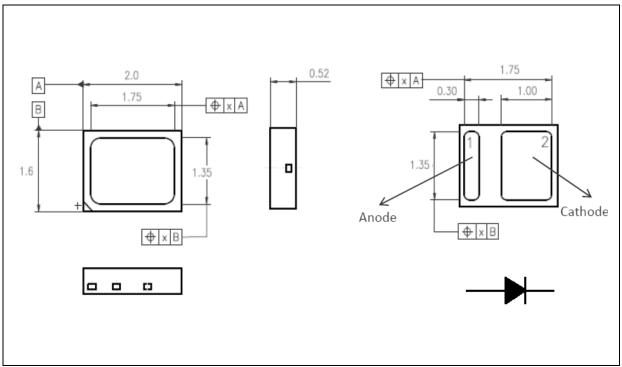
Parameter	Symbol	Values			Unit	Test
Parameter	Зуппоп	Min.	Тур.	Max.	Offic	Condition
Forward Voltage	V <sub>F</sub>		2.9	3.2	V	I <sub>F</sub> =60mA
Luminous Flux	Ф۷	24	27		lm	I <sub>F</sub> =60mA
Chromaticity	Х		0.3290			I₅=60mA
Coordinates	Υ		0.3417		<del></del>	IF-00MA
Colour Temperature	ССТ	5310	5665	6020	К	I <sub>F</sub> =60mA
Viewing Angle	2θ <sub>1/2</sub>		120		deg	I <sub>F</sub> =60mA

<sup>1.</sup> Luminous flux ( $\Phi_V$ ) ±10%, Forward Voltage ( $V_F$ ) ±0.1V



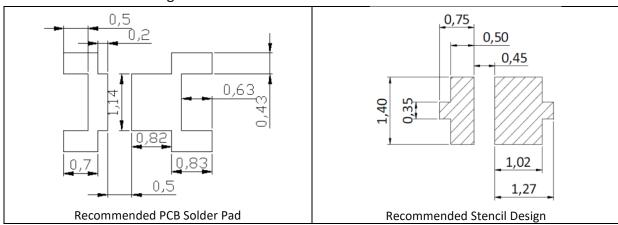
#### **OUTLINE DIMENSION:**

#### Package Dimension:



- 1. All dimensions are in millimetre (mm).
- 2. Tolerance ±0.2mm, unless otherwise noted.

### **Recommended Soldering Pad Dimension:**



- 1. Dimensions are in millimetre (mm).
- 2. Tolerance ±0.1mm with angle tolerance ±0.5°.



### **BINNING GROUPS:**

# Forward Voltage Classifications (I<sub>F</sub> = 60mA):

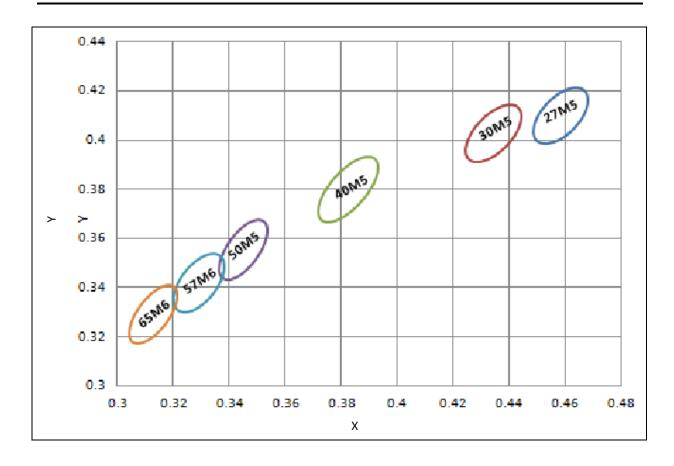
Code	Min.	Max.	Unit
B1	2.8	2.9	
C1	2.9	3.0	V
D1	3.0	3.1	V
E1	3.1	3.2	

#### Luminous Flux Classifications ( $I_F = 60 \text{mA}$ ):

Code	Min.	Max.	Unit
D5	24	26	
D6	26	28	lm
D7	28	30	



### **CIE CHROMATICITY DIAGRAM:**

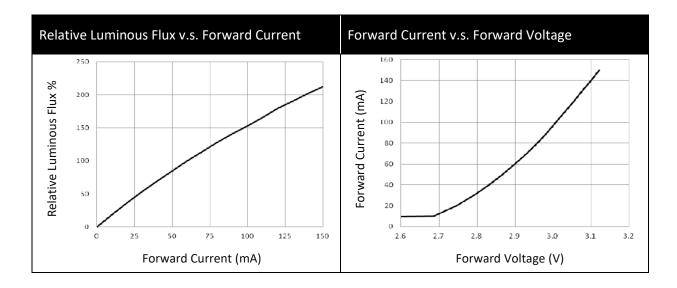


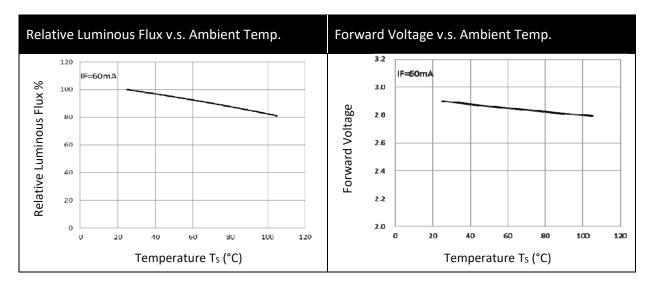
### Chromaticity Coordinates Classifications (I<sub>F</sub> = 60mA):

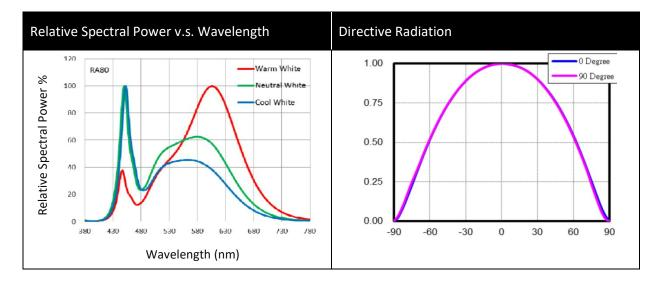
	Cada	Centre		Radius		Angle
a / )	Code	Х	Υ	а	b	Φ
D D	57M5	0.3290	0.3417	0.011175	0.005500	58.35



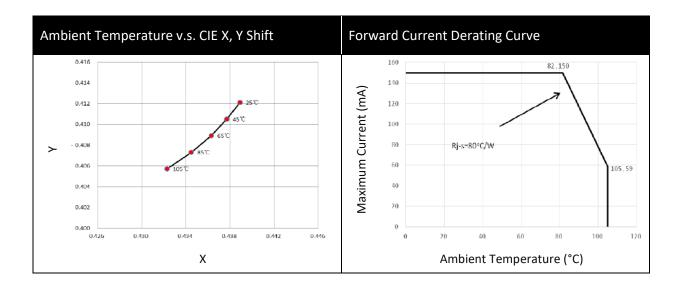
#### **ELECTRO-OPTICAL CHARACTERISTICS:**









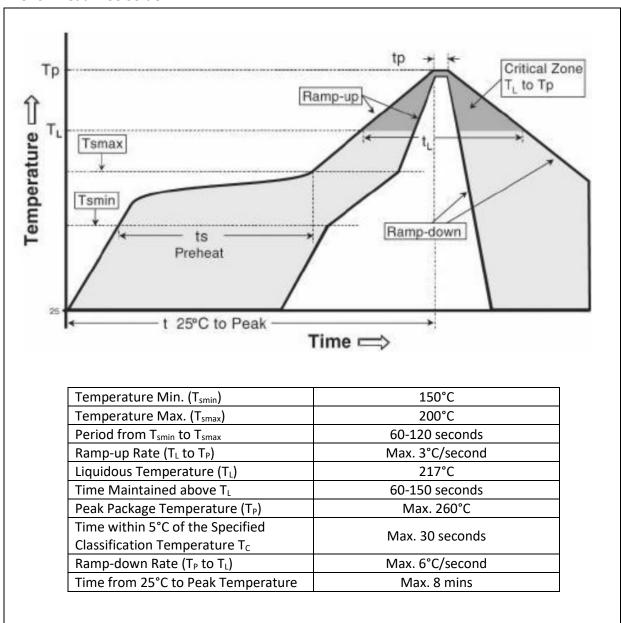


www.brightekeurope.com



#### **RECOMMENDED SOLDERING PROFILE:**

#### Reflow Lead-free Solder:



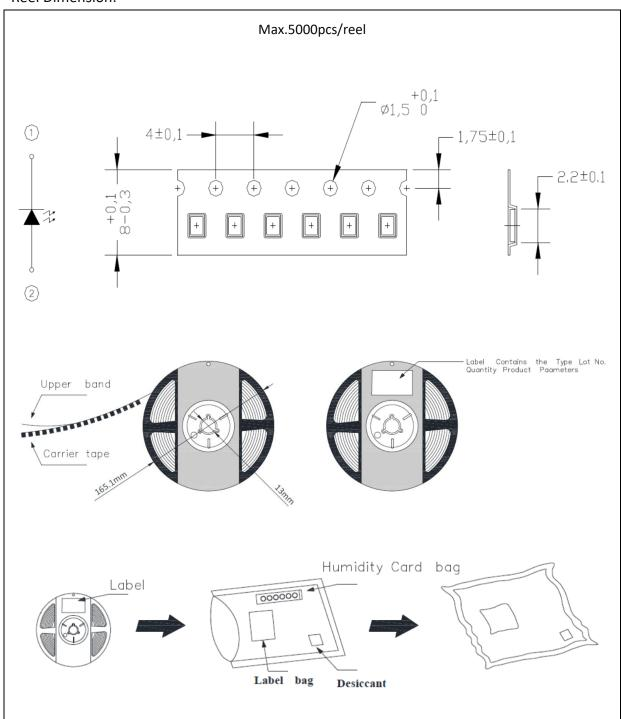
#### Note:

- 1. Maximum reflow soldering: 2 times.
- 2. Before, during, and after soldering, should not apply stress on the components and PCB board.
- 3. Recommended soldering temperature: 230°C. The maximum soldering temperature should be limited to 260°C for max. 10seconds.



### **PACKING SPECIFICATION:**

#### Reel Dimension:





#### **PRECAUTIONS OF USE:**

#### Storage:

It is recommended to store the products in the following conditions:

- Humidity: 60% R.H. Max.
- Temperature: 5°C~30°C (41°F ~86°F).

Shelf life in sealed bag: 12 months at 5°C~30°C and <60% R.H.

Once the package is opened, the products should be used within a week. Otherwise, they should be kept in a damp-proof box with descanting agent <10% R.H. and apply baking before use.

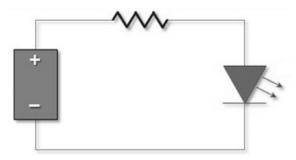
#### Baking:

It is recommended to bake the LED before soldering if the pack has been unsealed for longer than 24hrs. The suggested baking conditions are as followings:

• 60±5°C x 24hrs and <5%RH, taped / reel package.

It's normal to see slight color fading of carrier (light yellow) after baking in process.

#### **Testing Circuit:**



Must apply resistor(s) for protection (over current proof).

#### Cleaning:

Use alcohol-based cleaning solvents such as isopropyl alcohol to clean the LED carrier / package. Avoid putting any stress force directly on to the LED lens.

#### ESD (Electrostatic Discharge):

Static Electricity or power surge will damage the LED. Use of a conductive wrist band or anti-electrosatic glove is recommended when handing the LED all time. All devices, equipment, machinery, work tables, and storage racks must be properly grounded.

In the events of manual working in process, make sure the devices are well protected from ESD at any time.



# **REVISION RECORD:**

Version	Date	Summary of Revision
A1.0	17/02/2016	Datasheet set-up.
A1.1	20/09/2022	Update viewing angle.