



PRODUCT DATASHEET

- PLCC6 SMD
- ▶ 5050 1.6t Series

 Natural White (5450K)





NOW13S71

APPLICATIONS:

- General Lighting
- Portable Lighting
- Commercial Lighting
- Indoor Lighting
- Backlight for LCD

5050 1.6t Series

ATTENTION

OBSERVEPRECAUTIO



FEATURES:

- Package: PLCC2 White SMD Package
- Forward Current: 20mA*3
- Forward Voltage (typ.): 3.2V
- Luminous Flux (typ.): 21.7lm/6900mcd@60mA
- Colour: Natural White
- Colour Temperature (CCT): 5450K
- Viewing angle: 120°
 - Materials:
 - Die: InGaN
 - Resin: Silicon (Yellow Diffused)
 - L/T Finish: Ag plated
- Operating Temperature: -40~+85°C
- Storage Temperature: -40~+100°C
- Grouping parameters:
 - Forward Voltage
 - Luminous Intensity
 - CIE Chromaticity
- Soldering methods: Reflow Soldering
- MSL Level: MSL5 according to JEDEC
- Packing: 12mm tape with max.1000/reel, ø180mm (7")





CHARACTERISTICS:

Absolute Maximum Characteristics (Ta=25°C)

Parameter	Symbol	Ratings	Unit
DC Forward Current	lf	30*3	mA
Pulse Forward Current	Ipf	100*3	mA
Reverse Voltage	V _R	5	V
Reverse Current @5V	IR	10	μΑ
Junction Temperature	Tj	110	°C
Operating Temperature	Topr	-40~+85	°C
Storage Temperature	T _{STG}	-40~+100	°C
Colour Rendering Index	CRI	85	

Electrical & Optical Characteristics (Ta=25°C)

Deremeter	Sumbol	Values			Unit	Test	
Parameter	Symbol	Min.	Тур.	Max.	Unit	Condition	
Forward Voltage	V_{F}	2.8	3.2	3.6	V	I _F =20mA*3	
Luminous Intensity	lv	4600	6900		mcd	I⊧=20mA*3	
Luminous Flux	Φv		21.7		lm	I _F =20mA*3	
Chromaticity Coordinates	х		0.3338			I⊧=20mA*3	
	Y		0.3432			I⊧=2011A 5	
Colour Temperature	ССТ	5000	5450	6000	К	I⊧=20mA*3	
Viewing Angle	2 0 1/2		120		deg	I⊧=20mA*3	

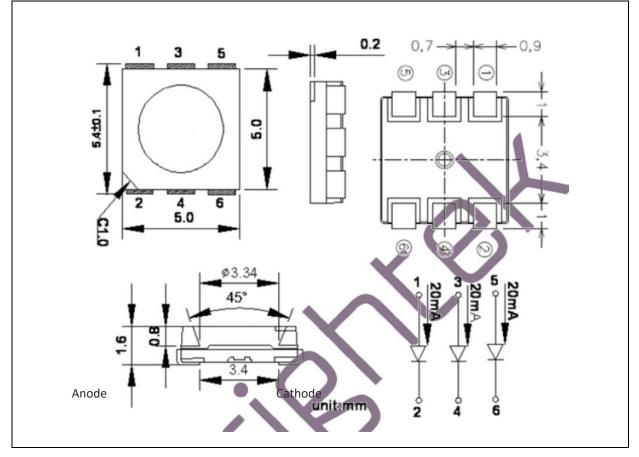
1. Luminous flux (Φ_V) ±10%, Forward Voltage (V_F) ±0.1V

2



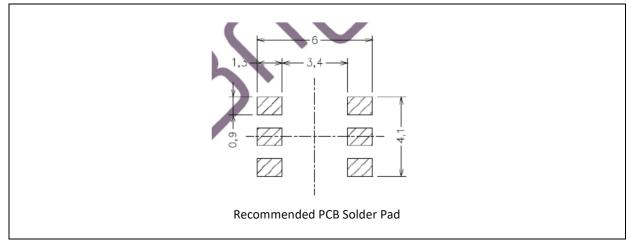
OUTLINE DIMENSION:

Package Dimension:



- 1. All dimensions are in millimetre (mm).
- 2. Tolerance ±0.13mm, unless otherwise noted.

Recommended Soldering Pad Dimension:



- 1. Dimensions are in millimetre (mm).
- 2. Tolerance ± 0.1 mm with angle tolerance $\pm 0.5^{\circ}$.



BINNING GROUPS:

Code	Min.	Max.	Unit
В	2.8	2.9	
С	2.9	3.0	
D	3.0	3.1	
E	3.1	3.2	V
F	3.2	3.3	v
G	3.3	3.4	
Н	3.4	3.5	
I	3.5	3.6	

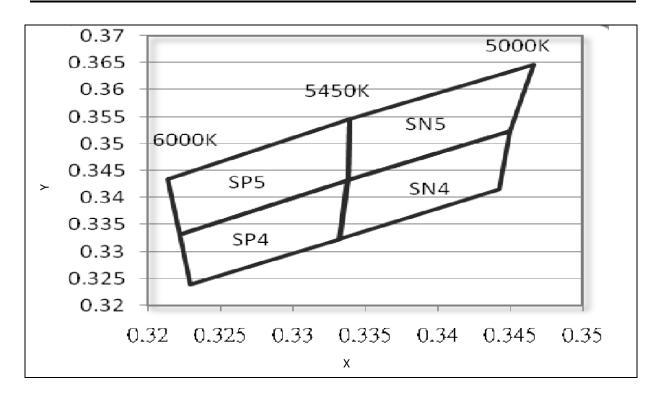
Forward Voltage Classifications ($I_F = 20mA^*3$):

Luminous Intensity Classifications (I_F = 20mA*3):

Code	Min.	Max.	Unit
21	4600	6000	
22	6000	7800	mcd
23	7800	10100	



CIE CHROMATICITY DIAGRAM:

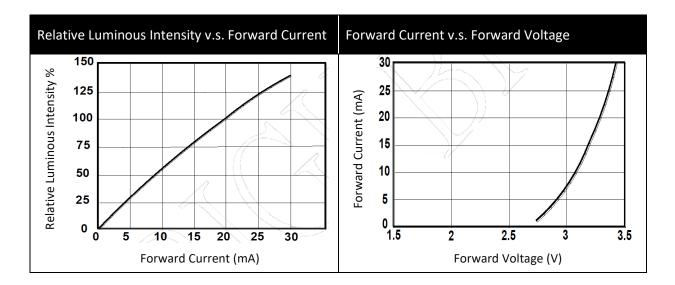


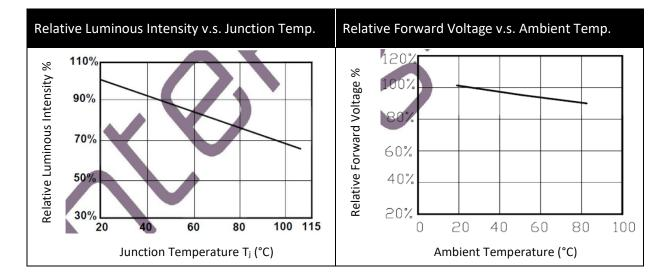
Chromaticity Coordinates Classifications (I_F = 20mA*3):

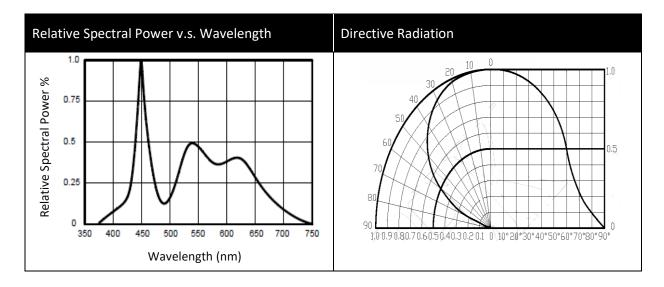
	1	L	2		3		4	
	Х	Y	х	Y	х	Y	Х	Y
SP4	0.3222	0.3331	0.3229	0.3240	0.3332	0.3323	0.3338	0.3432
SP5	0.3214	0.3434	0.3222	0.3331	0.3338	0.3432	0.3339	0.3545
SN4	0.3338	0.3432	0.3332	0.3323	0.3443	0.3416	0.3450	0.3523
SN5	0.3339	0.3545	0.3338	0.3432	0.3450	0.3523	0.3466	0.3646



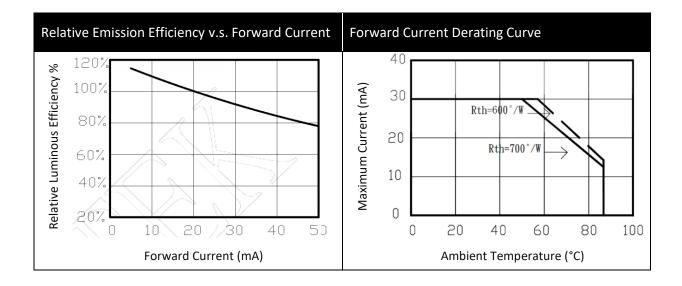
ELECTRO-OPTICAL CHARACTERISTICS:







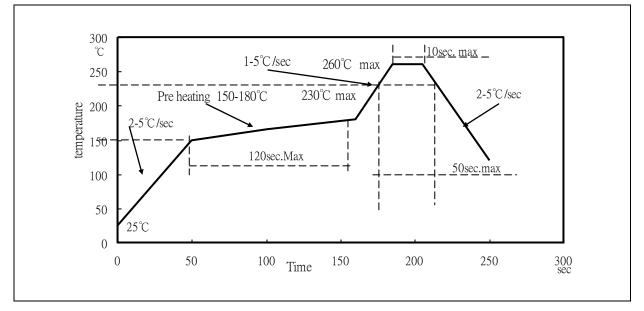






RECOMMENDED SOLDERING PROFILE:

IR Reflow Lead-free Solder:



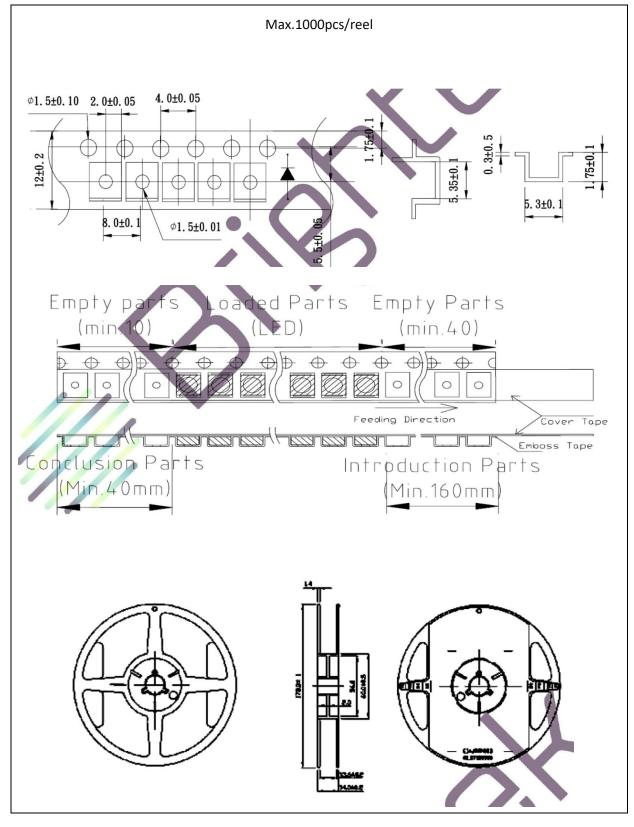
Note:

- 1. Maximum reflow soldering: 3 times.
- 2. Recommended reflow temperature: 240°C. Maximum soldering temperature should be limited to 260°C.
- 3. Before, during, and after soldering, should not apply stress on the components and PCB board.



PACKING SPECIFICATION:

Reel Dimension:



9

PRECAUTIONS OF USE:



Storage:

It is recommended to store the products in the following conditions:

- Humidity: 60% R.H. Max.
- Temperature: 5°C~30°C (41°F ~86°F).

Shelf life in sealed bag: 12 months at 5°C~30°C and <60% R.H.

Once the package is opened, the products should be used within a week. Otherwise, they should be kept in a damp-proof box with descanting agent <10% R.H. and apply baking before use.

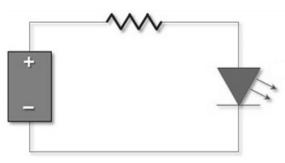
Baking:

It is recommended to bake the LED before soldering if the pack has been unsealed for longer than 24hrs. The suggested baking conditions are as followings:

• 70±3°C x 6hrs and <5%RH, taped / reel package.

It's normal to see slight color fading of carrier (light yellow) after baking in process.

Testing Circuit:



Must apply resistor(s) for protection (over current proof).

Cleaning:

Use alcohol-based cleaning solvents such as isopropyl alcohol to clean the LED carrier / package. Avoid putting any stress force directly on to the LED lens.

ESD (Electrostatic Discharge):

Static Electricity or power surge will damage the LED. Use of a conductive wrist band or anti-electrosatic glove is recommended when handing the LED all time. All devices, equipment, machinery, work tables, and storage racks must be properly grounded.

In the events of manual working in process, make sure the devices are well protected from ESD at any time.



REVISION RECORD:

Version	Date	Summary of Revision		
A1.0	07/03/2016	Datasheet set-up.		
A1.1	14/07/2022	New datasheet format.		

11