









PRODUCT DATASHEET



- ► Subminiature SMD
- ► 2421RV Series
- ► Sky White (9900K)

NOW12S15RV





2421RV Series





FEATURES:

Package: Subminiature SMD Forward Current: 20mA

Forward Voltage (typ.): 3.2V

Luminous Intensity (typ.): 380mcd @20mA

Colour: Sky White

CCT: 9900K

Viewing angle: 150°

Materials:

Die: InGaN

Resin: Epoxy (White Diffused) Operating Temperature: -40~+80°C

Storage Temperature: -40~+85°C

Grouping parameters:

Forward voltage

Luminous intensity

CIE Chromaticity

Soldering methods: Reflow soldering Preconditioning: acc. to JEDEC Level 3

Packing: 16mm tape with 800/reel, ø180mm (7")

APPLICATIONS:

- **LED Display**
- Indicator
- Traffic Display
- **Decoration Lighting**



CHARACTERISTICS:

Absolute Maximum Characteristics (Ta=25°C)

Parameter	Symbol	Ratings	Unit
Forward Current	I _F	30	mA
Peak Forward Current Duty 1/8@1KHz	I _{FP}	125	mA
Reverse Current @5V	I _R	10	μΑ
Power Dissipation	P _D	111	mW
Operating Temperature	T _{OPR}	-40~+80	°C
Storage Temperature	T _{STG}	-40~+85	°C

Electrical & Optical Characteristics (Ta=25°C)

Parameter	Symbol	Values			Unit	Test	
Parameter	Зуппоп	Min.	Тур.	Max.	Offic	Condition	
Forward Voltage	V _F	2.8	3.2	3.7	V	I _F =20mA	
Luminous Intensity	lv	200	380	630	mcd	I _F =20mA	
Chromaticity Coordinates	Х	0.2500	0.2800	0.3300		I _F =20mA	
	Υ	0.2400	0.2900	0.3400			
Colour Temperature	ССТ	5600	9900	46500	К	I _F =20mA	
Viewing Angle	2θ _{1/2}		165		deg	I _F =20mA	

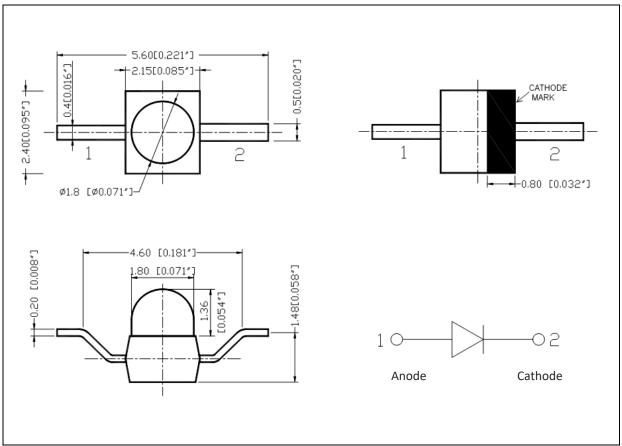
^{1.} Luminous intensity (I_V) $\pm 15\%$, Forward Voltage (V_F) ± 0.1 V, Viewing angle($2\theta_{1/2}$) $\pm 5\%$

^{2.} IS standard testing



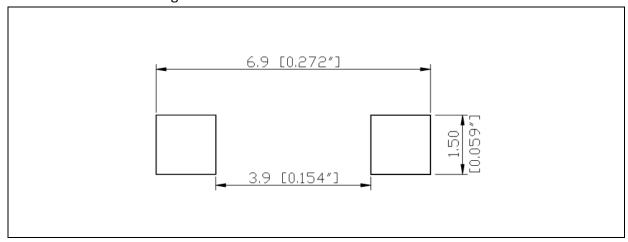
OUTLINE DIMENSION:

Package Dimension:



- 1. All dimensions are in millimetre (mm).
- 2. Tolerance ±0.2mm, unless otherwise noted.

Recommended Soldering Pad Dimension:



- 1. Dimensions are in millimetre (mm).
- 2. Tolerance ±0.1mm with angle tolerance ±0.5°.



BINNING GROUPS:

Forward Voltage Classifications (I_F = 20mA):

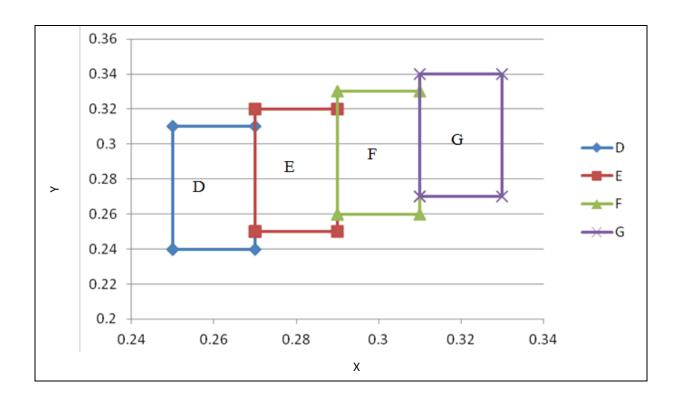
Code	Min.	Max.	Unit
F	2.8	3.1	
G	3.1	3.4	V
Н	3.4	3.7	

Luminous Intensity Classifications (I_F = 20mA):

Code	Min.	Max.	Unit
M	200	250	
N	250	320	
0	320	400	mcd
Р	400	500	
Q	500	630	



CIE CHROMATICITY DIAGRAM:

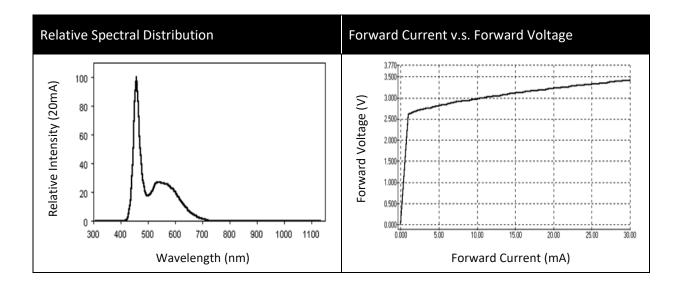


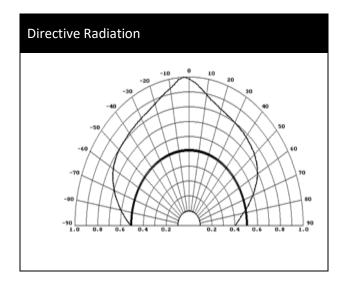
Chromaticity Coordinates Classifications (IF = 300mA):

	-	l	2		3		4	
	Х	Υ	Х	Υ	Х	Υ	X	Υ
D	0.2500	0.2400	0.2500	0.3100	0.2700	0.3100	0.2700	0.2400
E	0.2700	0.2500	0.2700	0.3200	0.2900	0.3200	0.2900	0.2500
F	0.2900	0.2600	0.2900	0.3300	0.3100	0.3300	0.3100	0.2600
G	0.3100	0.2700	0.3100	0.3400	0.3300	0.3400	0.3300	0.2700



ELECTRO-OPTICAL CHARACTERISTICS:

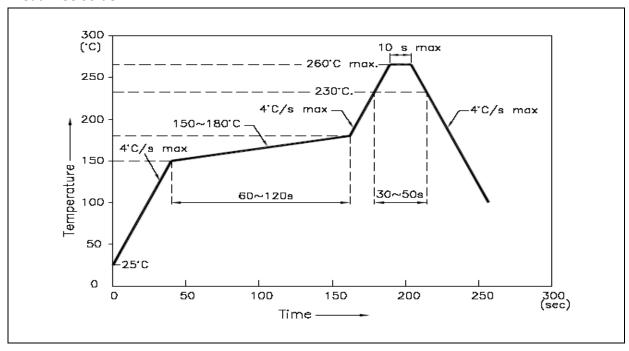






RECOMMENDED SOLDERING PROFILE:

Lead-free Solder:



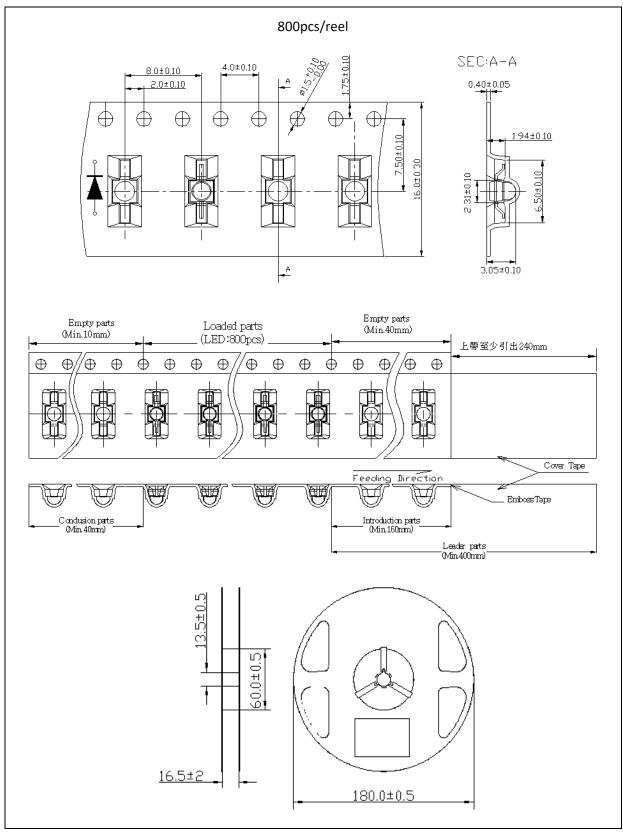
Note:

- 1. Recommend reflow temperature 245°C.
- 2. Maximum reflow soldering: 2 times.
- 3. Before, during, and after soldering, should not apply stress on the components and PCB board.



PACKING SPECIFICATION:

Reel Dimension:





PRECAUTIONS OF USE:

Storage:

It is recommended to store the products in the following conditions:

- Humidity: 60% R.H. Max.
- Temperature: 5°C~30°C (41°F ~86°F).

Shelf life in sealed bag: 12 month at 5°C~30°C and <60% R.H.

Once the package is opened, the products should be used within a week. Otherwise, they should be kept in a damp-proof box with descanting agent and apply baking at 60°C±5°C for 15hrs before use.

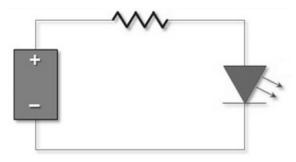
Baking:

It is recommended to bake the LED before soldering if the pack has been unsealed for longer than 24hrs. The suggested baking conditions are as followings:

- 70±3°C x 24hrs and <5%RH, taped / reel package.
- 100±3°C x 2hrs, bulk (loose) package.
- 130±3°C x 30min, bulk (loose) package.

It's normal to see slight color fading of carrier (light yellow) after baking in process.

Testing Circuit:



Must apply resistor(s) for protection (over current proof).

Cleaning:

Use alcohol-based cleaning solvents such as isopropyl alcohol to clean the LED carrier / package. Avoid putting any stress force directly on to the LED lens.

ESD (Electrostatic Discharge):

Static Electricity or power surge will damage the LED. Use of a conductive wrist band or anti-electrosatic glove is recommended when handing the LED all time. All devices, equipment, machinery, work tables, and storage racks must be properly grounded.

In the events of manual working in process, make sure the devices are well protected from ESD at any time.



REVISION RECORD:

Version	Date	Summary of Revision
A1.0	07/08/2014	Datasheet set-up.
A1.1	09/09/2016	Part number adds -RV to indicate reverse mount.
A1.2	03/03/2017	Revise packing quantity to 800pcs/reel.