









Release Date: 05 June 2015 Version: A1.2


PRODUCT DATASHEET



- ► PLCC2
- ➤ 3528+Lens Series
- ► Red (625nm)

NOR09S04 (old p/n: N0A09S04)





3528+Lens Series





FEATURES:

- Package: PLCC2 White SMT Package with Lens
- Forward Current: 20mA Forward Voltage (typ.): 2.0V
- Luminous Intensity (typ.): 3500mcd @20mA
- Colour: Red
- Wavelength: 625nm
- Viewing angle: 30°
- **Materials:**
 - Die: AlGaInP
 - Resin: Epoxy (Water Clear)
 - L/F Finish: Ag Plated
- Operating Temperature: -40~+80°C
- **Storage Temperature:** -40~+85°C
- **Grouping parameters:**
 - Forward voltage
 - Luminous intensity
 - Wavelength
- Soldering methods: Reflow soldering
- Preconditioning: acc. to JEDEC Level 3
- Packing: 12mm tape with 2000pcs/reel, ø330mm (13")

APPLICATIONS:

- **LED Display**
- Indicator
- Traffic Display
- **Decoration Lighting**



CHARACTERISTICS:

Absolute Maximum Characteristics (Ta=25°C)

Parameter	Symbol	Ratings	Unit
Forward Current	I _F	30	mA
Peak Forward Current Duty 1/8@1KHz	I _{FP}	125	mA
Reverse Current @5V	I _R	10	μΑ
Power Dissipation	P _D	75	mW
Operating Temperature	T_OPR	-40~+80	°C
Storage Temperature	T _{STG}	-40~+85	°C

Electrical & Optical Characteristics (Ta=25°C)

Parameter	Symbol	Values			Unit	Test
Parameter	Symbol	Min.	Тур.	Max.	Unit	Condition
Forward Voltage	V_{F}	1.7	2.0	2.5	V	I _F =20mA
Luminous Intensity	I _V	2000	3500	6800	mcd	I _F =20mA
Dominant Wavelength	$\lambda_{\scriptscriptstyle D}$	620	625	630	nm	I _F =20mA
Peak Wavelength	λ_{P}		635		nm	I _F =20mA
Spectral Half Bandwidth	Δλ		19		nm	I _F =20mA
Viewing Angle	2θ _{1/2}		30		deg	I _F =20mA

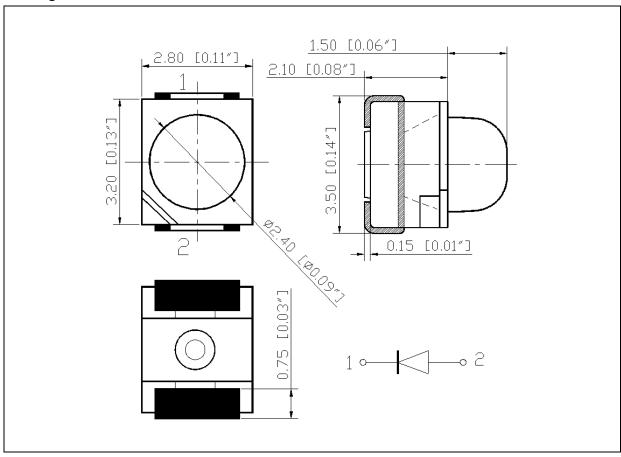
^{1.} Luminous intensity (I_V) ±15%, Forward Voltage (V_F) ±0.1V, Viewing angle(2 $\theta_{1/2}$) ±5%

^{2.} IS standard testing



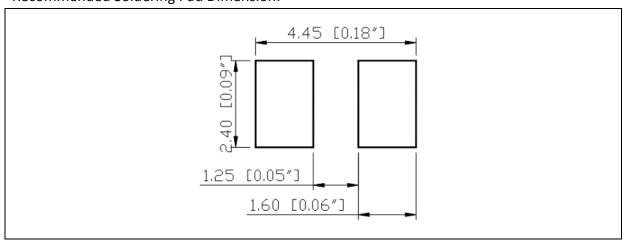
OUTLINE DIMENSION:

Package Dimension:



- 1. All dimensions are in millimetre (mm).
- 2. Tolerance ±0.2mm, unless otherwise noted.

Recommended Soldering Pad Dimension:



- 1. Dimensions are in millimetre (mm).
- 2. Tolerance ±0.1mm with angle tolerance ±0.5°.



BINNING GROUPS:

Forward Voltage Classifications (I_F = 20mA):

Code	Min.	Max.	Unit
А	1.7	2.5	V

Luminous Intensity Classifications (I_F = 20mA):

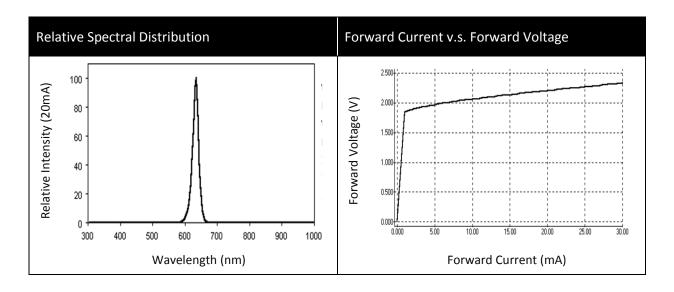
Code	Min.	Max.	Unit
W	2000	2500	
X	2500	3200	
Υ	3200	4000	mcd
Z	4000	5200	
А	5200	6800	

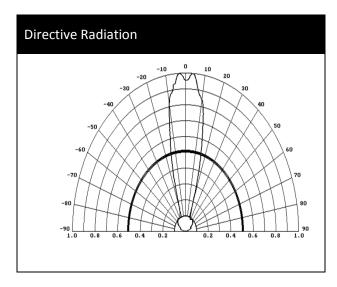
Wavelength Classifications ($I_F = 20 \text{mA}$):

Code	Min.	Max.	Unit
Т	620	625	2.22
U	625	630	nm



ELECTRO-OPTICAL CHARACTERISTICS:

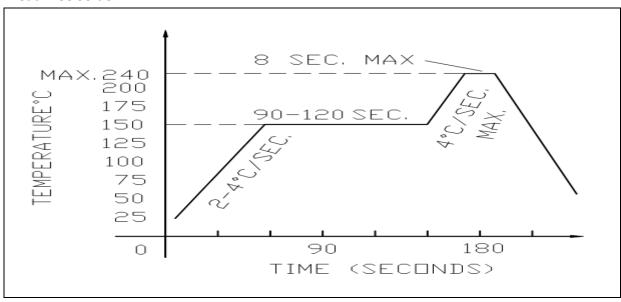






RECOMMENDED SOLDERING PROFILE:

Lead-free Solder:



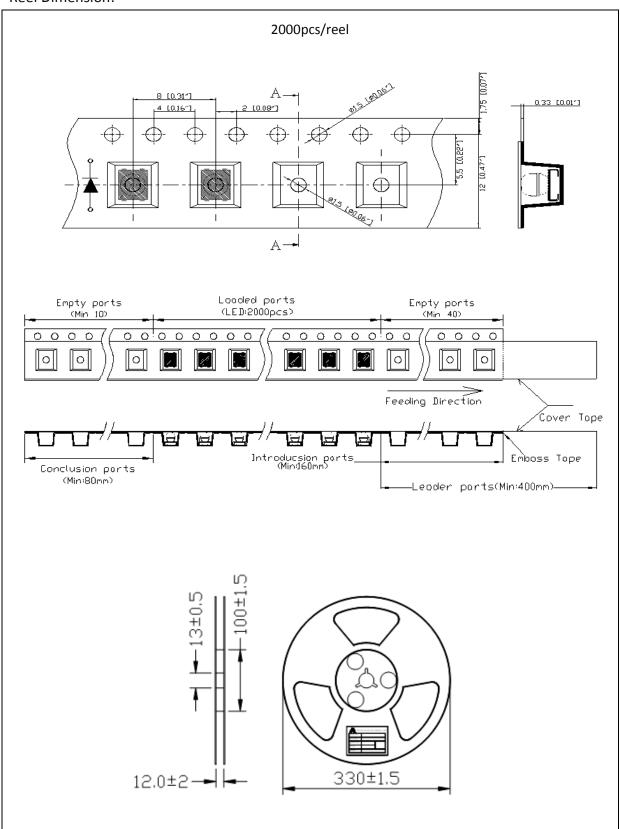
Note:

- 1. Maximum reflow soldering: 1 time.
- 2. Before, during, and after soldering, should not apply stress on the components and PCB board.



PACKING SPECIFICATION:

Reel Dimension:





PRECAUTIONS OF USE:

Storage:

It is recommended to store the products in the following conditions:

- Humidity: 60% R.H. Max.
- Temperature: 5°C~30°C (41°F ~86°F).

Shelf life in sealed bag: 12 month at 5°C~30°C and <60% R.H.

Once the package is opened, the products should be used within a week. Otherwise, they should be kept in a damp-proof box with descanting agent and apply baking at 60°C±5°C for 15hrs before use.

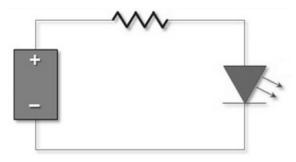
Baking:

It is recommended to bake the LED before soldering if the pack has been unsealed for longer than 24hrs. The suggested baking conditions are as followings:

- 70±3°C x 24hrs and <5%RH, taped / reel package.
- 100±3°C x 2hrs, bulk (loose) package.
- 130±3°C x 30min, bulk (loose) package.

It's normal to see slight color fading of carrier (light yellow) after baking in process.

Testing Circuit:



Must apply resistor(s) for protection (over current proof).

Cleaning:

Use alcohol-based cleaning solvents such as isopropyl alcohol to clean the LED carrier / package. Avoid putting any stress force directly on to the LED lens.

ESD (Electrostatic Discharge):

Static Electricity or power surge will damage the LED. Use of a conductive wrist band or anti-electrosatic glove is recommended when handing the LED all time. All devices, equipment, machinery, work tables, and storage racks must be properly grounded.

In the events of manual working in process, make sure the devices are well protected from ESD at any time.



REVISION RECORD:

Version	Date	Summary of Revision
A1.0	20/05/2014	Datasheet set-up.
A1.1	18/07/2014	Change colour definition from "Amber" to "Red".
A1.2	05/06/2015	Revise part number to N0R09S04.