



PRODUCT DATASHEET



- Ceramic High Power
- ▶ 6868 3.7t Series
- Natural White / Red / Green / Blue










- Package: Ceramic SMT Package with Silicon Lens
- Forward Current: 350/350/350/350mA
- Forward Voltage (typ.): 3.2/2.2/3.4/3.2V
- Luminous Flux (typ.): 95/40/75/20lm@350mA
- Colour: Natural White/Red/Green/Blue
- CCT/Wavelength: 4000K/625/525/455nm
- Viewing angle: 60°
- Materials:
 - Die: InGaN/AlGaInP/InGaN/InGaN
 - Resin: Silicon (Water Clear)
- Operating Temperature: -40~+85°C
- Storage Temperature: -40~+100°C
- Grouping parameters:
 - Forward voltage
 - Luminous flux
 - CCT/Wavelength
- Soldering methods: IR Reflow soldering
- Preconditioning: MSL 3 according to J-STD020
- Packing: 16mm tape with min.100pcs/reel, ø180mm (7")

N0M52S87



APPLICATIONS:

- Decoration Lighting
- Wall Washer
- Spot Light
- Outdoor Lighting
- Mini Projector



CHARACTERISTICS:

Absolute Maximum Characteristics (Ta=25°C)

Parameter	Symbol	Ratings	Unit
Forward Current	lf	350/350/350/350*	mA
Maximum Forward Current	Імах	1000/1000/1000/1000	mA
Pulse Current D=0.01s Duty 1/10	IFP	1200/1200/1200/1200	mA
Reverse Voltage	V _R	-5	V
Reverse Current @5V	IR	10	μΑ
Junction Temperature	Tj	135	°C
Thermal Resistance	R _{TH}	2.5	°C/W
Soldering Temperature	T _{sol}	260	°C
Operating Temperature	T _{OPR}	-40~+85	°C
Storage Temperature	Tstg	-40~+100	°C

1. * In the order of White/Red/Green/Blue.



Parameter	Symbol Values				Unit	Test	
Farameter	Symbol	Min. Typ.		Max.	Onit	Condition	
White - Forward Voltage	VF	2.8	3.2	3.6	V	I⊧=350mA	
White - Luminous Flux	Φv	80	95	110	lm	I _F =350mA	
White – Colour Temperature	ССТ	3470		4330	к	I⊧=350mA	
Red - Forward Voltage	VF	1.8	2.2	2.6	V	I⊧=350mA	
Red - Luminous Flux	Φv	30	40	50	lm	I⊧=350mA	
Red - Wavelength	WP	620		630	nm	I⊧=350mA	
Green - Forward Voltage	VF	3.0	3.4	3.8	V	I⊧=350mA	
Green - Luminous Flux	Φv	60	75	90	lm	I⊧=350mA	
Green - Wavelength	W _P	520		530	nm	I⊧=350mA	
Blue - Forward Voltage	VF	2.8	3.2	3.6	V	I⊧=350mA	
Blue - Luminous Flux	Φv	15	20	25	lm	I⊧=350mA	
Blue - Wavelength	WP	450		460	nm	I⊧=350mA	
Viewing Angle	2 θ 1/2		60		deg	I⊧=350mA	

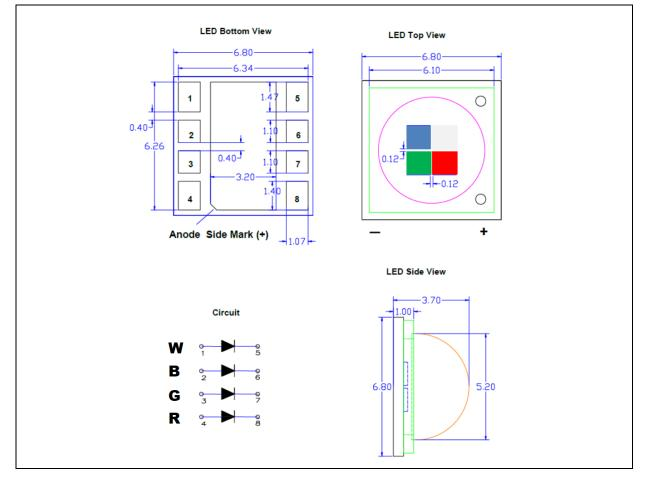
Electrical & Optical Characteristics (Ta=25°C)

1. Luminous intensity (Iv) $\pm 5\%$, Forward Voltage (V_F) $\pm 0.1V$

OUTLINE DIMENSION:

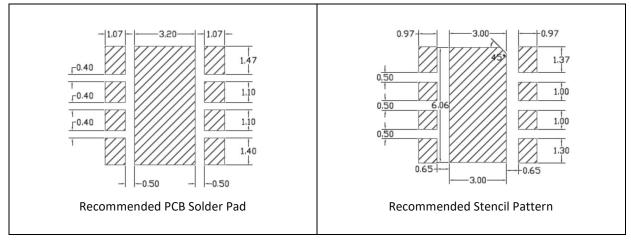


Package Dimension:



- 1. All dimensions are in millimetre (mm).
- 2. Tolerance ±0.1mm, unless otherwise noted.

Recommended Soldering Pad Dimension:



- 1. Dimensions are in millimetre (mm).
- 2. Tolerance ± 0.1 mm with angle tolerance $\pm 0.5^{\circ}$.



BINNING GROUPS:

Code		Min.	Max.	Unit
	NW	2.8	3.6	
	R	1.8	2.6	V
VA	G	3.0	3.8	V
	В	2.8	3.6	

Forward Voltage Classifications (I_F = 350mA):

Luminous Flux Classifications (I_F = 350mA):

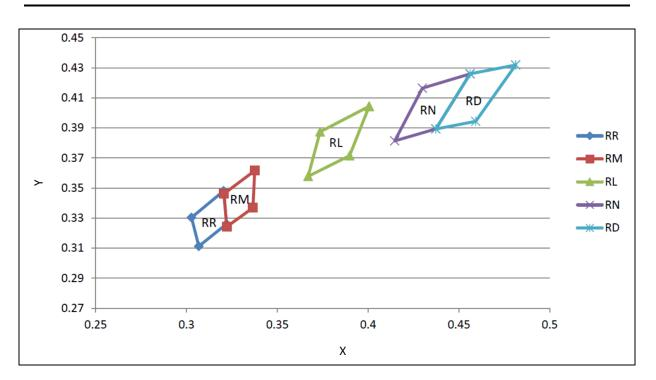
Со	de	Min.	Max.	Unit
	NW	80	110	
	R	30	50	. I
LA	G	60	90	lm
	В	15	25	

CCT/Wavelength Classifications ($I_F = 350 \text{mA}$):

Code		Min.	Max.	Unit
	NW	3470	4330	
NI	R	620	630	K/nm
NL	G	520	530	K/nm
	В	450	460	



CIE CHROMATICITY DIAGRAM:

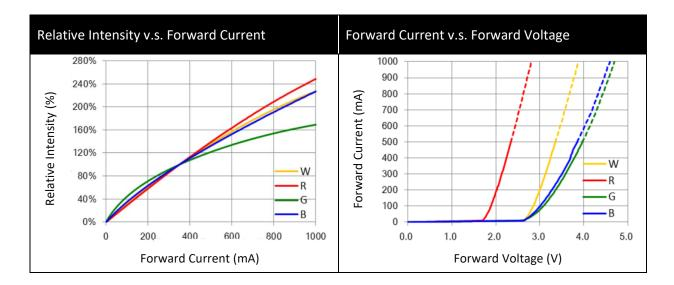


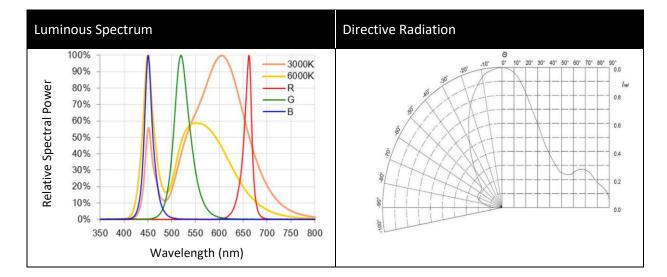
Chromaticity Coordinates Classifications (I_F = 350mA):

	1	1		2	E	3		1
	Х	Y	Х	Y	Х	Y	Х	Υ
RL	0.4006	0.4044	0.3736	0.3874	0.3670	0.3578	0.3898	0.3716



ELECTRO-OPTICAL CHARACTERISTICS:

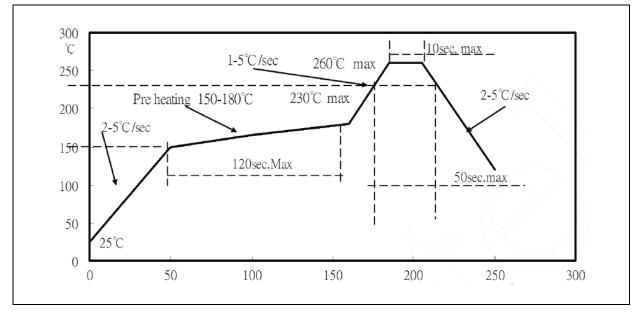






RECOMMENDED SOLDERING PROFILE:

Lead-free Solder:



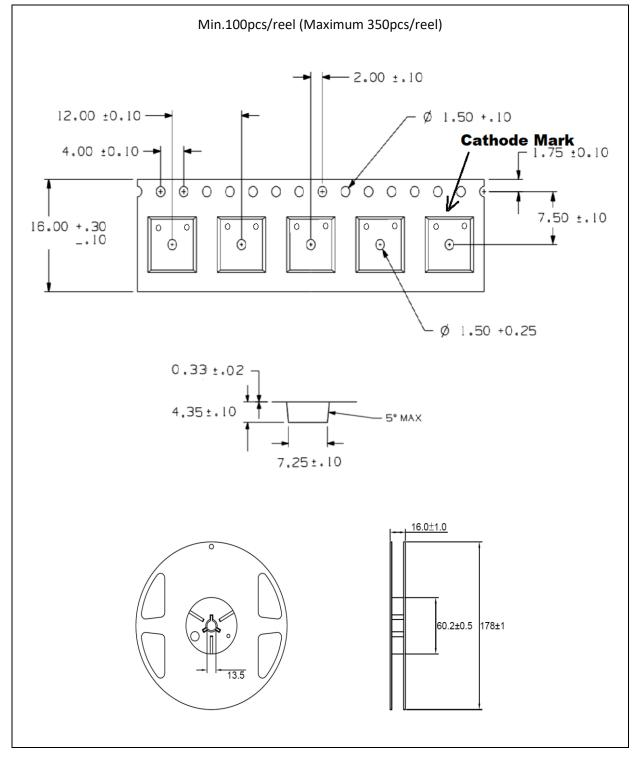
Note:

- 1. Maximum reflow soldering: 3 times.
- 2. The recommended reflow temperature is 240°C. The maximum soldering temperature should be limited to 260°C.
- 3. Before, during, and after soldering, should not apply stress on the components and PCB board.



PACKING SPECIFICATION:

Reel Dimension:



PRECAUTIONS OF USE:



Storage:

It is recommended to store the products in the following conditions:

- Humidity: 60% R.H. Max.
- Temperature: 5°C~30°C (41°F ~86°F).

Shelf life in sealed bag: 12 months at 5°C~30°C and <60% R.H.

Once the package is opened, the products should be used within a week. Otherwise, they should be kept in a damp-proof box with descanting agent <10% R.H. and apply baking before use.

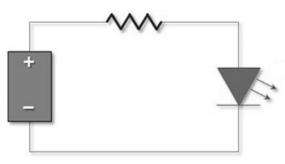
Baking:

It is recommended to bake the LED before soldering if the pack has been unsealed for longer than 24hrs. The suggested baking conditions are as followings:

• 60±3°C x 24hrs and <5%RH, taped / reel package.

It's normal to see slight color fading of carrier (light yellow) after baking in process.

Testing Circuit:



Must apply resistor(s) for protection (over current proof).

Cleaning:

Use alcohol-based cleaning solvents such as isopropyl alcohol to clean the LED carrier / package. Avoid putting any stress force directly on to the LED lens.

ESD (Electrostatic Discharge):

Static Electricity or power surge will damage the LED. Use of a conductive wrist band or anti-electrosatic glove is recommended when handing the LED all time. All devices, equipment, machinery, work tables, and storage racks must be properly grounded.

In the events of manual working in process, make sure the devices are well protected from ESD at any time.



REVISION RECORD:

Version	Date	Summary of Revision
A1.0	17/09/2020	Datasheet set-up.