







Release Date: 26 May 2022 Version: A1.2



PRODUCT DATASHEET



- ► PCB / CHIP LED
- ▶ 0606 (1615) 0.55t
- ► Red / Green / Blue

N0M16S65-5MA



0606 (1615) 0.55t





FEATURES (Red/Green/Blue):

Package: PCB / CHIP Top View Common Anode RGB

Forward Current: 5/5/5mA*

Forward Voltage (typ.): 1.9/1.9/2.8V Luminous Flux (typ.): 42/10/45mcd@5mA

Colour: Red/Green/Blue

CCT/Wavelength: 625/570/465nm Viewing angle: 140/140/140°

Materials:

Resin: Epoxy (Water Clear) Operating Temperature: -40~+85°C Storage Temperature: -40~+100°C

ESD: 1000V (HBM)

Grouping parameters:

Forward voltage

Luminous intensity

Dominant Wavelength

Soldering methods: Reflow soldering

Preconditioning: MSL 2a according to JEDEC

Packing: 8mm tape with Max. 4000pcs/reel, ø180mm (7")

* in order of Red/Green/Blue

0606 (1615) 0.55t

- Switch Light
- 3C Application
- **Decoration Lighting**

APPLICATIONS:

- Signal Lighting
- Display



CHARACTERISTICS:

Absolute Maximum Characteristics (Ta=25°C)

Parameter	Symbol	Ratings	Unit
Forward Current	IF	30/30/25*	mA
Pulse Forward Current (duty 1/10; width 0.1ms)	I _{MAX}	100	mA
Reverse Voltage	V _R	8/8/5	V
Reverse Current @5V	I _R	10/10/10	μΑ
Electrostatic Discharge (HBM)	ESD	1000	V
Junction Temperature	Tj	110	°C
Soldering Temperature	T _{sol}	260	°C
Operating Temperature	Topr	-40~+85	°C
Storage Temperature	T _{STG}	-40~+100	°C

^{1. *} In the order of Red/Green/Blue.



Electrical & Optical Characteristics (Ta=25°C)

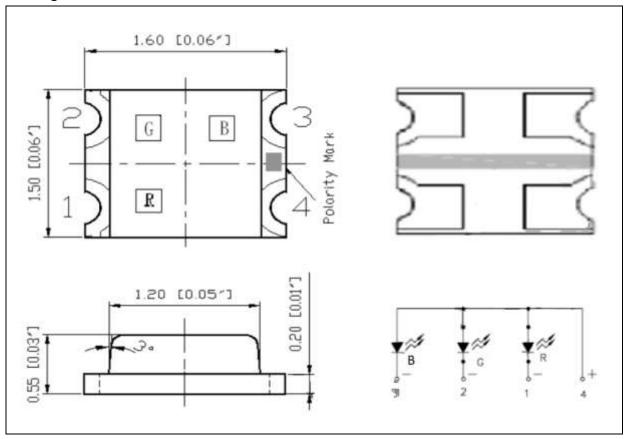
Parameter	Symbol	Values			Unit	Test
raiailletei	Зуппол	Min.	Тур.	Max.	Offic	Condition
Red - Forward Voltage	VF	1.6	1.9	2.5	V	I⊧=5mA
Red - Luminous Intensity	I _V	32	42	63	mcd	I _F =5mA
Red - Wavelength	W _D	615		630	nm	I _F =5mA
Green - Forward Voltage	VF	1.6	1.9	2.5	V	I _F =5mA
Green - Luminous Intensity	lv	5	10	16	mcd	I _F =5mA
Green - Wavelength	W _D	567.5		573.5	nm	I _F =5mA
Blue - Forward Voltage	VF	2.5	2.8	3.4	٧	I _F =5mA
Blue - Luminous Intensity	lv	32	45	63	mcd	I _F =5mA
Blue - Wavelength	W _D	462.5		472.5	nm	I _F =5mA
Viewing Angle	2θ _{1/2}		140		deg	I _F =5mA

^{1.} Luminous intensity (Iv) $\pm 10\%$, Forward Voltage (V_F) $\pm 0.1V$, Viewing angle($2\theta_{1/2}$) $\pm 5\%$, Wavelength (λ) ± 1 nm



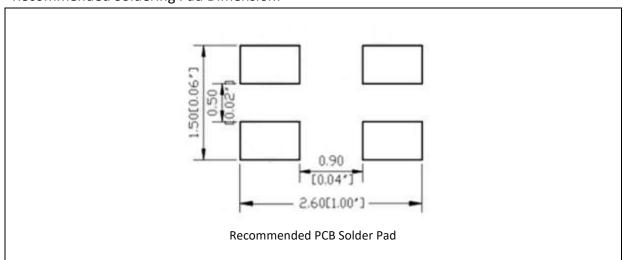
OUTLINE DIMENSION:

Package Dimension:



- 1. All dimensions are in millimetre (mm).
- 2. Tolerance ±0.1mm, unless otherwise noted.

Recommended Soldering Pad Dimension:



- 1. Dimensions are in millimetre (mm).
- 2. Tolerance ±0.1mm with angle tolerance ±0.5°.



BINNING GROUPS:

Forward Voltage Classifications ($I_F = 5mA$):

	Code	Min.	Max.	Unit
	Red	1.6	2.5	
V	Green	1.6	2.5	V
	Blue	2.5	3.4	

Luminous Intensity Classifications ($I_F = 5mA$):

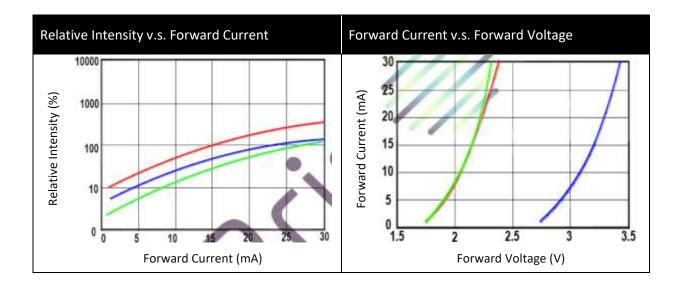
	Code	Min.	Max.	Unit
LR	E	32	40	
	F	40	50	mcd
	G	50	63	
LG	8	5	8	
	9	8	12.5	mcd
	Α	12.5	16	
LB	E	32	40	
	F	40	50	mcd
	G	50	63	

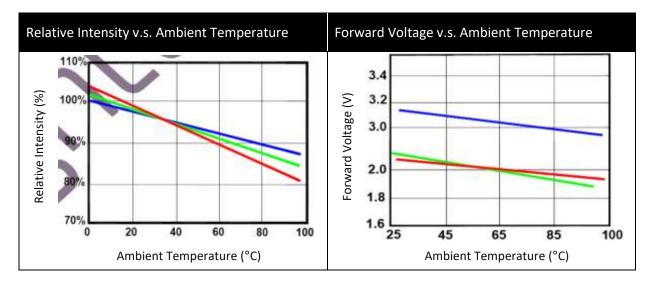
Wavelength Classifications ($I_F = 5mA$):

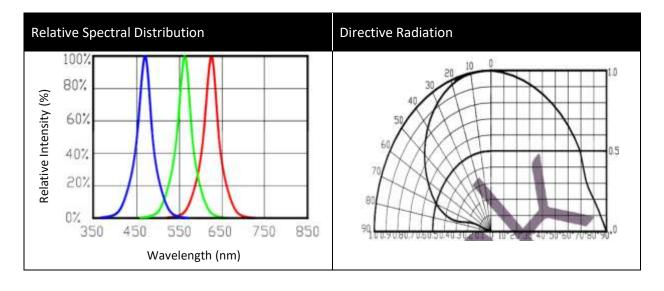
	Code	Min.	Max.	Unit
WR	S	615	620	nm
	Т	620	625	
	U	625	630	
WG	Н	567.5	570.5	nm
	1	570.5	573.5	
WB	F	462.5	465	nm
	G	465	467.5	
	Н	467.5	470	
	I	470	472.5	



ELECTRO-OPTICAL CHARACTERISTICS:



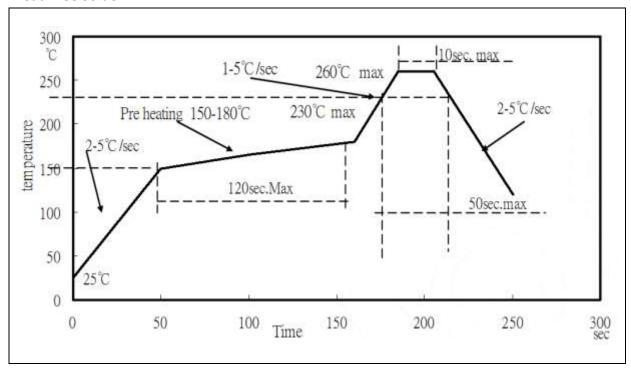






RECOMMENDED SOLDERING PROFILE:

Lead-free Solder:



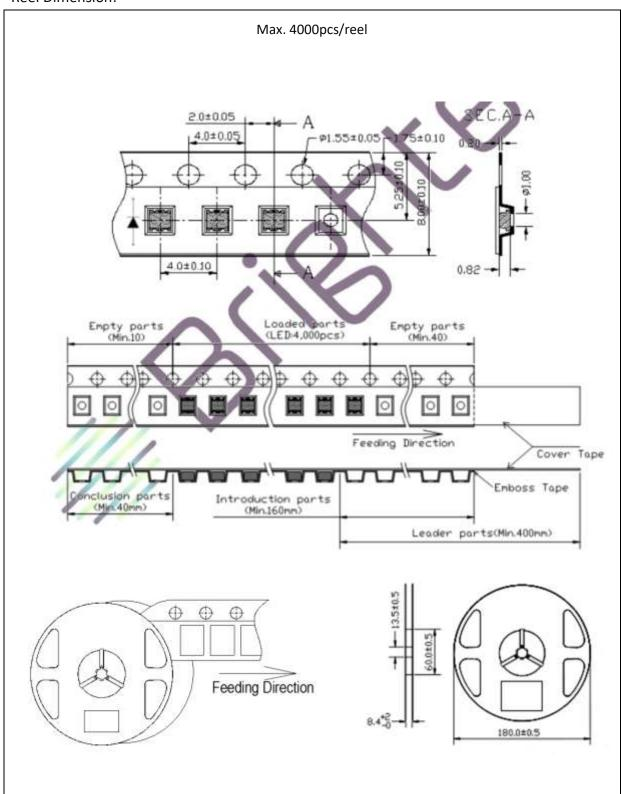
Note:

- 1. Recommended reflow temperature is 240°C; the maximum soldering temperature should be limited to 260°C.
- 2. Maximum reflow soldering: 3 times.
- 3. Before, during, and after soldering, should not apply stress on the components and PCB board.



PACKING SPECIFICATION:

Reel Dimension:





PRECAUTIONS OF USE:

Storage:

It is recommended to store the products in the following conditions:

- Humidity: 60% R.H. Max.
- Temperature: 5°C~30°C (41°F ~86°F).

Shelf life in sealed bag: 12 months at 5°C~30°C and <60% R.H.

Once the package is opened, the products should be used within a week. Otherwise, they should be kept in a damp-proof box with descanting agent <10% R.H. and apply baking before use.

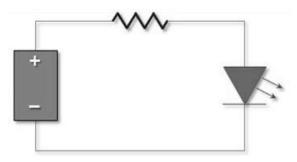
Baking:

It is recommended to bake the LED before soldering if the pack has been unsealed for longer than 24hrs. The suggested baking conditions are as followings:

• 60±3°C x 6hrs and <5%RH, taped / reel package.

It's normal to see slight color fading of carrier (light yellow) after baking in process.

Testing Circuit:



Must apply resistor(s) for protection (over current proof).

Cleaning:

Use alcohol-based cleaning solvents such as isopropyl alcohol to clean the LED carrier / package. Avoid putting any stress force directly on to the LED lens.

ESD (Electrostatic Discharge):

Static Electricity or power surge will damage the LED. Use of a conductive wrist band or anti-electrosatic glove is recommended when handing the LED all time. All devices, equipment, machinery, work tables, and storage racks must be properly grounded.

In the events of manual working in process, make sure the devices are well protected from ESD at any time.



REVISION RECORD:

Version	Date	Summary of Revision
A1.0	20/05/2016	Datasheet set-up.
A1.1	29/11/2017	Update intensity in range.
A1.2	26/05/2022	Add -5MA suffix.