



PRODUCT DATASHEET



- Ceramic High Power
- ► 5252 3.1t Series
- Amber / Red / Green / Blue



5252 3.1t Series



FEATURES (Amber/Red/Green/Blue):

- Package: Ceramic SMT Package with Silicon Lens
- Forward Current: 350/350/350/350mA*
- Forward Voltage (typ.): 2.0/2.0/3.2/3.2V
- Luminous Flux (typ.): 40/40/70/15lm@350mA
- **Colour:** Amber/Red/Green/Blue
- Wavelength: 605/625/525/455nm
- Viewing angle: 125/125/125/125°
- Materials:
 - Die: AlGaInP/AlGaInP/InGaN/InGaN
 - Resin: Silicon (Water Clear)
- **Operating Temperature:** -40~+85°C
- Storage Temperature: -40~+100°C
- ESD: 2000V (HBM: MIL-STD-883 Class 2)
- Grouping parameters:
 - Forward voltage
 - Luminous flux
 - Wavelength
- Soldering methods: IR Reflow soldering
- Preconditioning: MSL 2 according to J-STD020
- Packing: 12mm tape Max. 500pcs/reel, ø180mm (7")

* In the order of Amber/Red/Green/Blue.

NOM15S65

5252 3.1t Series

APPLICATIONS:

- Decoration Lighting
- Wall Washer
- Spot Light
- Outdoor Lighting
- Mini Projector
- Architectural Lighting
- Commercial Lighting



CHARACTERISTICS:

Absolute Maximum Characteristics (Ta=25°C)

Parameter	Symbol	Ratings	Unit
Forward Current	I _F	350/350/350/350*	mA
Maximum Forward Current	I _{MAX}	700/700/700/700	mA
Pulse Current D=0.01s Duty 1/10	I _{FP}	1200/1200/1200/1200	mA
Reverse Voltage	V _R	-5	V
Reverse Current @5V	I _R	10	μΑ
Electrostatic Discharge (HBM)	ESD	2000	V
Junction Temperature	Tj	125	°C
Thermal Resistance	R _{TH}	2.5~4	°C/W
Soldering Temperature	T _{sol}	240	°C
Operating Temperature	T _{OPR}	-40~+85	°C
Storage Temperature	T _{STG}	-40~+100	°C

1. * In the order of Amber/Red/Green/Blue.



Parameter	Symbol	Values			Unit	Test
Farameter	Symbol	Min.	Тур.	Max.	Unit	Condition
Amber - Forward Voltage	V _F	1.8	2.0	2.6	V	I _F =350mA
Amber - Luminous Flux	Φv	30	40	50	lm	I _F =350mA
Amber - Colour Temperature	W _P	600	605	620	nm	I _F =350mA
Red - Forward Voltage	V _F	1.8	2.0	2.6	V	I _F =350mA
Red - Luminous Flux	Φν	30	40	50	lm	I _F =350mA
Red - Wavelength	W _P	620	625	630	nm	I _F =350mA
Green - Forward Voltage	V _F	3.0	3.2	3.8	V	I _F =350mA
Green - Luminous Flux	Φν	60	70	80	lm	I _F =350mA
Green - Wavelength	W _P	520	525	530	nm	I _F =350mA
Blue - Forward Voltage	V _F	2.8	3.2	3.6	V	I _F =350mA
Blue - Luminous Flux	Φν	10	15	20	lm	I _F =350mA
Blue - Wavelength	W _P	450	455	460	nm	I _F =350mA
Viewing Angle	2θ _{1/2}		125		deg	I _F =350mA

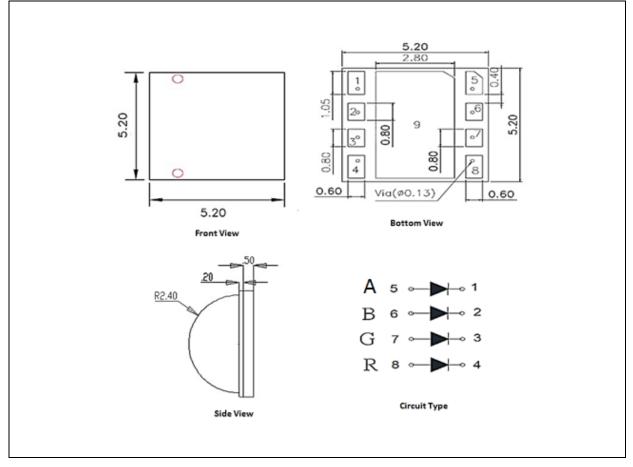
Electrical & Optical Characteristics (Ta=25°C)

1. Luminous intensity (I $_{\rm V}$) ±5%, Forward Voltage (V $_{\rm F}$) ±0.1V



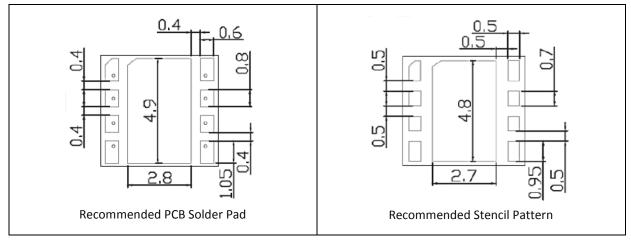
OUTLINE DIMENSION:

Package Dimension:



- 1. All dimensions are in millimetre (mm).
- 2. Tolerance ±0.1mm, unless otherwise noted.

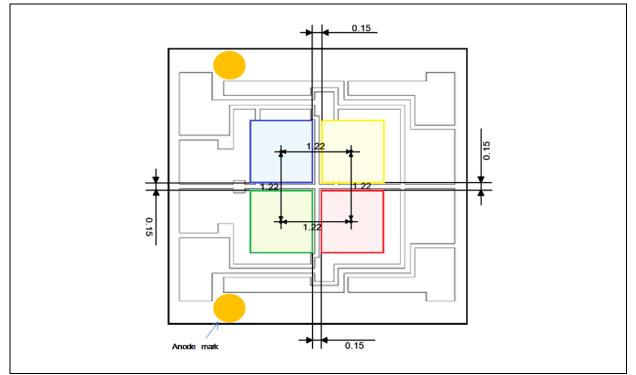
Recommended Soldering Pad Dimension:



- 1. Dimensions are in millimetre (mm).
- 2. Tolerance ± 0.1 mm with angle tolerance $\pm 0.5^{\circ}$.



Die Arrangement:



- 1. All dimensions are in millimetre (mm).
- 2. Tolerance ±0.1mm, unless otherwise noted.



BINNING GROUPS:

Co	de	Min.	Max.	Unit
	A-1	1.8	2.2	
	A-2	2.2	2.6	
	R-1	1.8	2.2	
	R-2	2.2	2.6	V
VA	G-1	3.0	3.4	v
	G-2	3.4	3.8	
	B-1	2.8	3.2	
	B-2	3.2	3.6	

Forward Voltage Classifications (I_F = 350mA):

Luminous Flux Classifications (I_F = 350mA):

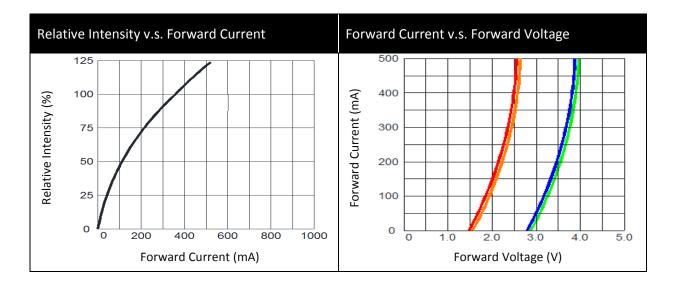
Code		Min.	Max.	Unit
	A-1	30	40	
	A-2	40	50	
	R-1	30	40	lm
LA	R-2	40	50	
	G-1	60	10	1111
	G-2	70	80	
	B-1	10	15	
	B-2	15	20	

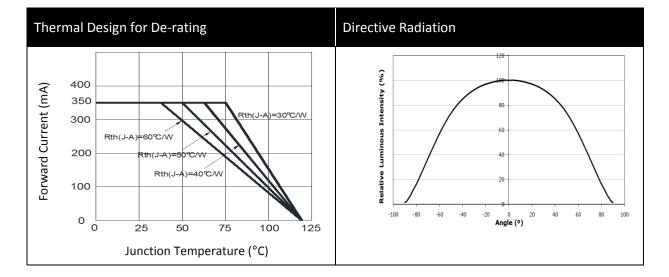
Wavelength Classifications ($I_F = 350 \text{mA}$):

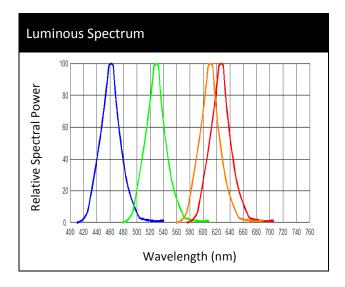
Cc	ode	Min.	Max.	Unit
	A-1	600	605	
	A-2	605	610	
	A-3	610	620	
	R-1	620	625	
CB1	R-2	625	630	nm
	G-1	520	525	
	G-2	525	530	
	B-1	450	455	
	B-2	455	460	



ELECTRO-OPTICAL CHARACTERISTICS:

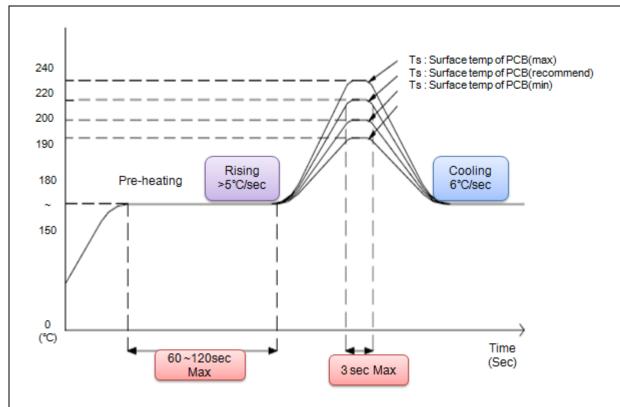








RECOMMENDED SOLDERING PROFILE:



Lead-free Solder:

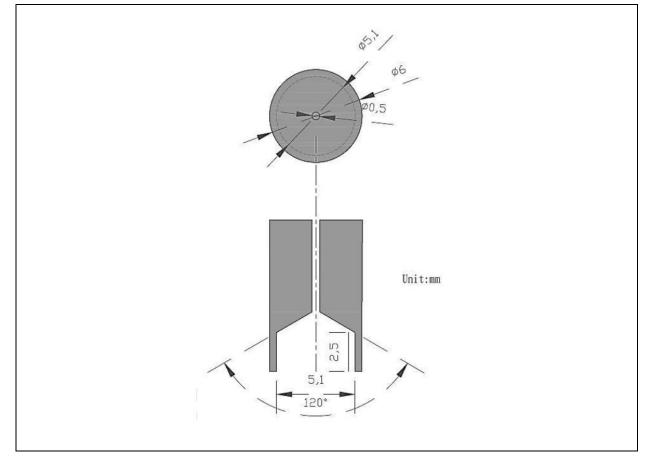
Note:

- 1. Maximum reflow soldering: 3 times.
- 2. The recommended reflow temperature is 230°C. The maximum soldering temperature should be limited to 240°C.
- 3. Before, during, and after soldering, should not apply stress on the components and PCB board.



RECOMMENDED NOZZLE FOR SMT:

Recommended Pick & Place Nozzle:

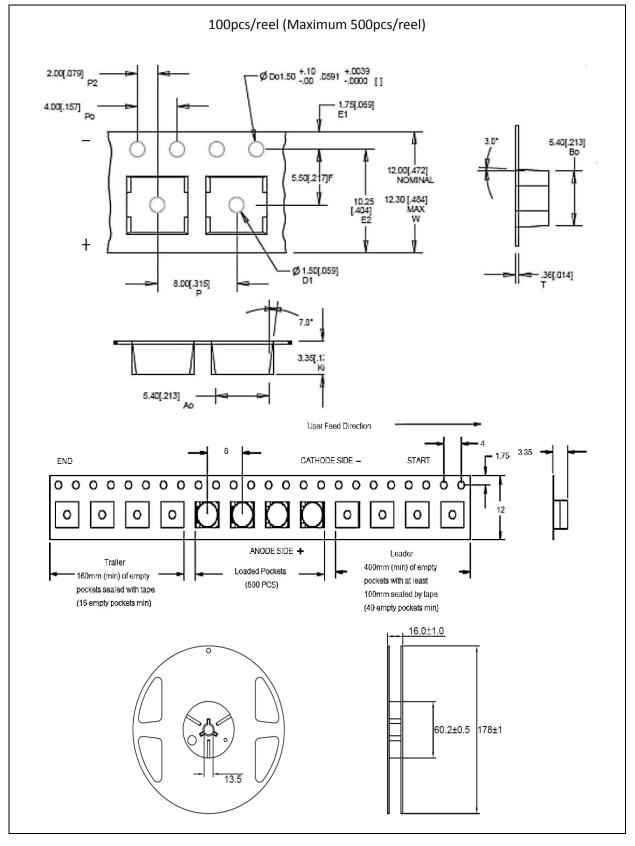


- 1. All dimensions are in millimetre (mm).
- 2. Tolerance ±0.1mm, unless otherwise noted.



PACKING SPECIFICATION:

Reel Dimension:



Copyright © 2007-2016 Brightek (Europe) Limited. All rights reserved. The information in this document is subject to change without notice.

PRECAUTIONS OF USE:



Storage:

It is recommended to store the products in the following conditions:

- Humidity: 60% R.H. Max.
- Temperature: 5°C~30°C (41°F ~86°F).

Shelf life in sealed bag: 12 month at 5°C~30°C and <60% R.H.

Once the package is opened, the products should be used within a week. Otherwise, they should be kept in a damp-proof box with descanting agent and apply baking at 60°C±5°C for 15hrs before use.

Baking:

It is recommended to bake the LED before soldering if the pack has been unsealed for longer than 24hrs. The suggested baking conditions are as followings:

- 70±3°C x 24hrs and <5%RH, taped / reel package.
- 100±3°C x 2hrs, bulk (loose) package.
- 130±3°C x 30min, bulk (loose) package.

It's normal to see slight color fading of carrier (light yellow) after baking in process.

Testing Circuit:



Must apply resistor(s) for protection (over current proof).

Cleaning:

Use alcohol-based cleaning solvents such as isopropyl alcohol to clean the LED carrier / package. Avoid putting any stress force directly on to the LED lens.

ESD (Electrostatic Discharge):

Static Electricity or power surge will damage the LED. Use of a conductive wrist band or anti-electrosatic glove is recommended when handing the LED all time. All devices, equipment, machinery, work tables, and storage racks must be properly grounded.

In the events of manual working in process, make sure the devices are well protected from ESD at any time.



REVISION RECORD:

Version	Date	Summary of Revision
A1.0	08/03/2016	Datasheet set-up.