









PRODUCT DATASHEET



- ► PCB / CHIP LED
- ▶ 0402 (1005) 0.5t
- ► Green (570nm)

N0G26S71



0402 0.5t Series





0402 0.5t Series

APPLICATIONS:

- Backlighting
- Mini Display
- Indication Light
- Switch light
- Dashboard

Package: PCB / CHIP LED Mono Colour Package

Forward Current: 20mA Forward Voltage (typ.): 2.0V

Luminous Intensity (typ.): 30mcd@20mA

Colour: Green Wavelength: 570nm Viewing angle: 140°

Materials:

FEATURES:

Die: AlGaInP/GaAs

Resin: Epoxy (Water Clear) Operating Temperature: -40~+80°C Storage Temperature: -40~+85°C

Grouping parameters:

Forward voltage

Luminous intensity

Dominant wavelength

Soldering methods: Reflow

Preconditioning: acc. to JEDEC Level 3

Packing: 8mm tape with max.5000/reel, ø180mm (7")



CHARACTERISTICS:

Absolute Maximum Characteristics (Ta=25°C)

| Parameter | Symbol | Ratings | Unit |
|------------------------------------|------------------|---------|------|
| Forward Current | l _F | 30 | mA |
| Peak Forward Current Duty 1/8@1KHz | I _{FP} | 125 | mA |
| Reverse Voltage | V _R | 5 | V |
| Reverse Current @5V | I _R | 10 | μΑ |
| Power Dissipation | P _D | 75 | mW |
| Operating Temperature | T _{OPR} | -40~+80 | °C |
| Storage Temperature | T _{STG} | -40~+85 | °C |

Electrical & Optical Characteristics (Ta=25°C)

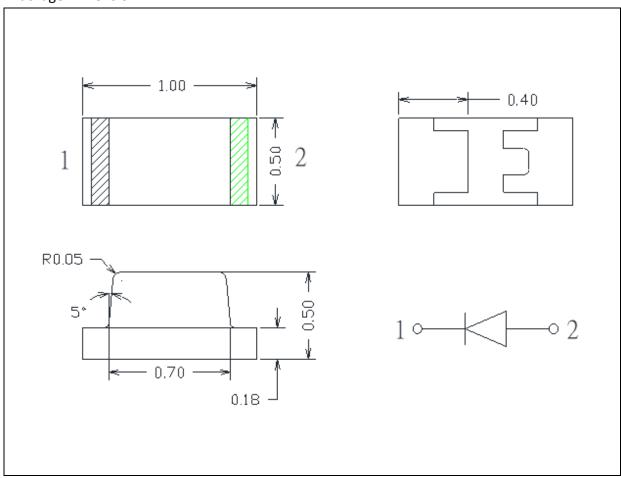
| Parameter | Cumbal | Values | | Linit | Test | |
|---------------------------------|-----------------------|--------|------|-------|------|----------------------|
| Parameter | Symbol | Min. | Тур. | Max. | Unit | Condition |
| Forward Voltage | V _F | 1.7 | 2.0 | 2.5 | V | I _F =20mA |
| Luminous Intensity | I _V | 16 | 30 | 50 | mcd | I _F =20mA |
| Dominant Wavelength | λ_{D} | 565 | 570 | 576 | nm | I _F =20mA |
| Peak Wavelength | $\lambda_{	extsf{P}}$ | | 576 | | nm | I _F =20mA |
| Spectral Line Half Bandwidth | Δλ | | 17 | | nm | I _F =20mA |
| Viewing Angle | 2θ _{1/2} | | 140 | | deg | I _F =20mA |

^{1.} Luminous intensity (I $_{V}$) ±15%, Forward Voltage (V $_{F}$) ±0.1V



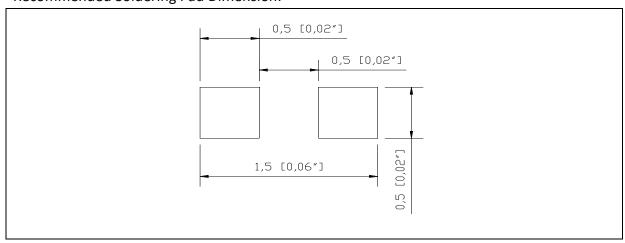
OUTLINE DIMENSION:

Package Dimension:



- 1. All dimensions are in millimetre (mm).
- 2. Tolerance ±0.2mm, unless otherwise noted.

Recommended Soldering Pad Dimension:



- 1. Dimensions are in millimetre (mm).
- 2. Tolerance ±0.1mm with angle tolerance ±0.5°.



BINNING GROUPS:

Forward Voltage Classifications ($I_F = 20mA$):

| Code | Min. | Max. | Unit |
|------|------|------|------|
| | 1.7 | 2.5 | V |

Luminous Intensity Classifications (I_F = 20mA):

| Code | Min. | Max. | Unit |
|------|------|------|------|
| В | 16 | 20 | |
| С | 20 | 25 | |
| D | 25 | 32 | mcd |
| E | 32 | 40 | |
| F | 40 | 50 | |

Dominant Wavelength Classifications (I_F = 20mA):

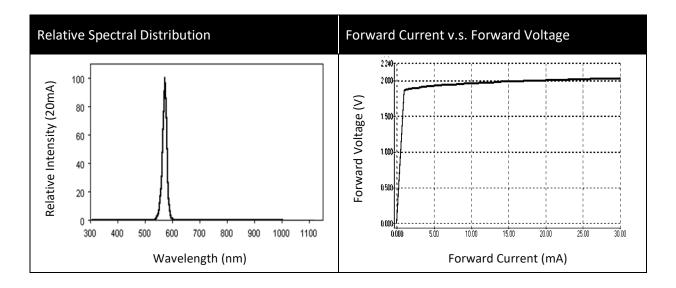
| Code | Min. | Max. | Unit |
|------|------|------|------|
| h | 565 | 568 | |
| i | 568 | 572 | nm |
| j | 572 | 576 | |

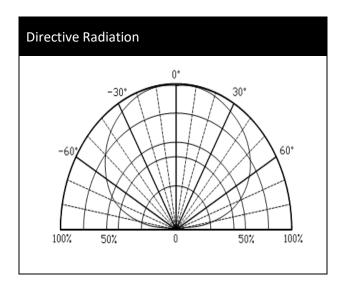
Example Group Name on Label:

• □Di20 = □ (1.7~2.5V) ► D (25~32mcd) ► i (568~572nm) ► 20 (IF=20mA)



ELECTRO-OPTICAL CHARACTERISTICS:

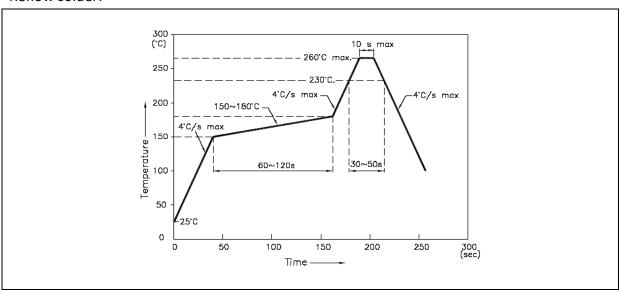






RECOMMENDED SOLDERING PROFILE:

Reflow solder:



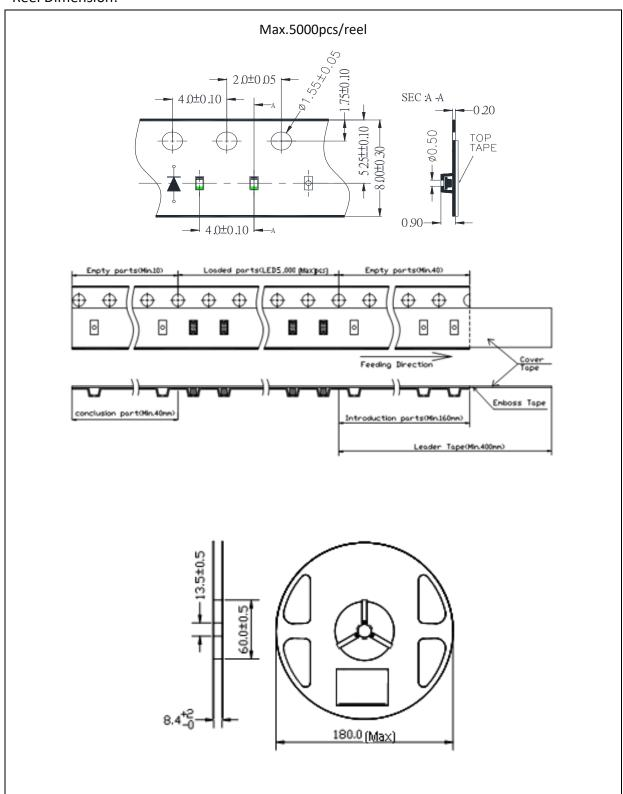
Note:

- 1. Recommend reflow temperature 245°C. The maximum soldering temperature should be limited to 260°C
- 2. Maximum reflow soldering: 2 times.
- 3. Before, during, and after soldering, should not apply stress on the components and PCB board.



PACKING SPECIFICATION:

Reel Dimension:





PRECAUTIONS OF USE:

Storage:

It is recommended to store the products in the following conditions:

- Humidity: 60% R.H. Max.
- Temperature: 5°C~30°C (41°F ~86°F).

Shelf life in sealed bag: 12 months at 5°C~30°C and <60% R.H.

Once the package is opened, the products should be used within a week. Otherwise, they should be kept in a damp-proof box with descanting agent and apply baking.

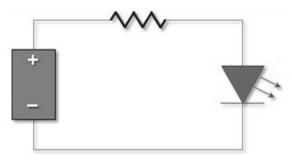
Baking:

It is recommended to bake the LED before soldering if the pack has been unsealed for longer than 24hrs. The suggested baking conditions are as followings:

• 60±3°C x 24hrs and <5%RH, taped / reel package.

It's normal to see slight color fading of carrier (light yellow) after baking in process.

Testing Circuit:



Must apply resistor(s) for protection (over current proof).

Cleaning:

Use alcohol-based cleaning solvents such as isopropyl alcohol to clean the LED carrier / package. Avoid putting any stress force directly on to the LED lens.

ESD (Electrostatic Discharge):

Static Electricity or power surge will damage the LED. Use of a conductive wrist band or anti-electrosatic glove is recommended when handing the LED all time. All devices, equipment, machinery, work tables, and storage racks must be properly grounded.

In the events of manual working in process, make sure the devices are well protected from ESD at any time.



REVISION RECORD:

| Version | Date | Summary of Revision |
|---------|------------|--------------------------------------|
| A1.0 | 25/04/2016 | Datasheet set-up. |
| A1.1 | 28/01/2019 | Revise drawing and baking condition. |
| A1.2 | 12/12/2019 | Revise bin coding. |