













- ► PLCC4 Top View SMD
- ➤ 3528+Lens Series
- ► True Green (525nm)

N0G08S48 (13" reel) N0G08S48SR (7" reel)



# 3528+Lens Series





# **FEATURES:**

- Package: PLCC4 Top View White SMT Package with Lens
- Forward Current: 20mA Forward Voltage (typ.): 3.3V
- Luminous Intensity (typ.): 4200mcd@20mA
- Colour: True Green
- Dominant Wavelength (typ.): 525nm
- Viewing angle: 30°
- **Materials:** 
  - Die: InGaN
  - Resin: Epoxy (Water Clear)
  - L/F Finish: Ag Plated
- Operating Temperature: -40~+80°C
- Storage Temperature: -40~+85°C
- **Grouping parameters:** 
  - Forward voltage
  - Luminous intensity
  - **Dominant Wavelength**
- Soldering methods: Reflow soldering
- Preconditioning: acc. to JEDEC Level 3
- Packing: 12mm tape with max.2000pcs/reel, ø330mm (13") or max.600pcs/reel ø180mm (7")

# **APPLICATIONS:**

3528 + Lens Series

- **LED Display**
- Indicator
- Traffic Display
- **Decoration Lighting**



## **CHARACTERISTICS:**

# Absolute Maximum Characteristics (Ta=25°C)

Parameter	Symbol	Ratings	Unit
Forward Current	I <sub>F</sub>	30	mA
Peak Forward Current Duty 1/8@1KHz	I <sub>FP</sub>	125	mA
Reverse Voltage	VR	5	V
Reverse Current @5V	I <sub>R</sub>	10	μΑ
Power Dissipation	P <sub>D</sub>	111	mW
Operating Temperature	TOPR	-40~+80	°C
Storage Temperature	$T_{STG}$	-40~+85	°C

# Electrical & Optical Characteristics (Ta=25°C)

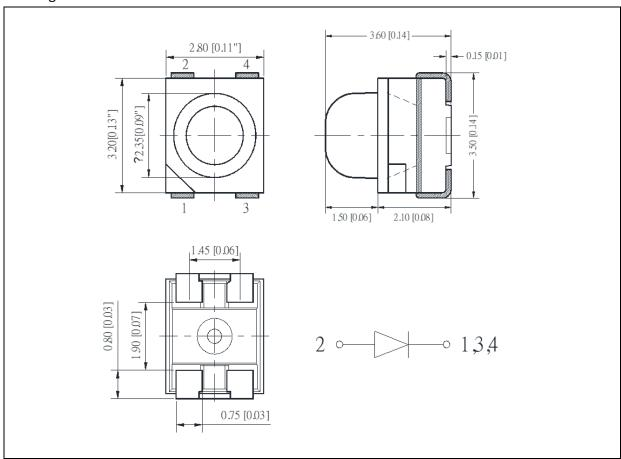
Parameter Symbol		Values			Unit	Test
Parameter	Зуппоп	Min.	Тур.	Max.	Offic	Condition
Forward Voltage	$V_{F}$	2.8	3.3	3.7	V	I <sub>F</sub> =20mA
Luminous Intensity	lv	3200	4200	8800	mcd	I <sub>F</sub> =20mA
Dominant Wavelength	$\lambda_{D}$	520	525	530	nm	I <sub>F</sub> =20mA
Peak Wavelength	$\lambda_{P}$		520		nm	I <sub>F</sub> =20mA
Spectral Half Bandwidth	Δλ		35		nm	I <sub>F</sub> =20mA
Viewing Angle	2θ <sub>1/2</sub>		30		deg	I <sub>F</sub> =20mA

<sup>1.</sup> Luminous intensity (Iv)  $\pm 15\%$ , Forward Voltage (V<sub>F</sub>)  $\pm 0.1V$ , Viewing angle( $2\theta_{1/2}$ )  $\pm 5\%$ 



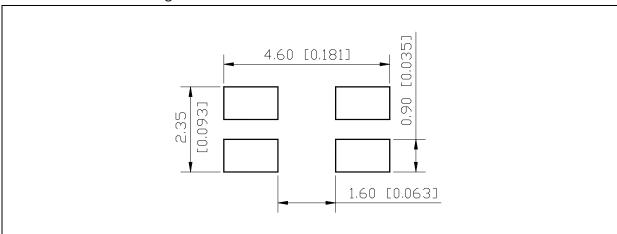
#### **OUTLINE DIMENSION:**

## Package Dimension:



- 1. All dimensions are in millimetre (mm).
- 2. Tolerance ±0.2mm, unless otherwise noted.

## **Recommended Soldering Pad Dimension:**



- 1. Dimensions are in millimetre (mm).
- 2. Tolerance ±0.1mm with angle tolerance ±0.5°.



## **BINNING GROUPS:**

# Forward Voltage Classifications ( $I_F = 20mA$ ):

Code	Min.	Max.	Unit
f	2.8	3.1	
g	3.1	3.4	V
h	3.4	3.7	

# Luminous Intensity Classifications (IF = 20mA):

Code	Min.	Max.	Unit
Υ	3200	4000	
Z	4000	5200	
а	5200	6800	mcd
b	6800	8800	

# Dominant Wavelength Classifications (IF = 20mA):

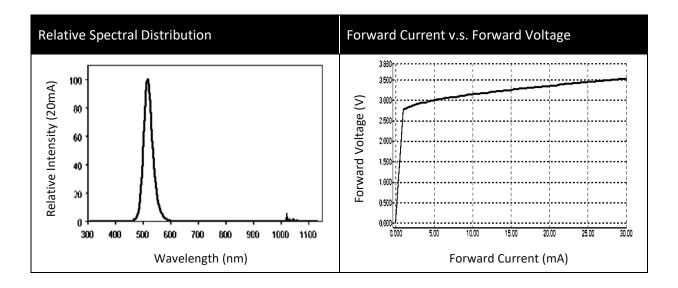
Code	Min.	Max.	Unit
U	520	522.5	
V	522.5	525	
W	525	527.5	nm
X	527.5	530	

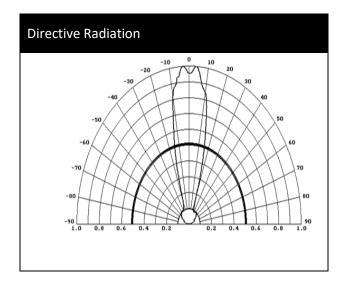
## Example Group Name on Label:

• gZW 20 = g (3.1~3.4V) ► Z (4000~5200mcd) ► W (525~527.5nm) ► 20 (IF=20mA)



## **ELECTRO-OPTICAL CHARACTERISTICS:**

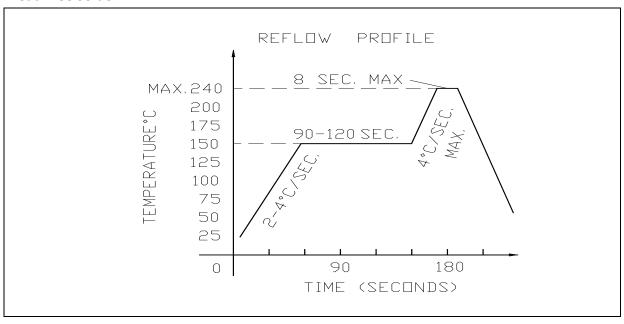






## **RECOMMENDED SOLDERING PROFILE:**

#### Lead-free Solder:



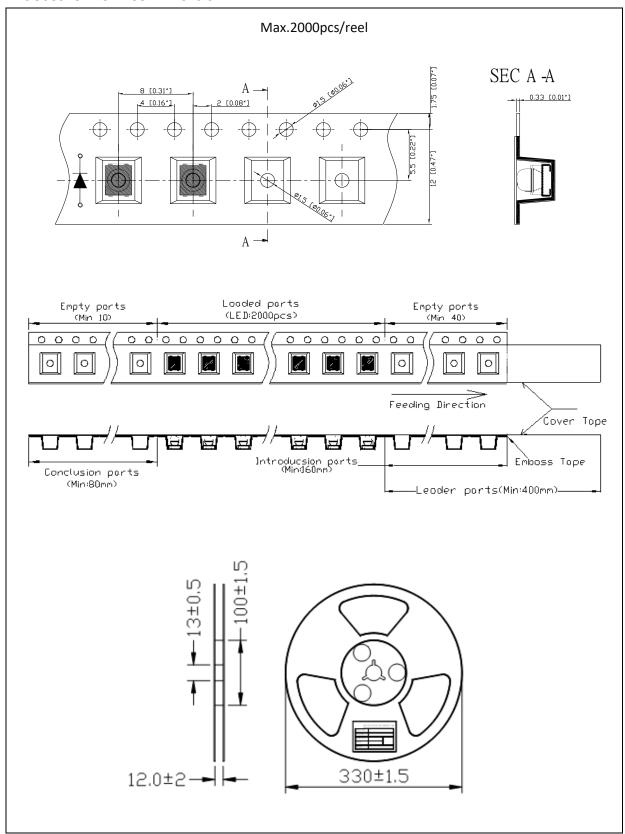
#### Note:

- 1. Maximum reflow soldering: 1 time.
- 2. Maximum soldering temperature is 240°C.
- 3. Before, during, and after soldering, should not apply stress on the components and PCB board.



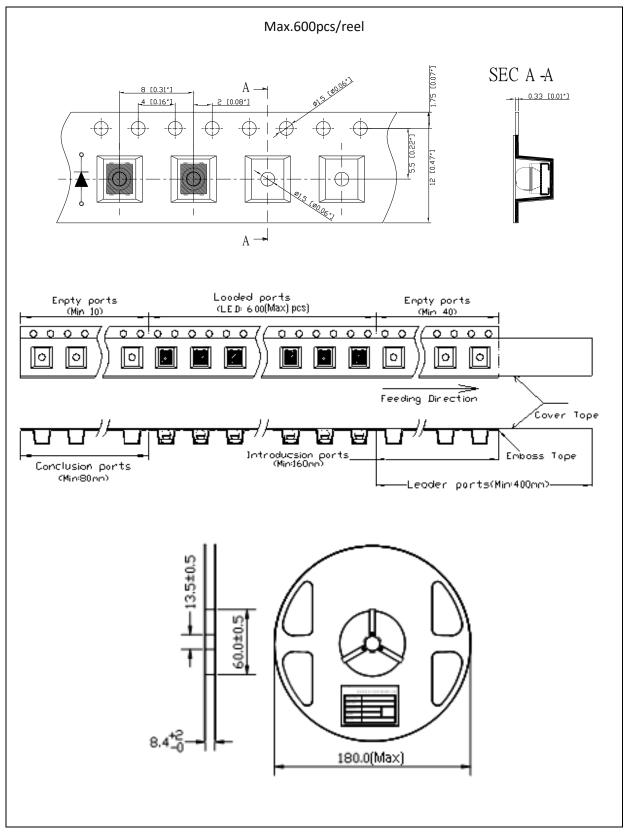
#### **PACKING SPECIFICATION:**

#### N0G08S48 - 13" Reel Dimension:





## N0G08S48SR - 7" Reel Dimension:





#### **PRECAUTIONS OF USE:**

#### Storage:

It is recommended to store the products in the following conditions:

- Humidity: 60% R.H. Max.
- Temperature: 5°C~30°C (41°F ~86°F).

Shelf life in sealed bag: 12 month at 5°C~30°C and <60% R.H.

Once the package is opened, the products should be used within a week. Otherwise, they should be kept in a damp-proof box with descanting agent <10% R.H. and apply baking before use.

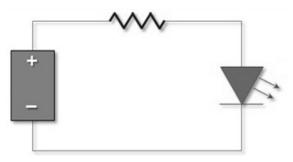
#### Baking:

It is recommended to bake the LED before soldering if the pack has been unsealed for longer than 24hrs. The suggested baking conditions are as followings:

• 60±3°C x 24hrs and <5%RH, taped / reel package.

It's normal to see slight color fading of carrier (light yellow) after baking in process.

#### **Testing Circuit:**



Must apply resistor(s) for protection (over current proof).

#### Cleaning:

Use alcohol-based cleaning solvents such as isopropyl alcohol to clean the LED carrier / package. Avoid putting any stress force directly on to the LED lens.

# ESD (Electrostatic Discharge):

Static Electricity or power surge will damage the LED. Use of a conductive wrist band or anti-electrosatic glove is recommended when handing the LED all time. All devices, equipment, machinery, work tables, and storage racks must be properly grounded.

In the events of manual working in process, make sure the devices are well protected from ESD at any time.



# **REVISION RECORD:**

Version	Date	Summary of Revision
A1.0	11/12/2018	Datasheet set-up.
A1.1	08/07/2021	New datasheet format.