









PRODUCT DATASHEET



- ► PLCC2 SMD
- ➤ 3528 1.9t Series
- ► Green (570nm)

N0G05S74











3528 1.9t Series

FEATURES:

Package: PLCC2 Top View SMT Package

Forward Current: 20mA Forward Voltage (typ.): 1.9V

Luminous Intensity (typ.): 90mcd@20mA

Colour: Green

Wavelength: 567.5~576.5nm

Viewing angle: 120°

Materials:

Resin: Silicon (Water Clear)

L/T Finish: Ag plated

Operating Temperature: -40~+80°C

Storage Temperature: -40~+100°C

ESD (HBM): 2kV

Grouping parameters:

Forward voltage

Luminous intensity

Dominant Wavelength

Soldering methods: IR Reflow

MSL: acc. to JEDEC Level 2a (J-STD20D)

Packing: 8mm tape with max.2000/reel, ø180mm (7")

APPLICATIONS:

- Automotive
- **Decorative Lighting**
- Indicator
- Backlighting
- Dashboard
- Display
- Information Board
- Light Strip



CHARACTERISTICS:

Absolute Maximum Characteristics (Ta=25°C)

Parameter	Symbol	Ratings	Unit
Forward Current	l _F	30	mA
Pulse Forward Current Duty 1/10, width 0.1mS	lpf	100	mA
Reverse Voltage	V_R	8	V
Reverse Current @8V	I _R	10	μΑ
Junction Temperature	Tj	110	°C
Electrostatics Discharge (HBM)	ESD	2000	V
Operating Temperature	T_OPR	-40~+80	°C
Storage Temperature	T _{STG}	-40~+100	°C
Soldering Temperature	T _{SD}	260	°C

Electrical & Optical Characteristics (Ta=25°C)

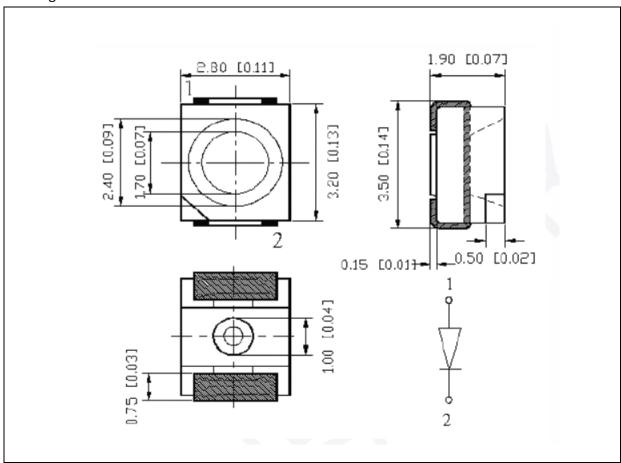
Parameter	Symbol	Values			Unit	Test
Parameter	Зуппол	Min.	Тур.	Max.	Offic	Condition
Forward Voltage	V_{F}	1.7	1.9	2.4	V	I _F =20mA
Luminous Intensity	I _V	55	90		mcd	I _F =20mA
Dominant Wavelength	λD	567.5		576.5	nm	I _F =20mA
Viewing Angle	2θ _{1/2}		120		deg	I _F =20mA

 $^{1. \}quad \text{Luminous intensity (I$_{V}$) $\pm 10\%$, Forward Voltage (V$_{F}$) ± 0.1V, Viewing angle ($2\theta_{1/2}$) $\pm 5\%$, Wavelength ± 1nm}$



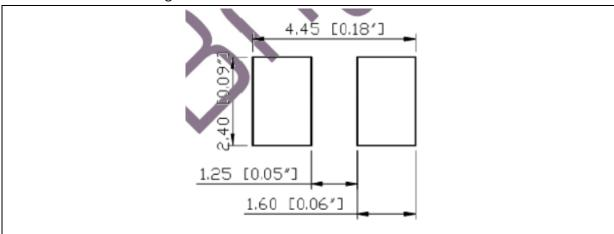
OUTLINE DIMENSION:

Package Dimension:



- 1. All dimensions are in millimetre (mm).
- 2. Tolerance ±0.2mm, unless otherwise noted.

Recommended Soldering Pad Dimension:



- 1. Dimensions are in millimetre (mm).
- 2. Tolerance ±0.1mm with angle tolerance ±0.5°.



BINNING GROUPS:

Forward Voltage Classifications (I_F = 20mA):

Code	Min. Max.		Unit
А	1.7	1.8	
В	1.8	1.9	
С	1.9	2.0	
D	2.0	2.1	V
E	2.1	2.2	
F	2.2	2.3	
G	2.3	2.4	

Luminous Intensity Classifications (I_F = 20mA):

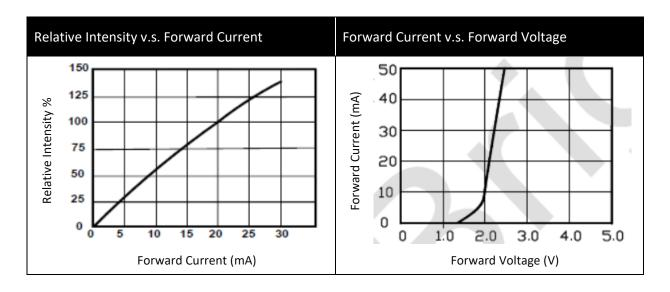
Code	Min.	Max.	Unit
4	55	70	
5	70	90	mad
6	90	120	mcd
7	120	160	

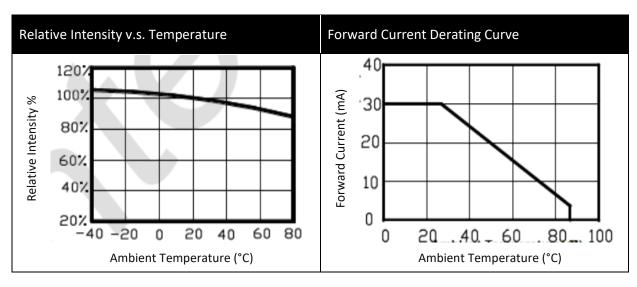
Dominant Wavelength Classifications (IF = 20mA):

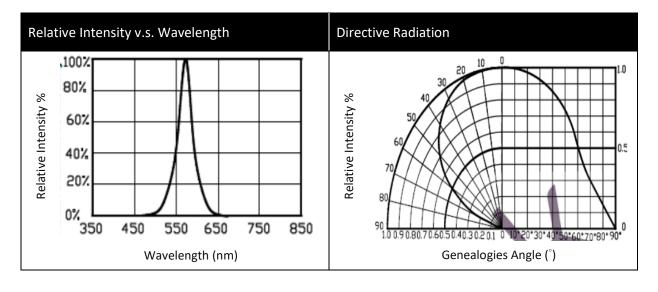
Code	Min.	Max.	Unit
G	567.5	570.5	
Н	570.5	573.5	nm
I	573.5	576.3	



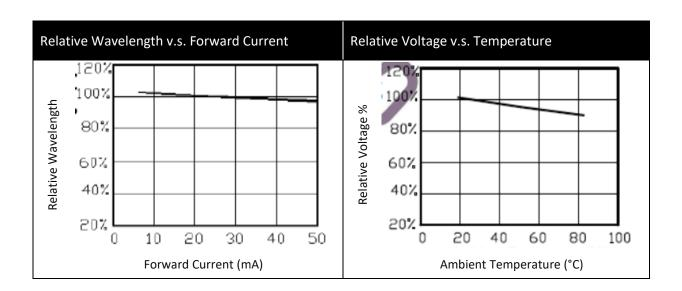
ELECTRO-OPTICAL CHARACTERISTICS:







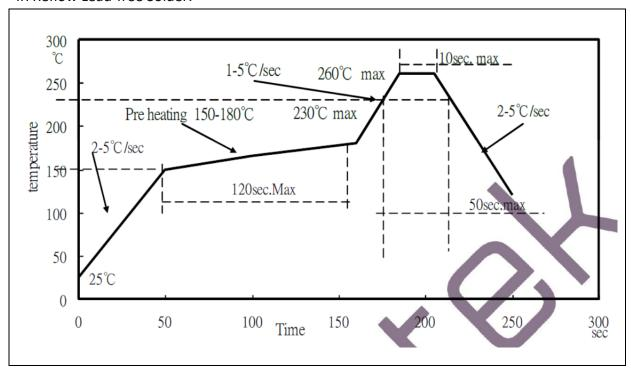






RECOMMENDED SOLDERING PROFILE:

IR Reflow Lead-free Solder:



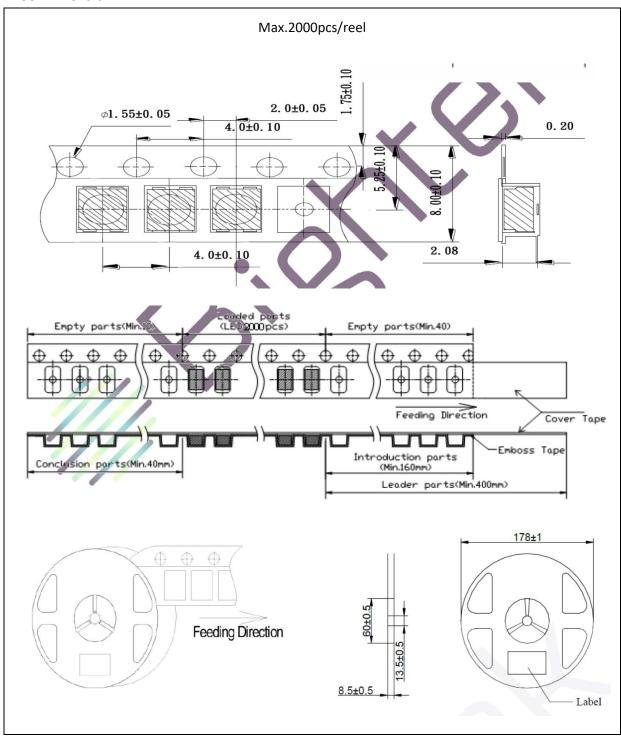
Note:

- 1. Maximum reflow soldering: 3 times.
- 2. Recommended reflow temperature 240°C. The maximum soldering temperature should be limited to 260°C.
- 3. Before, during, and after soldering, should not apply stress on the components and PCB board.



PACKING SPECIFICATION:

Reel Dimension:





PRECAUTIONS OF USE:

Storage:

It is recommended to store the products in the following conditions:

- Humidity: 60% R.H. Max.
- Temperature: 5°C~30°C (41°F ~86°F).

Shelf life in sealed bag: 12 months at 5°C~30°C and <60% R.H.

Once the package is opened, the products should be used within a week. Otherwise, they should be kept in a damp-proof box with descanting agent <10% R.H. and apply baking before use.

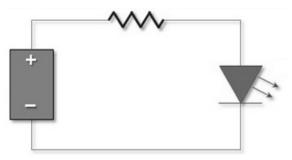
Baking:

It is recommended to bake the LED before soldering if the pack has been unsealed for longer than 24hrs. The suggested baking conditions are as followings:

• 60±3°C x 6hrs and <5%RH, for reel package.

It's normal to see slight color fading of carrier (light yellow) after baking in process.

Testing Circuit:



Must apply resistor(s) for protection (over current proof).

Cleaning:

Use alcohol-based cleaning solvents such as isopropyl alcohol to clean the LED carrier / package. Avoid putting any stress force directly on to the LED lens.

ESD (Electrostatic Discharge):

Static Electricity or power surge will damage the LED. Use of a conductive wrist band or anti-electrosatic glove is recommended when handing the LED all time. All devices, equipment, machinery, work tables, and storage racks must be properly grounded.

In the events of manual working in process, make sure the devices are well protected from ESD at any time.



REVISION RECORD:

Version	Date	Summary of Revision
A1.0	20/05/2016	Datasheet set-up.
A1.1	04/06/2022	New datasheet format.