









Release Date: 08 May 2015 Version: A1.0





- ► PTH Lamp
- ▶ 3mm Round
- ► Green (570nm)

NOGOOL44 (Bulk) N0G00L44T (Taping)



3mm Round Lamp compliant





3 mm Round Lamp

APPLICATIONS:

- Indicator
- Signal
- 3C Application

FEATURES:

- Package: PTH Lamp 3mm Round
- Forward Current: 20mA Forward Voltage (typ.): 2.2V
- Luminous Intensity (typ.): 35mcd@20mA
- Colour: Green Wavelength: 670nm
- Viewing angle: 50°
- **Materials:**
 - Die: GaP
 - Resin: Epoxy (Green Diffused) Operating Temperature: -40~+85°C
- Storage Temperature: -40~+100°C
- **Grouping parameters:**
 - Forward voltage
 - Luminous intensity
 - Wavelength
- Soldering methods: Hand; Reflow soldering
- Preconditioning: acc. to JEDEC Level 3
- Packing: 1000pcs/Bulk; 2000pcs/Taping



CHARACTERISTICS:

Absolute Maximum Characteristics (Ta=25°C)

Parameter	Symbol	Ratings	Unit
Forward Current	I _F	30	mA
Peak Forward Current Duty 1/10@1KHz	I _{FP}	100	mA
Reverse Current @5V	I _R	10	μΑ
Power Dissipation	PD	85	mW
Operating Temperature	T_OPR	-40~+85	°C
Storage Temperature	T _{STG}	-40~+100	°C

Electrical & Optical Characteristics (Ta=25°C)

Darameter	Cumbal	Values			Unit	Test
Parameter	Symbol	Min.	Тур.	Max.	Unit	Condition
Forward Voltage	V_{F}	1.9	2.2	2.6	V	I _F =20mA
Luminous Intensity	I _V	20	35	50	mcd	I _F =20mA
Dominant Wavelength	$\lambda_{\scriptscriptstyle D}$		570		nm	I _F =20mA
Peak Wavelength	λ_{P}		568		nm	I _F =20mA
Spectral Line Half Bandwidth	Δλ		30		nm	I _F =20mA
Viewing Angle	2θ _{1/2}		50		deg	I _F =20mA

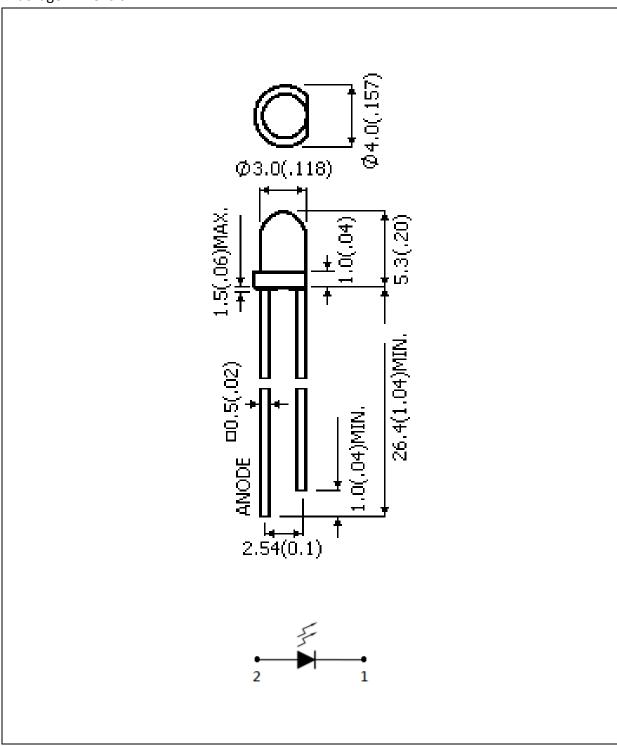
^{1.} Luminous intensity (I_V) ±15%, Forward Voltage (V_F) ±0.1V, Viewing angle(2 $\theta_{1/2}$) ±5%

^{2.} IS standard testing



OUTLINE DIMENSION:

Package Dimension:



- 1. All dimensions are in millimetre (mm).
- 2. Tolerance ±0.2mm, unless otherwise noted.



BINNING GROUPS:

Forward Voltage Classifications (I_F = 20mA):

Code	Min.	Max.	Unit
V	1.9	2.6	V

Luminous Intensity Classifications (I_F = 20mA):

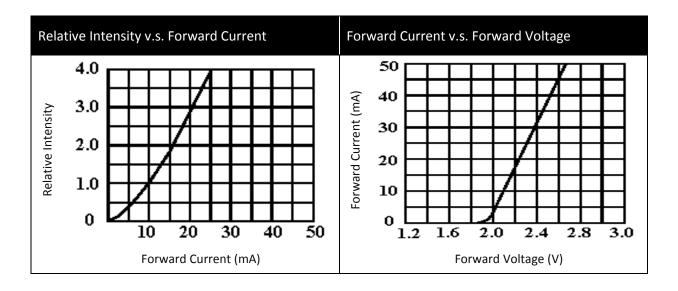
Code	Min.	Max.	Unit
L35	20	50	mcd

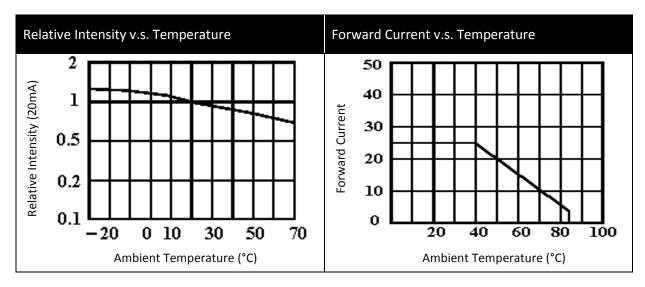
Wavelength Classifications ($I_F = 20 \text{mA}$):

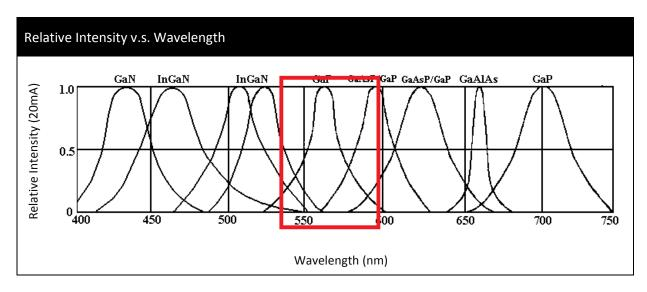
Code	Min.	Max.	Unit
G1	560	570	200
G2	570	580	nm



ELECTRO-OPTICAL CHARACTERISTICS (RED):







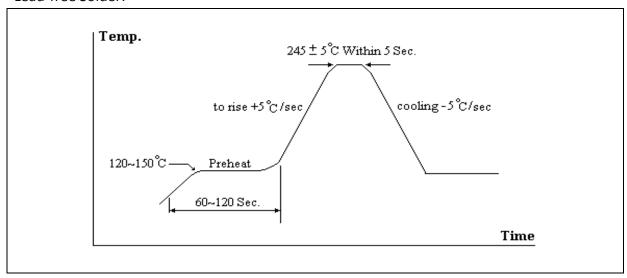


RECOMMENDED SOLDERING PROFILE:

Hand Solder (Solder Iron):

- Temperature at tip of iron: 300°C Max. (25W Max.).
- Soldering Time: 3 seconds ± 1 sec.
- Maximum reflow soldering: 1 time.

Lead-free Solder:



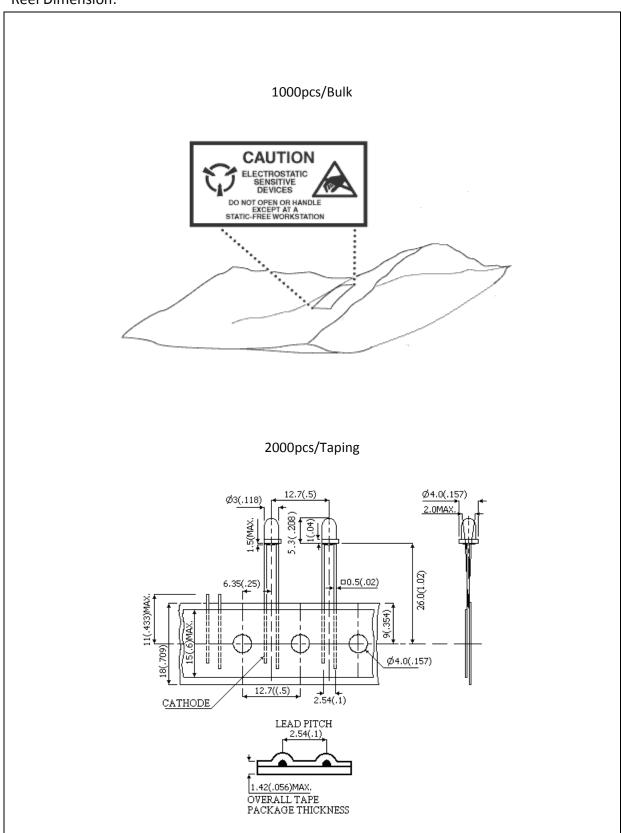
Note:

- 1. Maximum reflow soldering: 1 time.
- 2. Before, during, and after soldering, should not apply stress on the components and PCB board.



PACKING SPECIFICATION:

Reel Dimension:





PRECAUTIONS OF USE:

Storage:

It is recommended to store the products in the following conditions:

- Humidity: 60% R.H. Max.
- Temperature: 5°C~30°C (41°F ~86°F).

Shelf life in sealed bag: 12 month at 5°C~30°C and <60% R.H.

Once the package is opened, the products should be used within a week. Otherwise, they should be kept in a damp-proof box with descanting agent and apply baking at 60°C±5°C for 15hrs before use.

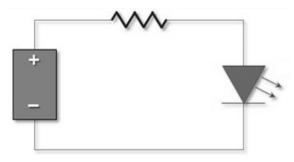
Baking:

It is recommended to bake the LED before soldering if the pack has been unsealed for longer than 24hrs. The suggested baking conditions are as followings:

- 70±3°C x 24hrs and <5%RH, taped / reel package.
- 100±3°C x 2hrs, bulk (loose) package.
- 130±3°C x 30min, bulk (loose) package.

It's normal to see slight color fading of carrier (light yellow) after baking in process.

Testing Circuit:



Must apply resistor(s) for protection (over current proof).

Cleaning:

Use alcohol-based cleaning solvents such as isopropyl alcohol to clean the LED carrier / package. Avoid putting any stress force directly on to the LED lens.

ESD (Electrostatic Discharge):

Static Electricity or power surge will damage the LED. Use of a conductive wrist band or anti-electrosatic glove is recommended when handing the LED all time. All devices, equipment, machinery, work tables, and storage racks must be properly grounded.

In the events of manual working in process, make sure the devices are well protected from ESD at any time.



REVISION RECORD:

Version	Date	Summary of Revision
A1.0	08/05/2015	Datasheet set-up.