



PRODUCT DATASHEET



- Ceramic High Power
 3939 1.6t Series
- IR (930-950nm)





N0F52S65Z

APPLICATIONS:

- Industrial Curing
- Counterfeit Detection
- Medical Device
- Fluorochemistry
- Bacterial Identification
- Cosmetology
- Magnetic Particle Inspection
- Clean Room Inspection
- Mineralogy

1

3939 1.6t Series



FEATURES:

- Package: Ceramic SMT Package with Glass Lens
- Forward Current: 2000mA
- Forward Voltage (typ.): 2.3V
- Radiant Power (typ.): 1850mW@2000mA
- Colour: Infrared (IR)
- Wavelength: 930-950nm
- Viewing angle: 30°
- Materials:
 - Resin: Glass (Water Clear)
 - L/F: Ceramic
- Operating Temperature: -40~+80°C
- Storage Temperature: -40~+80°C
- **ESD:** 8KV (HBM)
- Grouping parameters:
 - Forward Voltage
 - Radiant Power
 - Peak Wavelength
- Soldering methods: IR Reflow soldering
- MSL: Level 4 according to J-STD020
- Packing: 12mm tape with min. 100pcs/reel, ø180mm (7")



CHARACTERISTICS:

Absolute Maximum Characteristics (Ta=25°C)

Parameter	Symbol	Ratings	Unit
Maximum Forward Current	I _{MAX}	2000	mA
Pulse Current D=0.01s Duty 1/10	IP	4000	mA
Reverse Voltage	V _R	5	V
Reverse Current @5V	IR	10	μΑ
Power Dissipation	PD	5.6	W
Electrostatic Discharge (HBM)	ESD	8000	V
Junction Temperature	Tj	110	°C
Thermal Resistance Junction to Solder Point	Rтнлs	8	°C/W
Operating Temperature	T _{OPR}	-40~+80	°C
Storage Temperature	Тѕтб	-40~+80	°C
Solder Temperature	T _{SOL}	260	°C

Electrical & Optical Characteristics (Ta=25°C)

Parameter Symbol		Values			Unit	Test
Parameter	Symbol	Min.	Тур.	Max.	Onit	Condition
Forward Voltage	VF	1.8		2.8	V	I⊧=2000mA
Radiant Power	Po	1500		2200	mW	I⊧=2000mA
Peak Wavelength	Wp	930		950	nm	I⊧=2000mA
Viewing Angle	2θ _{1/2}		30		deg	I _F =2000mA

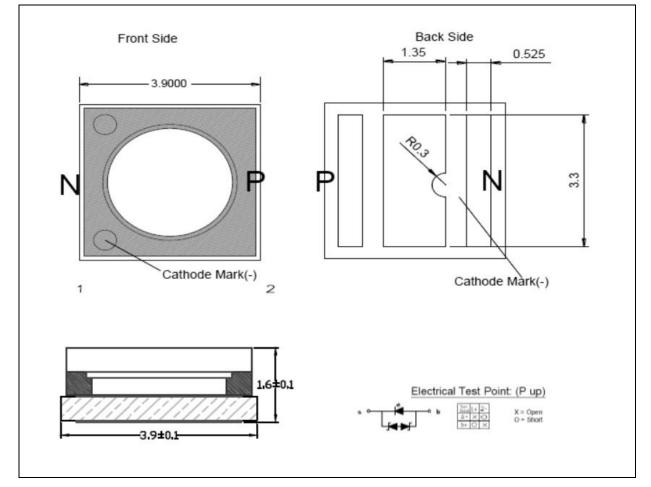
1. Radiant Power (P_0) $\pm 10\%$, Forward Voltage (V_F) $\pm 0.05V$, Wavelength (nm) $\pm 2nm$

2

OUTLINE DIMENSION:

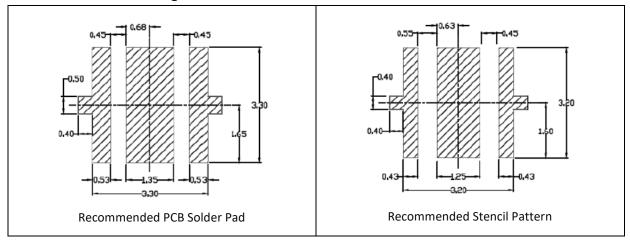


Package Dimension:



- 1. All dimensions are in millimetre (mm).
- 2. Tolerance ±0.13mm, unless otherwise noted.

Recommended Soldering Pad Dimension:



- 1. Dimensions are in millimetre (mm).
- 2. Tolerance ± 0.12 mm with angle tolerance $\pm 0.5^{\circ}$.



BINNING GROUPS:

Forward Voltage Classifications ($I_F = 2000$ mA):

Code	Min.	Max.	Unit
V1	1.8	2.2	
V2	2.2	2.6	V
V3	2.6	2.8	

Radiant Power Classifications (I_F = 2000mA):

Code	Min.	Max.	Unit
S1	1500	2200	mW

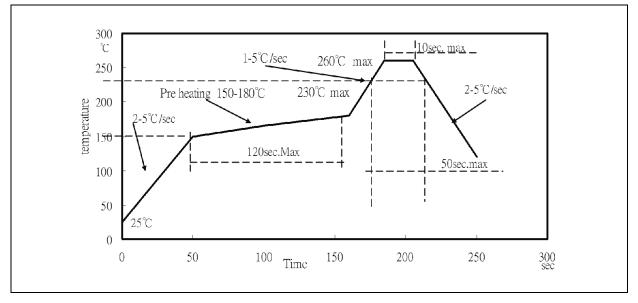
Peak Wavelength Classifications (I_F = 2000mA):

Code	Min.	Max.	Unit
W94	930	950	nm



RECOMMENDED SOLDERING PROFILE:

Lead-free Solder:



Note:

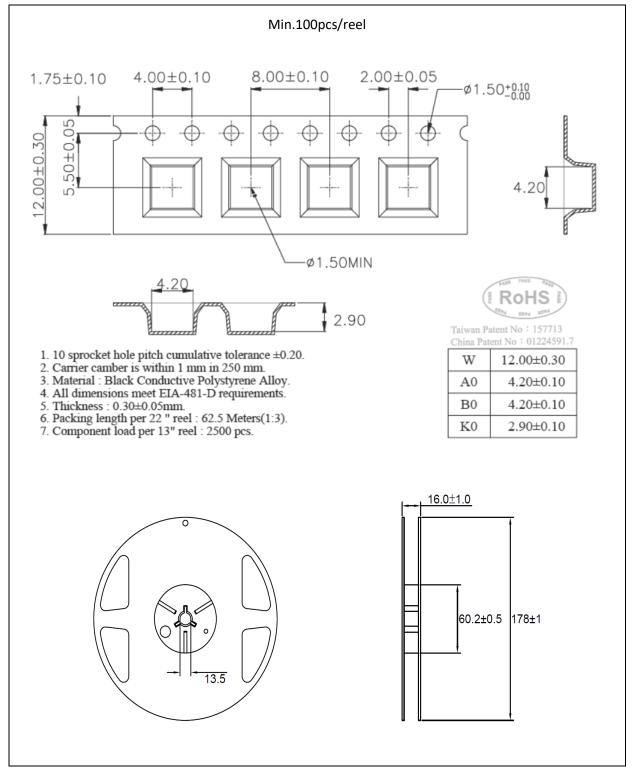
5

- 1. Maximum reflow soldering: 2 times.
- 2. Recommended reflow temperature 240°C. Maximum soldering temperature should be limited to 260°C.
- 3. Before, during, and after soldering, should not apply stress on the components and PCB board.



PACKING SPECIFICATION:

Reel Dimension:



6

PRECAUTIONS OF USE:



Storage:

It is recommended to store the products in the following conditions:

- Humidity: 60% R.H. Max.
- Temperature: 5°C~30°C (41°F ~86°F).

Shelf life in sealed bag: 12 months at 5°C~30°C and <60% R.H.

Once the package is opened, the products should be used within a week. Otherwise, they should be kept in a damp-proof box with descanting agent <10% R.H. and apply baking before use.

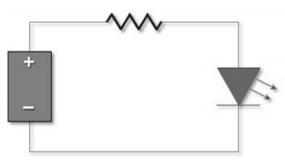
Baking:

It is recommended to bake the LED before soldering if the pack has been unsealed for longer than 24hrs. The suggested baking conditions are as followings:

• 65±3°C x 12hrs and <5%RH, taped / reel package.

It's normal to see slight color fading of carrier (light yellow) after baking in process.

Testing Circuit:



Must apply resistor(s) for protection (over current proof).

Cleaning:

Use alcohol-based cleaning solvents such as isopropyl alcohol to clean the LED carrier / package. Avoid putting any stress force directly on to the LED lens.

ESD (Electrostatic Discharge):

Static Electricity or power surge will damage the LED. Use of a conductive wrist band or anti-electrosatic glove is recommended when handing the LED all time. All devices, equipment, machinery, work tables, and storage racks must be properly grounded.

In the events of manual working in process, make sure the devices are well protected from ESD at any time.



REVISION RECORD:

Version	Date	Summary of Revision
A1.0	17/09/2020	Datasheet set-up.