BRIGHTEK (EUROPE) LIMITED ! Brighten Up The World With LED !




PRODUCT DATASHEET



- Ceramic High Power
 3939 3.12t Series
- SWIR (1450~1550nm)

Release Date: 17 September 2020 Version: A1.0





N0F52S58Z

APPLICATIONS:

- Industrial Curing
- Counterfeit Detection
- Medical Device
- Fluorochemistry
- Bacterial Identification
- Cosmetology
- Magnetic Particle Inspection
- Clean Room Inspection
- Mineralogy

3939 3.12t Series



FEATURES:

- Package: Ceramic SMT Package with Glass Lens
- Forward Current: 50mA
- Forward Voltage (typ.): 1.1V
- Radiant Power (typ.): 1.7mW@50mA
- Colour: Infrared (IR)
- Wavelength: 1450-1550nm
- Viewing angle: 30°
- Materials:

•

- Resin: Glass (Water Clear)
- L/F: Ceramic
- Operating Temperature: -40~+80°C
- Storage Temperature: -40~+80°C
- Grouping parameters:
 - Forward Voltage
 - Radiant Power
 - Peak Wavelength
- Soldering methods: IR Reflow soldering
- MSL: Level 3 according to J-STD020
- Packing: 12mm tape with min.100pcs/reel, ø180mm (7")
- Copyright © 2007-2020 Brightek (Europe) Limited. All rights reserved. The information in this document is subject to change without notice.

1



CHARACTERISTICS:

Absolute Maximum Characteristics (Ta=25°C)

Parameter	Symbol	Ratings	Unit
Operating Temperature	Topr	-40~+80	°C
Storage Temperature	T _{STG}	-40~+80	°C

Electrical & Optical Characteristics (Ta=25°C)

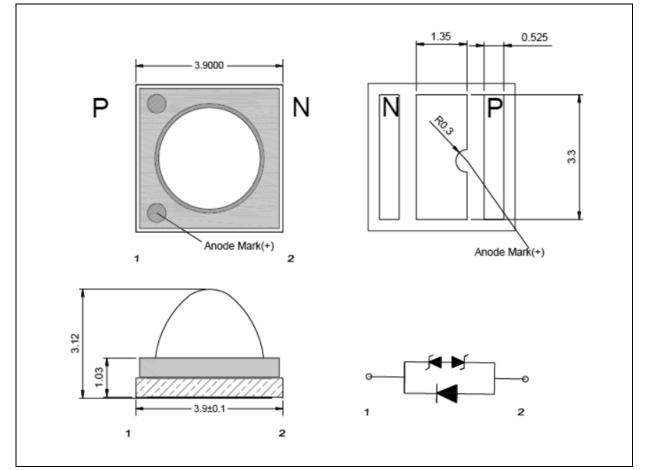
Darameter	Symbol	Values			Unit	Test
Parameter		Min.	Тур.	Max.	Unit	Condition
Forward Voltage	VF	0.7		1.4	V	I⊧=50mA
Radiant Power	Po	1.5		2.0	mW	I _F =50mA
Peak Wavelength	Wp	1450	1500	1550	nm	I⊧=50mA
Viewing Angle	20 _{1/2}		30		deg	I _F =50mA

1. Radiant Power (P_0) $\pm 10\%$, Forward Voltage (V_F) $\pm 0.05V$, Wavelength (nm) $\pm 2nm$



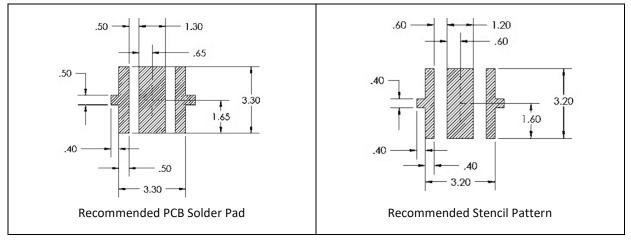
OUTLINE DIMENSION:

Package Dimension:



- 1. All dimensions are in millimetre (mm).
- 2. Tolerance ±0.13mm, unless otherwise noted.

Recommended Soldering Pad Dimension:

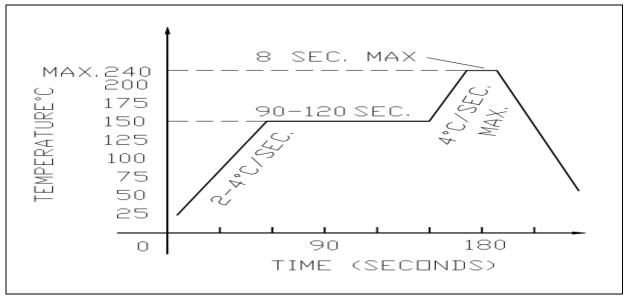


- 1. Dimensions are in millimetre (mm).
- 2. Tolerance ± 0.12 mm with angle tolerance $\pm 0.5^{\circ}$.



RECOMMENDED SOLDERING PROFILE:

Lead-free Solder:



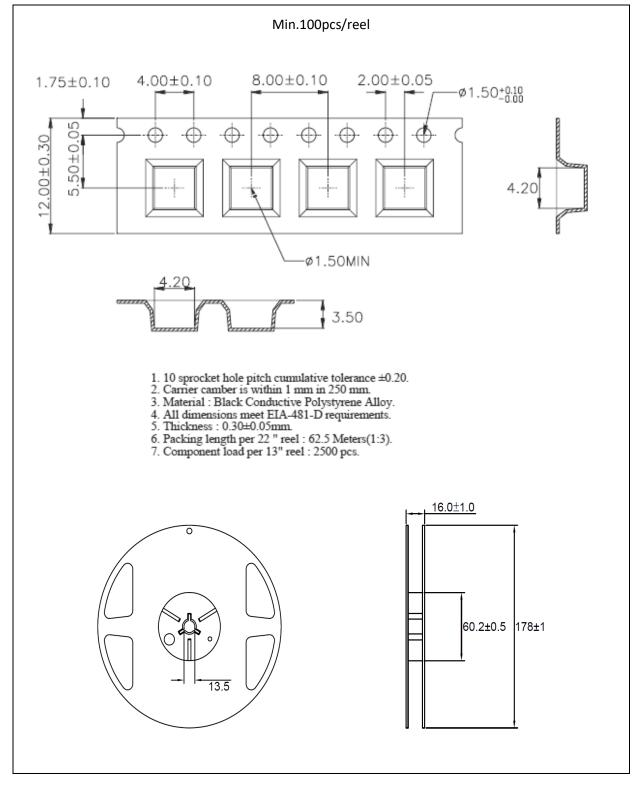
Note:

- 1. Maximum reflow soldering: 2 times.
- 2. Recommended reflow temperature 240°C. Maximum soldering temperature should be limited to 245°C.
- 3. Before, during, and after soldering, should not apply stress on the components and PCB board.



PACKING SPECIFICATION:

Reel Dimension:



5

PRECAUTIONS OF USE:



Storage:

It is recommended to store the products in the following conditions:

- Humidity: 60% R.H. Max.
- Temperature: 5°C~30°C (41°F ~86°F).

Shelf life in sealed bag: 12 months at 5°C~30°C and <60% R.H.

Once the package is opened, the products should be used within a week. Otherwise, they should be kept in a damp-proof box with descanting agent <10% R.H. and apply baking before use.

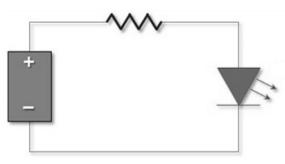
Baking:

It is recommended to bake the LED before soldering if the pack has been unsealed for longer than 24hrs. The suggested baking conditions are as followings:

• 65±3°C x 12hrs and <5%RH, taped / reel package.

It's normal to see slight color fading of carrier (light yellow) after baking in process.

Testing Circuit:



Must apply resistor(s) for protection (over current proof).

Cleaning:

Use alcohol-based cleaning solvents such as isopropyl alcohol to clean the LED carrier / package. Avoid putting any stress force directly on to the LED lens.

ESD (Electrostatic Discharge):

Static Electricity or power surge will damage the LED. Use of a conductive wrist band or anti-electrosatic glove is recommended when handing the LED all time. All devices, equipment, machinery, work tables, and storage racks must be properly grounded.

In the events of manual working in process, make sure the devices are well protected from ESD at any time.

6



REVISION RECORD:

Version	Date	Summary of Revision
A1.0	17/09/2020	Datasheet set-up.