










PRODUCT DATASHEET



- ► Ceramic High Power
- ➤ 3535 2.0t Series
- ► VCSEL Infrared 940nm

NOF52S33Z





3535 2.0t Series

APPLICATIONS:

- Security Camera
- Motion Detection
- Night Viewer
- Surveillance

3535 2.0t Series





FEATURES:

- Package: VCSEL Ceramic SMT Package with Silicon Lens
- Forward Current: 1200mA Forward Voltage (typ.): 2.3V
- Radiant Power (typ.): 900mW@1200mA
- Colour: Infrared (IR) Wavelength: 930-950nm
- Viewing angle: 30°
- **Materials:**
 - Die: AlGaAs
 - Resin: Silicon (Water Clear)
 - L/T Finish: Ag plated
- Operating Temperature: -40~+80°C Storage Temperature: -40~+100°C
- **Grouping parameters:**
 - Forward Voltage
 - **Radiant Power**
 - Peak Wavelength
- Soldering methods: IR Reflow
- Preconditioning: MSL2 according to J-STD020
- Packing: 12mm tape with min.100pcs/reel, ø180mm (7")



CHARACTERISTICS:

Absolute Maximum Characteristics (Ta=25°C)

Parameter	Symbol	Ratings	Unit
DC Forward Current	IF	1200	mA
Pulse Current	IР	1500	mA
Reverse Voltage	V _R	5	V
Reverse Current @5V	I _R	5	μΑ
Junction Temperature	Tj	110	°C
Thermal Resistance Junction to Solder Point	R _{th}	15	°C/W
Operating Temperature	T _{OPR}	-40~+80	°C
Storage Temperature	T _{STG}	-40~+100	°C
Soldering Temperature	T _{SOL}	260	°C

Electrical & Optical Characteristics (Ta=25°C)

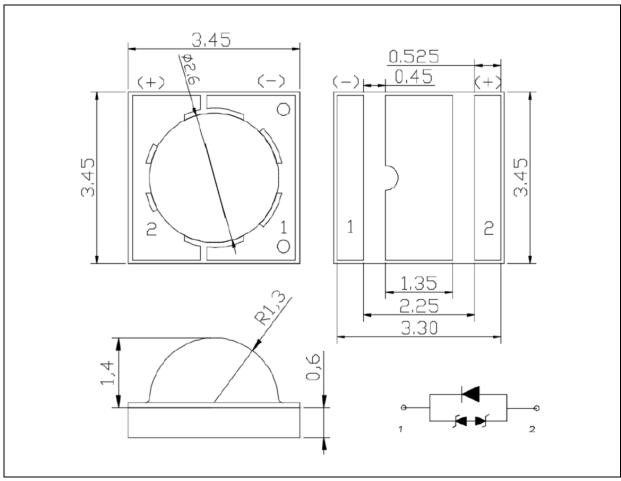
Parameter Symbol		Values			Unit	Test
raiailletei	Зуппоп	Min.	Тур.	Max.	Offic	Condition
Forward Voltage	V_{F}	1.8		2.8	V	I _F =1200mA
Radiant Power	Po	700		1100	mW	I _F =1200mA
Dominant Wavelength	λD	930		950	nm	I _F =1200mA
Viewing Angle	2θ _{1/2}		30		deg	I _F =1200mA

^{1.} Radiant Power (Po) ±7%, Forward Voltage (VF) ±0.05V, Viewing angle(2 $\theta_{1/2}$) ±10°



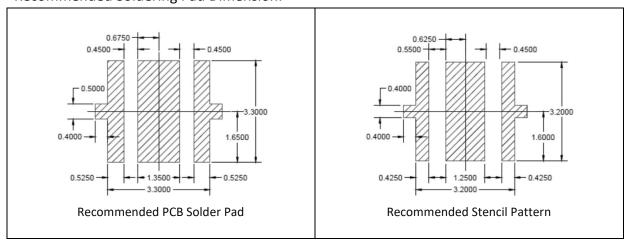
OUTLINE DIMENSION:

Package Dimension:



- 1. All dimensions are in millimetre (mm).
- 2. Tolerance ±0.13mm, unless otherwise noted.

Recommended Soldering Pad Dimension:



- 1. Dimensions are in millimetre (mm).
- 2. Tolerance ±0.12mm with angle tolerance ±0.5°.



BINNING GROUPS:

Forward Voltage Classifications (I_F = 1200mA):

Code	Min.	Max.	Unit
V1	1.8	2.2	
V2	2.2	2.6	V
V3	2.6	2.8	

Radiant Power Classifications (I_F = 1200mA):

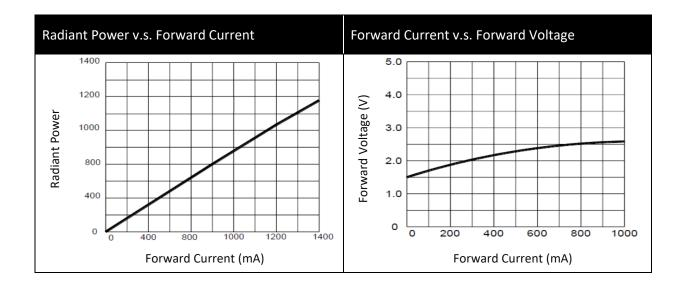
Code	Min.	Max.	Unit
P70	700	800	
P80	800	900	\A/
P90	900	1000	mW
P100	1000	1100	

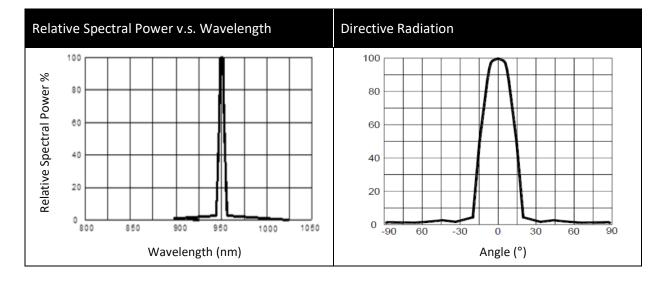
Peak Wavelength Classifications (IF = 1200mA):

Code	Min.	Max.	Unit
IR940	930	950	nm



ELECTRO-OPTICAL CHARACTERISTICS:

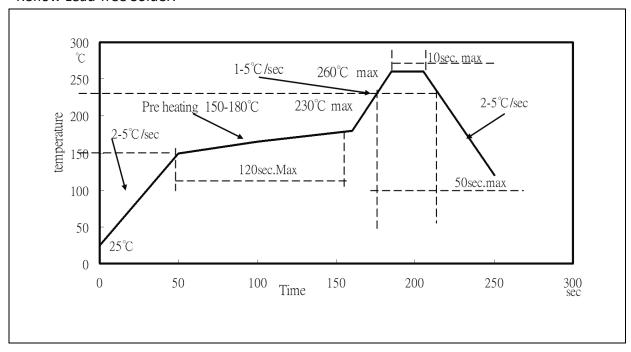






RECOMMENDED SOLDERING PROFILE:

Reflow Lead-free Solder:



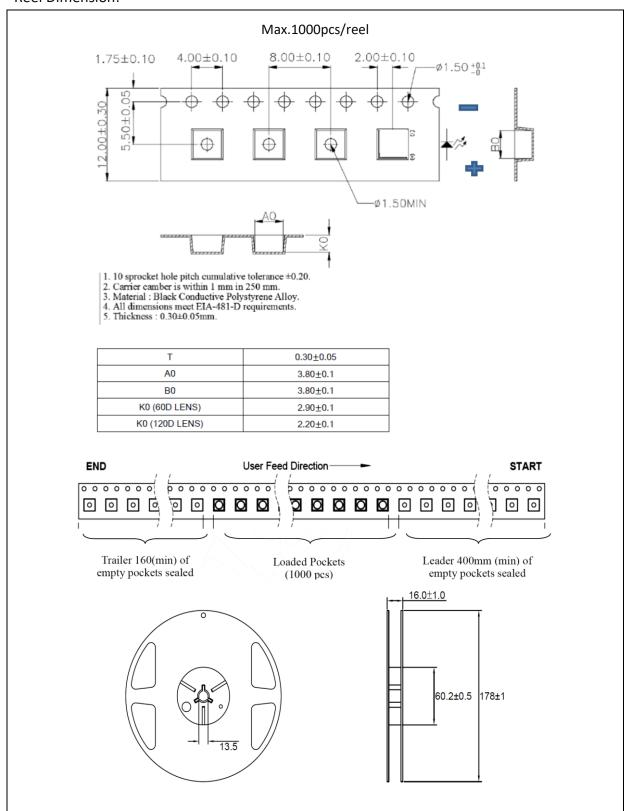
Note:

- 1. Maximum reflow soldering: 2 times.
- 2. Recommended soldering temperature is 245°C. The maximum soldering temperature should be limited to 260°C.
- 3. Before, during, and after soldering, should not apply stress on the components and PCB board.



PACKING SPECIFICATION:

Reel Dimension:





PRECAUTIONS OF USE:

Storage:

It is recommended to store the products in the following conditions:

- Humidity: 60% R.H. Max.
- Temperature: 5°C~30°C (41°F ~86°F).

Shelf life in sealed bag: 12 months at 5°C~30°C and <60% R.H.

Once the package is opened, the products should be used within a week. Otherwise, they should be kept in a damp-proof box with descanting agent <10% R.H. and apply baking before use.

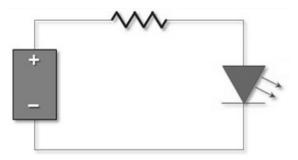
Baking:

It is recommended to bake the LED before soldering if the pack has been unsealed for longer than 24hrs. The suggested baking conditions are as followings:

• 60±3°C x 24hrs and <5%RH, taped / reel package.

It's normal to see slight color fading of carrier (light yellow) after baking in process.

Testing Circuit:



Must apply resistor(s) for protection (over current proof).

Cleaning:

Use alcohol-based cleaning solvents such as isopropyl alcohol to clean the LED carrier / package. Avoid putting any stress force directly on to the LED lens.

ESD (Electrostatic Discharge):

Static Electricity or power surge will damage the LED. Use of a conductive wrist band or anti-electrosatic glove is recommended when handing the LED all time. All devices, equipment, machinery, work tables, and storage racks must be properly grounded.

In the events of manual working in process, make sure the devices are well protected from ESD at any time.



REVISION RECORD:

Version	Date	Summary of Revision
A1.0	10/09/2020	Datasheet set-up.