



PRODUCT DATASHEET



- Ceramic High Power
 3535 Series 2.9t
- Infrared (850nm)



3535 2.9t Series



FEATURES:

- Package: Ceramic SMT Package with Silicon Lens
- Forward Current: 350mA
- Forward Voltage (typ.): 2.0V
- Radiant Intensity(typ.): 210mW/sr@350mA
- Colour: Infrared (IR)
- Wavelength: 850nm
- Viewing angle: 60°
- Materials:
 - Die: AlGaInP
 - Resin: Silicon (Water Clear)
 - L/F: Ceramic
- Operating Temperature: -40~+85°C
- Storage Temperature: -40~+100°C
- Grouping parameters:
 - Forward Voltage
 - Radiant Intensity
 - Peak Wavelength
- Soldering methods: Reflow
- Preconditioning: MSL3 according to J-STD020
- Packing: 12mm tape with 100pcs Min./reel, ø180mm (7")

3535 2.9t Series

APPLICATIONS:

N0F25S72

- Security Camera
- Motion Detection
- Night Viewer
- Switch Sensor

1

Smoke Detector



CHARACTERISTICS:

Absolute Maximum Characteristics (Ta=25°C)

Parameter	Symbol	Ratings	Unit
DC Forward Current	lF	500	mA
Pulse Forward Current Duty 1/10@10KHz	IPF	1000	mA
Reverse Current @5V	IR	10	μΑ
Power Dissipation	PD	1.45	W
Junction Temperature	Tj	115	°C
Electrostatic Discharge (HBM) 100pf/1.5KΩ	ESD	2000	V
Electrostatic Discharge (MM) 200pf/0KΩ	ESD	150	V
Operating Temperature	Topr	-40~+85	°C
Storage Temperature	Т _{stg}	-40~+100	°C
Thermal Resistance	R_{th}	8	°C/W
Soldering Temperature	Τ _Ρ	260	°C

Electrical & Optical Characteristics (Ta=25°C)

Parameter	Symbol	Values		Unit	Test	
Parameter	Symbol	Min.	Тур.	Max.	Unit	Condition
Forward Voltage	VF	1.4		2.9	V	I⊧=350mA
Radiant Intensity	Po	170	210		mW/sr	I _F =350mA
Peak Wavelength	λ_P		850		nm	I⊧=350mA
Spectral Half Width	Δλ		40		nm	I⊧=350mA
Viewing Angle	2 θ 1/2		60		deg	I⊧=350mA

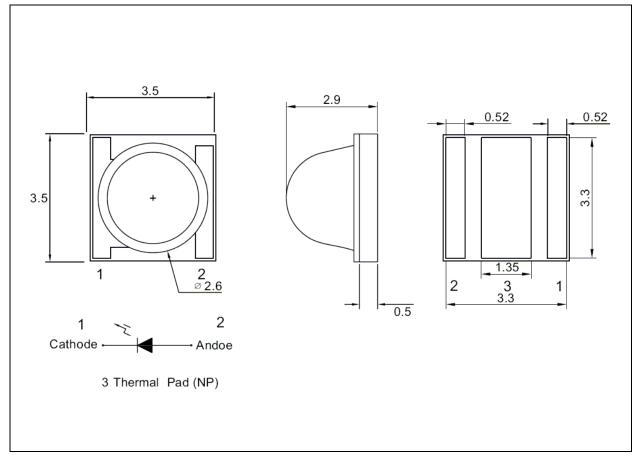
1. Radiant Intensity ±15%, Forward Voltage ±0.1V

2



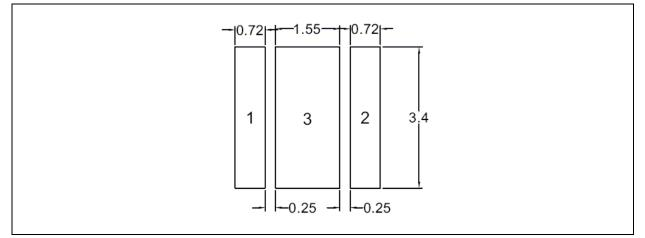
OUTLINE DIMENSION:

Package Dimension:



- 1. All dimensions are in millimetre (mm).
- 2. Tolerance ±0.2mm, unless otherwise noted.

Recommended Soldering Pad Dimension:



- 1. Dimensions are in millimetre (mm).
- 2. Tolerance ± 0.1 mm with angle tolerance $\pm 0.5^{\circ}$.



BINNING GROUPS:

Code	Min.	Max.	Unit
1	1.4	1.7	
2	1.7	2.0	
3	2.0	2.3	V
4	2.3	2.6	
5	2.6	2.9	

Forward Voltage Classifications (I_F = 350mA):

Radiant Intensity Classifications (I_F = 350mA):

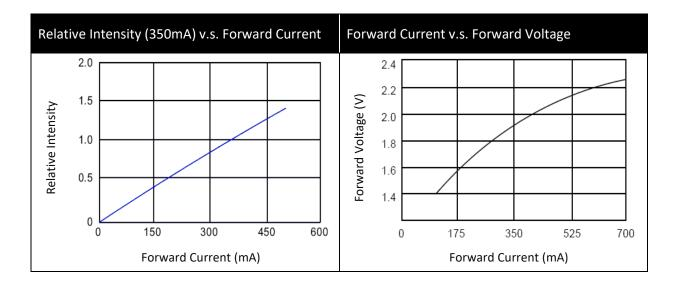
Code	Min.	Max.	Unit
E1	170	210	
E2	210	250	mW/sr
E3	250	300	

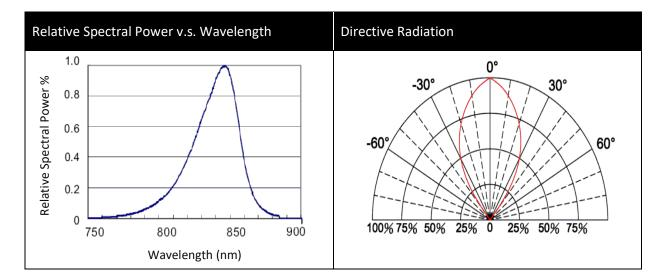
Peak Wavelength Classifications (I_F = 350mA):

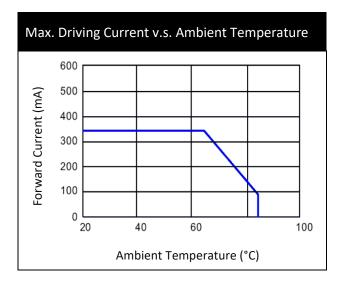
Code	Min.	Max.	Unit
IR1	830	870	nm



ELECTRO-OPTICAL CHARACTERISTICS:

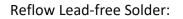


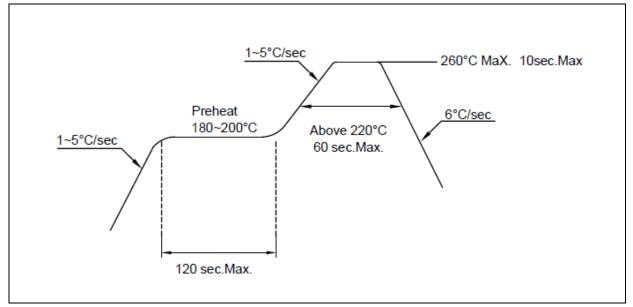






RECOMMENDED SOLDERING PROFILE:





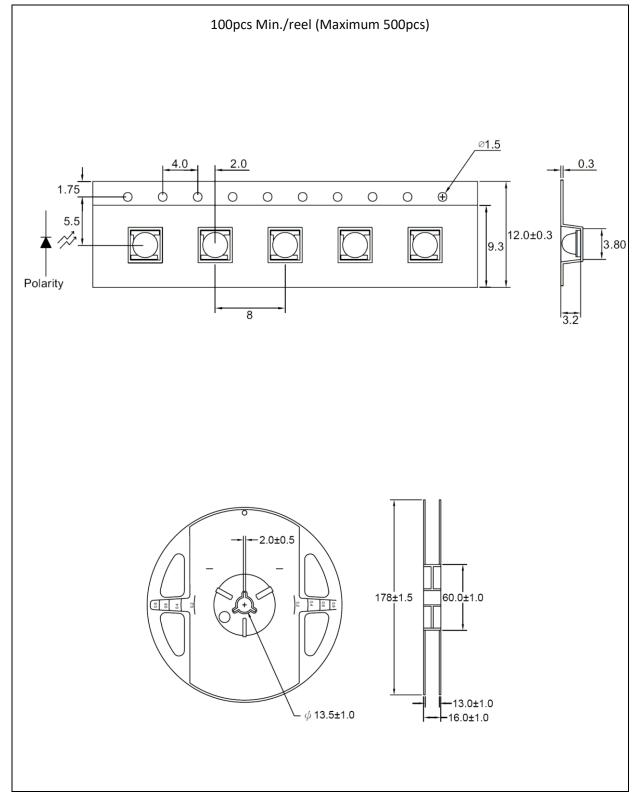
Note:

- 1. Maximum reflow soldering: 2 times.
- 2. Before, during, and after soldering, should not apply stress on the components and PCB board.



PACKING SPECIFICATION:

Reel Dimension:



7

PRECAUTIONS OF USE:



Storage:

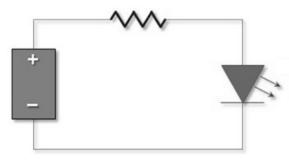
It is recommended to store the products in the following conditions:

- Humidity: 60% R.H. Max.
- Temperature: 5°C~30°C (41°F ~86°F).

Shelf life in sealed bag: 12 month at 5°C~30°C and <60% R.H.

Once the package is opened, the products should be used within a week. Otherwise, they should be kept in a damp-proof box with descanting agent and apply baking at 60°C±5°C for 24hrs before use.

Testing Circuit:



Must apply resistor(s) for protection (over current proof).

Cleaning:

Use alcohol-based cleaning solvents such as isopropyl alcohol to clean the LED carrier / package. Avoid putting any stress force directly on to the LED lens.

ESD (Electrostatic Discharge):

Static Electricity or power surge will damage the LED. Use of a conductive wrist band or anti-electrosatic glove is recommended when handing the LED all time. All devices, equipment, machinery, work tables, and storage racks must be properly grounded.

In the events of manual working in process, make sure the devices are well protected from ESD at any time.



REVISION RECORD:

Version	Date	Summary of Revision
A1.0	22/01/2016	Datasheet set-up.
A1.1	20/07/2017	Update spec.