



PRODUCT DATASHEET



► PCB / CHIP LED

- ▶ 1209 (3224) 2.5t
- Infrared (850nm)



1209 2.5t Series



FEATURES:

- Package: PCB / CHIP LED Top View Package
- Forward Current: 100mA
- Forward Voltage (typ.): 1.5V
- Radiant Intensity (typ.): 15mW/sr@100mA
- Colour: Infrared (IR)
- Wavelength: 850nm
- Viewing angle: 15°
- Materials:
 - Die: AlGaAs/AlGaAs
 - Resin: Epoxy (Water Clear)
- Operating Temperature: -40~+80°C
- Storage Temperature: -40~+85°C
- Grouping parameters:
 - Forward voltage
 - Radiant intensity
 - Dominant wavelength
- Soldering methods: Reflow
- Preconditioning: acc. to JEDEC Level 3
- Packing: 8mm tape with 1500/reel, ø180mm (7")



NOF10S59RV

APPLICATIONS:

- Indication Light
- Switch Light
- 3C Application



CHARACTERISTICS:

Absolute Maximum Characteristics (Ta=25°C)

Parameter	Symbol	Ratings	Unit
Forward Current	I _F	100	mA
Peak Forward Current Duty 1/100@100µs	I _{FP}	1000	mA
Reverse Current @5V	I _R	10	μΑ
Power Dissipation	PD	200	mW
Operating Temperature	T _{OPR}	-40~+80	°C
Storage Temperature	T _{stg}	-40~+85	°C

Electrical & Optical Characteristics (Ta=25°C)

Parameter	Symbol	Values			Unit	Test
Parameter	Symbol	Min.	Тур.	Max.	Onit	Condition
Forward Voltage	V _F	0.8	1.5	2.0	V	I _F =100mA
Radiant Intensity	le	10	15	20	mW/sr	I _F =100mA
Dominant Wavelength	λ_{D}		850		nm	I _F =100mA
Spectral Line Half Bandwidth	Δλ		40		nm	I _F =100mA
Viewing Angle	20 _{1/2}		15		deg	I _F =100mA

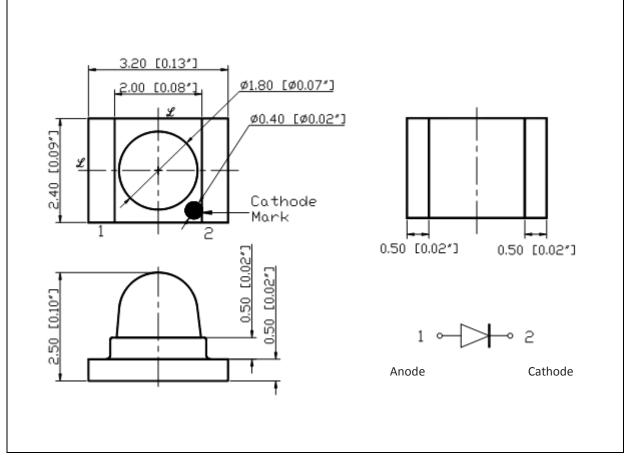
1. Radiant intensity (I_v) ±15%, Forward Voltage (V_F) ±0.1V, Viewing angle(2 $\theta_{1/2}$) ±5%

2. IS standard testing



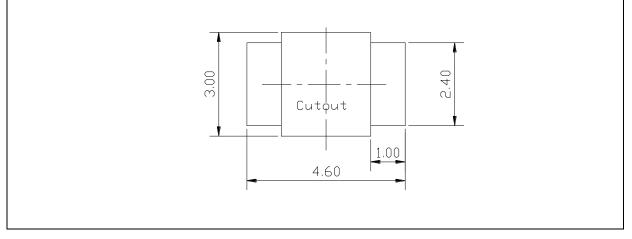
OUTLINE DIMENSION:

Package Dimension:



- 1. All dimensions are in millimetre (mm).
- 2. Tolerance ±0.2mm, unless otherwise noted.

Recommended Soldering Pad Dimension:



- 1. Dimensions are in millimetre (mm).
- 2. Tolerance ± 0.1 mm with angle tolerance $\pm 0.5^{\circ}$.



BINNING GROUPS:

Forward Voltage Classifications (I_F = 100mA):

Code	Min.	Max.	Unit
С	0.8	2.0	V

Radiant Intensity Classifications ($I_F = 100 \text{mA}$):

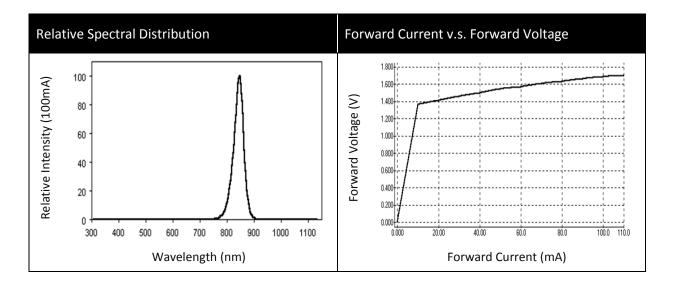
Code	Min.	Max.	Unit
Н	10	20	mW/sr

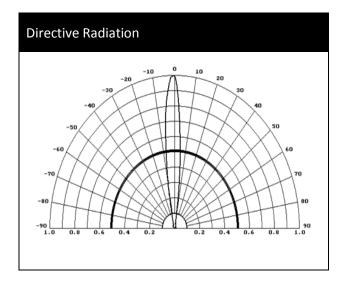
Dominant Wavelength Classifications (I_F = 100mA):

Code	Min.	Max.	Unit
W	840	860	nm



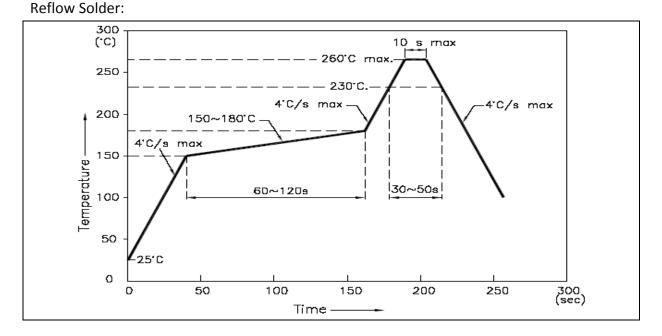
ELECTRO-OPTICAL CHARACTERISTICS:







RECOMMENDED SOLDERING PROFILE:



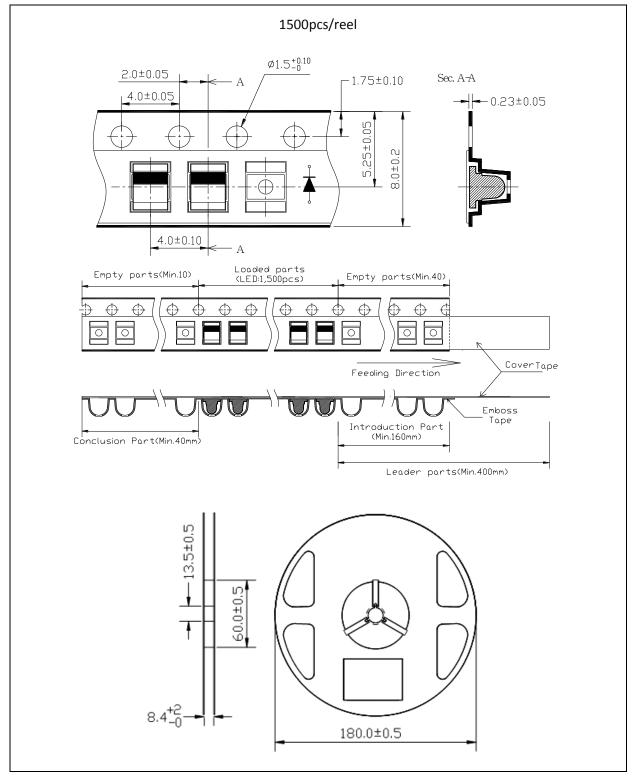
Note:

- 1. Recommend reflow temperature 245°C.
- 2. Maximum reflow soldering: 2 times.
- 3. Before, during, and after soldering, should not apply stress on the components and PCB board.



PACKING SPECIFICATION:

Reel Dimension:



PRECAUTIONS OF USE:



Storage:

It is recommended to store the products in the following conditions:

- Humidity: 60% R.H. Max.
- Temperature: 5°C~30°C (41°F ~86°F).

Shelf life in sealed bag: 12 month at 5°C~30°C and <60% R.H.

Once the package is opened, the products should be used within a week. Otherwise, they should be kept in a damp-proof box with descanting agent and apply baking at 60°C±5°C for 15hrs before use.

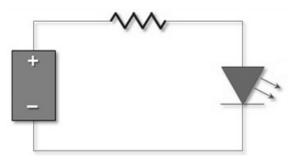
Baking:

It is recommended to bake the LED before soldering if the pack has been unsealed for longer than 24hrs. The suggested baking conditions are as followings:

- 70±3°C x 24hrs and <5%RH, taped / reel package.
- 100±3°C x 2hrs, bulk (loose) package.
- 130±3°C x 30min, bulk (loose) package.

It's normal to see slight color fading of carrier (light yellow) after baking in process.

Testing Circuit:



Must apply resistor(s) for protection (over current proof).

Cleaning:

Use alcohol-based cleaning solvents such as isopropyl alcohol to clean the LED carrier / package. Avoid putting any stress force directly on to the LED lens.

ESD (Electrostatic Discharge):

Static Electricity or power surge will damage the LED. Use of a conductive wrist band or anti-electrosatic glove is recommended when handing the LED all time. All devices, equipment, machinery, work tables, and storage racks must be properly grounded.

In the events of manual working in process, make sure the devices are well protected from ESD at any time.



REVISION RECORD:

Version	Date	Summary of Revision
A1.0	11/08/2015	Datasheet set-up.