

APPROVAL SHEET

CUSTOMER:				
TYPE NO.: NODS	33L99			=
PACKAGE SIZE:	5.0mm Round Multi Color LED Lar	np		
DICE MATERIAL:_	AlinGaP / AlinGaP	_PEAK WAVE LENGT	H(nm) 635 / 570	
EMITTED COLOR:	Super OrangeRed / Super Green	_VIEWING ANGLE (d	leg):45	
LENS COLOR:	White Diffused	IV(mcd):	220 / 150	_

Peak Forward

Current

(Duty1/10 @ 1KHZ) Recommended

Operating

Current

ELECTRICAL / OPTICAL CHARACTERISITICS AT Ta = 25°C						
PARAMETER	SYMBOL	MIN	TYP	MAX	UNIT	TEST
			SA/SG			
Luminous Intensity	IV	115/90	220/150	330/220	mcd	
Viewing Angle	2 0 1/2		45		deg	
Peak Emission Wavelength	λр		635/570		nm	
Dominant	λ D		627/572		nm	IF = 20mA
Wavelength						
Spectral Line Half-Width	Δλ		19/18		nm	
Forward Voltage	VF	1.7/1.7	2.0/2.0	2.6/2.6	V	
Power Dissipation	Pd			85	mW	

100

mA

mA

• **ABSOLUTE MAXIMUM RATINGS** : (Ta = 25°c)

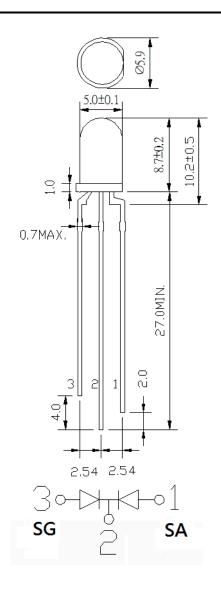
IF (Peak)

IF (Rec)

Reverse Voltage	: 5 Volt	
Reverse Current	: 10 uA (VR=5V)	
Operating Temperature Range	: -40°C TO 85°C	
Storage Temperature Range	: -40°C TO 100°C	
Lead Soldering Temperature Range		
【 1.6 mm (1/16 inch) from body 】	: 260°C For 5 Seconds	

20

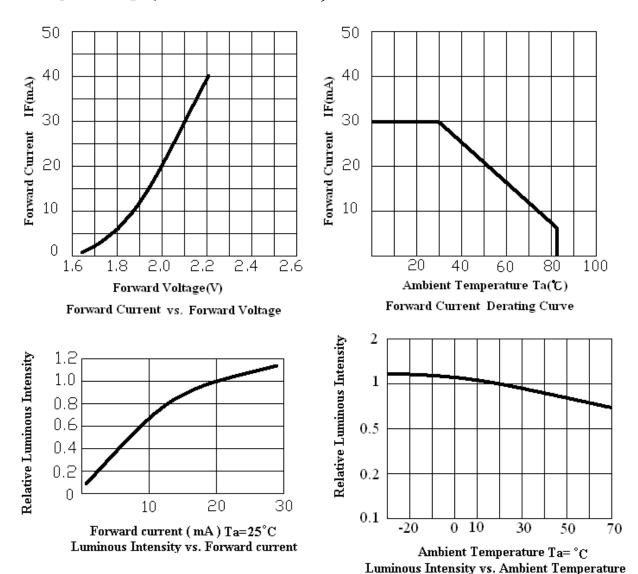
LED LAMPS PACKAGE DIMENSIONS

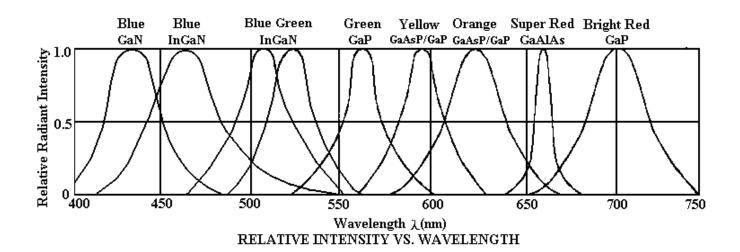


DEVICE NO.: NOD33L99	DRAWING NO.	ENGINEER	
ALL TOLERANCE SHALL BE	DRAWING DATE	APPROVER	
±0.01 inch/0.25mm			
UNLESS OTHERWISE NOTED			

Typical Electro-Optical Characteristics Curves

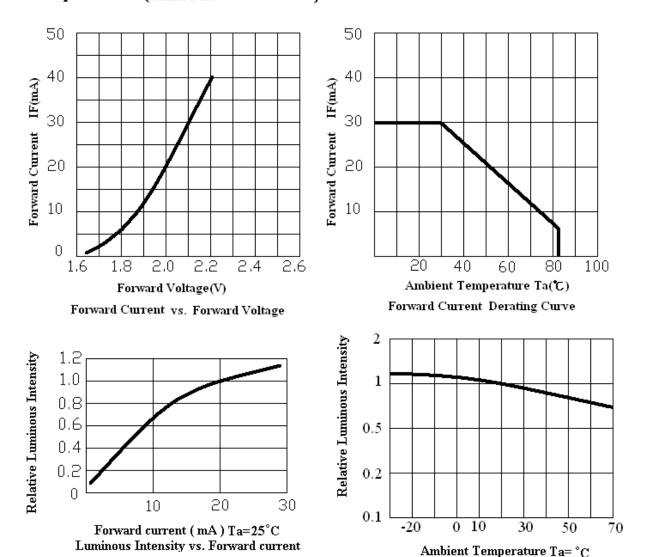
Super Orange (AllnGaP \(\lambda P = 635 nm \)

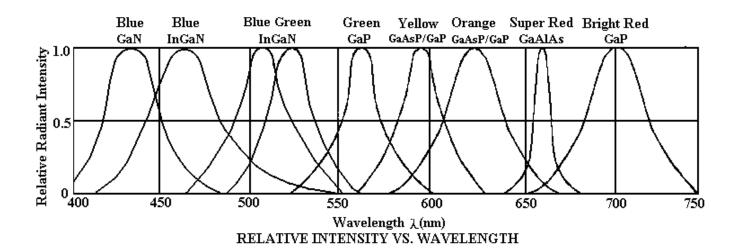




Typical Electro-Optical Characteristics Curves

Super Green (AlInGaP \(\lambda P = 570nm \)





Luminous Intensity vs. Ambient Temperature

Reliability test For LED Lamps

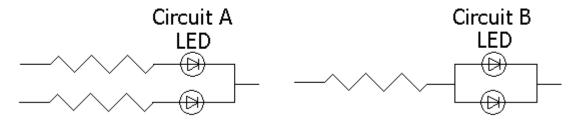
Type No. : N0D33L99

NO.	Item	Test Conditions	Test Time/ Cycle	Sample Size	Ac/Re
1	DC Operating Life	Temperature:25°C IF:20mA	1000HRS	20PCS	0/1
2	High Temperature High Humidity	Temperature:85°C 85%RH	1000HRS	20PCS	0/1
3	High Temperature Storage	Temperature:100°C	1000HRS	20PCS	0/1
4	Low Temperature Storage	Temperature: — 40°C	1000HRS	20PCS	0/1
5	Temperature Cycling	85°C~ 25°C~—35°C 15min~ 5min~ 15min	15Cycles	20PCS	0/1
6	Thermal Shock	85°C~ 25°C~—10°C 5min~ 10sec ~ 5min	15Cycles	20PCS	0/1
7	Solder Heat	Temperature:260°C±5°C	10SEC.	20PCS	0/1

Precautions For Use LED

1. Drive Method

LED is current-operated device. In order to ensure intensity uniformity on multiple LEDs connected in parallel in a application, it is recommended that a current limiting resistor be incorporated in the drive circuit.



- (a) Circuit A it is recommended circuit.
- (b) Circuit B the brightness of each LED might appear different due to the differences in the I-V characteristics of those LEDs.

2. Over-current-proof

Customer must apply resistors for protection, otherwise slight voltage shift will cause big current change(Burn out will happen).

3. Storage

The Storage Temperature and RH are: 5° C $^{\sim}$ 30° C, RH 60% or less.

Once the package is opened, the products should be used with in a week. Otherwise,

they should be kept in moisture proof package with moisture absorbent material (silica gel).

we suggest our customers to use our products within a year.

If the moisture absorbent material (silica gel) has faded away or the LEDs exceeded the storage time,

baking treatment should be performed using the following conditions.

Baking treatment: more than 24 hours at 60°C ±5°C.

4. Electrostatic Discharge (ESD)

Static electricity or surge voltage will damage the LEDs

Suggestions to prevent ESD damage:

Use of a conductive wrist band or ante-electrostatic glove when handing these LEDs

All devices, equipment, and machinery must be properly grounded.

Work tables storage racks, etc. should be properly grounded

In the events of manual working in process, make sure the devices are well protected from ESD at any time.

5. Others

(a) If want to have the uniform luminance and color, please use the same binning number,

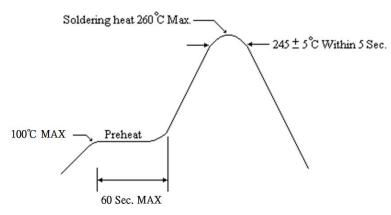
and avoid using intermix to cause the differences of luminance and color.

(b) The appearance and specifications of the product may be modified for improvement without prior notice.

6. Soldering

Recommended soldering condition as shown below:

Soldering heat (DIP)



Soldering Iron

Temperature at tip of iron: 350°C Max.

Soldering Time: 3 sec. ± 1 sec. (one time only)

If temperature is higher, time should be shorter