













- ► PCB Side View
- ► 1204 Series
- ► Red (630nm) / Blue (470nm)

NOD02S80SV











Side View 1204 Series

APPLICATIONS:

- Backlighting
- Indication Light
- Side view light strip
- Switch light
- Dashboard
- Keyboard

Side View 1204

Package: Side View PCB SMT Package

Forward Current: 20/20mA* Forward Voltage (typ.): 2.1/3.5V

FEATURES (*Red/Blue):

Luminous Intensity (typ.): 70/50mcd @20mA

Colour: Red/Blue

Wavelength: 630/470nm Viewing angle: 120/120°

Materials:

Die: AlGaInP/InGaN

Resin: Epoxy (Water Clear) Operating Temperature: -40~+85°C

Storage Temperature: -40~+90°C

ESD: 2000/150V

Grouping parameters:

Forward voltage

Luminous intensity

Dominant Wavelength

Soldering methods: Reflow

Preconditioning: acc. to JEDEC Level 3

Packing: 8mm tape with 3000/reel, ø180mm (7")



CHARACTERISTICS:

Absolute Maximum Characteristics (Ta=25°C)

Parameter	Symbol	Ratings	Unit
Forward Current	I _F	30/30*	mA
Peak Forward Current Duty 1/10@10KHz	I _{FP}	90/100	mA
Reverse Current @5V	I _R	10/50	μΑ
Power Dissipation	PD	72/80	mW
Electrostatic Discharge	ESD	2000/150	V
Operating Temperature	T _{OPR}	-40~+85	°C
Storage Temperature	T _{STG}	-40~+90	°C

^{1. *} In the order of Red/Blue.

Electrical & Optical Characteristics (Ta=25°C)

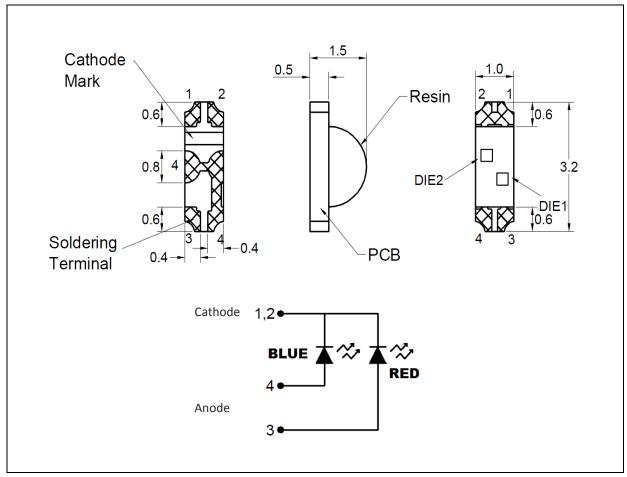
Parameter	Symbol	Values		Unit	Test	
Parameter	Зуппоп	Min.	Тур.	Max.	Offic	Condition
Forward Voltage	V_{F}	1.4/3.0		2.4/4.0	V	I _F =20mA
Luminous Intensity	I _V	32/20	70/50		mcd	I _F =20mA
Dominant Wavelength	$\lambda_{\scriptscriptstyle D}$		630/470		nm	I _F =20mA
Peak Wavelength	λ_{P}		642/465		nm	I _F =20mA
Spectral Line Half Bandwidth	Δλ		20/30		nm	I _F =20mA
Viewing Angle	2θ _{1/2}		120/120		deg	I _F =20mA

^{1.} Luminous intensity (I_V) ±15%, Forward Voltage (V_F) ±0.1V



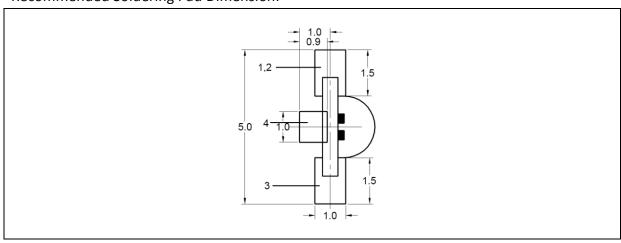
OUTLINE DIMENSION:

Package Dimension:



- 1. All dimensions are in millimetre (mm).
- 2. Tolerance ±0.2mm, unless otherwise noted.

Recommended Soldering Pad Dimension:



- 1. Dimensions are in millimetre (mm).
- 2. Tolerance ±0.1mm with angle tolerance ±0.5°.



BINNING GROUPS:

Forward Voltage Classifications (I_F = 20mA):

Code	Min.	Max.	Unit
1 (Red)	1.4	1.6	
2 (Red)	1.6	1.8	
3 (Red)	1.8	2.0	V
4 (Red)	2.0	2.2	
5 (Red)	2.2	2.4	

9 (Blue)	3.0	3.2	
10 (Blue)	3.2	3.4	
11 (Blue)	3.4	3.6	V
12 (Blue)	3.6	3.8	
13 (Blue)	3.8	4.0	

Luminous Intensity Classifications (I_F = 20mA):

Code	Min.	Max.	Unit
NB (Blue)	20	32	
TR/TB (Red and Blue)	32	50	med
PR/RB (Red and Blue)	50	80	mcd
HR (Red)	80	150	

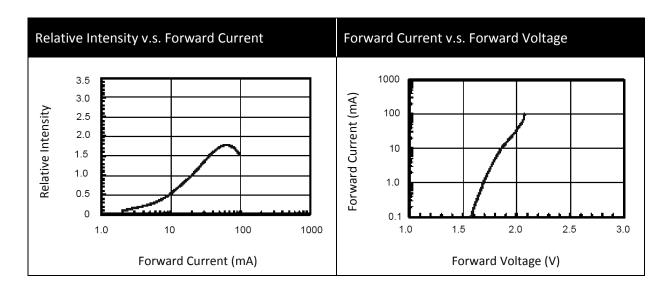
Dominant Wavelength Classifications ($I_F = 20$ mA):

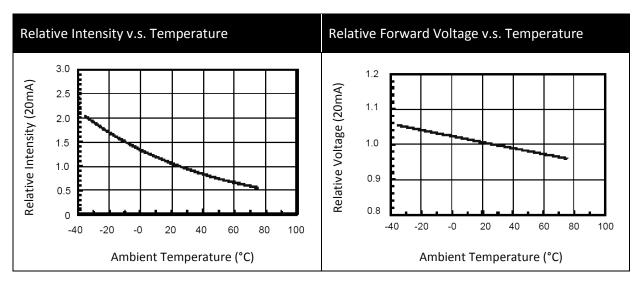
Code	Min.	Max.	Unit
29R (Red)	624	627	
30R (Red)	627	630	
31R (Red)	630	633	nm
32R (Red)	633	636	

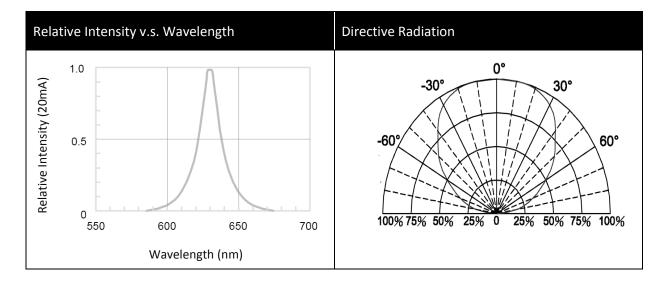
2B (Blue)	462	466	
3B (Blue)	466	470	200
4B (Blue)	470	474	nm
5B (Blue)	474	478	



ELECTRO-OPTICAL CHARACTERISTICS (RED):

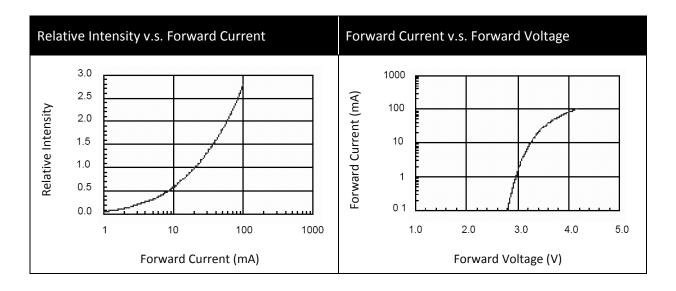


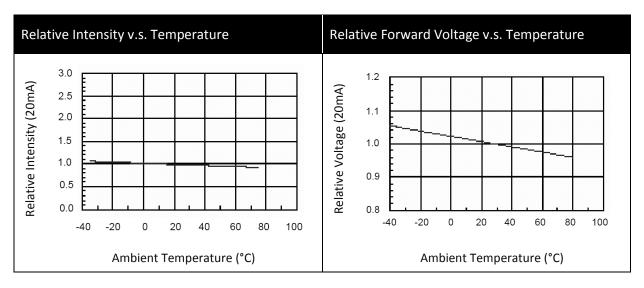


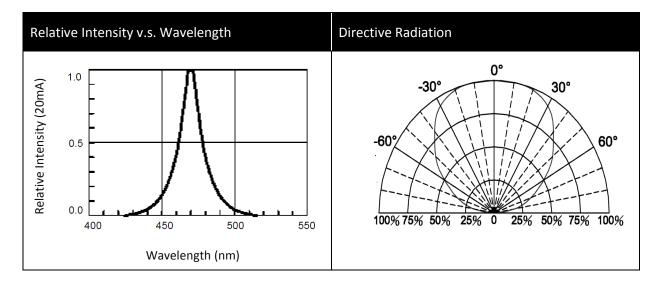




ELECTRO-OPTICAL CHARACTERISTICS (BLUE):



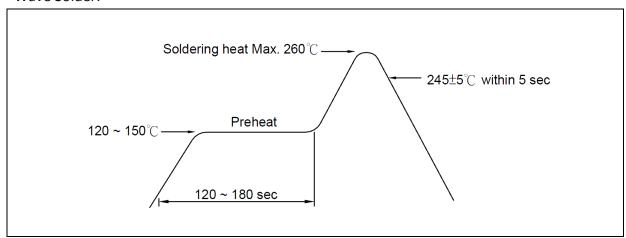




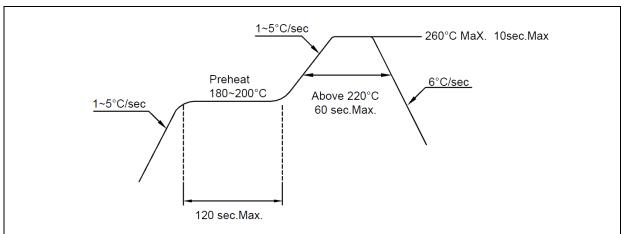


RECOMMENDED SOLDERING PROFILE:

Wave Solder:



Lead-free Solder:



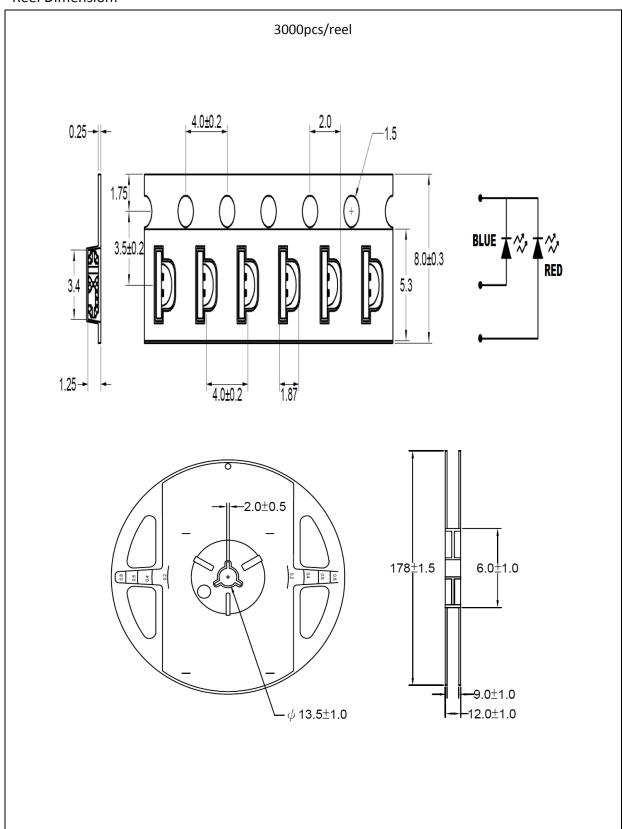
Note:

- 1. Maximum reflow soldering: 2 times.
- 2. Before, during, and after soldering, should not apply stress on the components and PCB board.



PACKING SPECIFICATION:

Reel Dimension:





PRECAUTIONS OF USE:

Storage:

It is recommended to store the products in the following conditions:

- Humidity: 60% R.H. Max.
- Temperature: 5°C~30°C (41°F ~86°F).

Shelf life in sealed bag: 12 month at 5°C~30°C and <60% R.H.

Once the package is opened, the products should be used within a week. Otherwise, they should be kept in a damp-proof box with descanting agent and apply baking at 60°C±5°C for 15hrs before use.

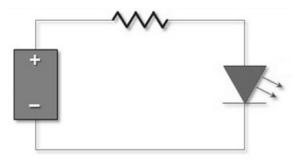
Baking:

It is recommended to bake the LED before soldering if the pack has been unsealed for longer than 24hrs. The suggested baking conditions are as followings:

- 70±3°C x 24hrs and <5%RH, taped / reel package.
- 100±3°C x 2hrs, bulk (loose) package.
- 130±3°C x 30min, bulk (loose) package.

It's normal to see slight color fading of carrier (light yellow) after baking in process.

Testing Circuit:



Must apply resistor(s) for protection (over current proof).

Cleaning:

Use alcohol-based cleaning solvents such as isopropyl alcohol to clean the LED carrier / package. Avoid putting any stress force directly on to the LED lens.

ESD (Electrostatic Discharge):

Static Electricity or power surge will damage the LED. Use of a conductive wrist band or anti-electrosatic glove is recommended when handing the LED all time. All devices, equipment, machinery, work tables, and storage racks must be properly grounded.

In the events of manual working in process, make sure the devices are well protected from ESD at any time.



REVISION RECORD:

Version	Date	Summary of Revision
A1.0	20/12/2013	Datasheet set-up.
A1.1	17/10/2014	Update series name.
A1.2	13/11/2015	Part number adds -SV for side view.