









Release Date: 05 January 2021 Version: A1.0

# PRODUCT DATASHEET



- ► PLCC2 Top View
- ➤ 3528+Lens 3.6t Series
- ► Blue (470nm)

N0B58S02



# 3528+Lens Series





3528 + Lens Series

### **APPLICATIONS:**

- **LED Display**
- Indicator
- Traffic Display
- **Decoration Lighting**

# **FEATURES:**

- Package: PLCC2 SMT Package with Lens
- Forward Current: 20mA Forward Voltage (typ.): 3.0V
- Luminous Intensity (typ.): 2350mcd@20mA
- Colour: Blue
- Wavelength (typ.): 470nm
- Viewing angle: 30°
- **Materials:** 
  - Die: InGaN
  - Resin: Epoxy (Water Clear)
  - L/F Finish: Ag Plated
- Operating Temperature: -40~+80°C
- **Storage Temperature:** -40~+85°C
- **Grouping parameters:** 
  - Forward voltage
  - Luminous intensity
  - **Dominant Wavelength**
- Soldering methods: Reflow soldering
- Preconditioning: acc. to JEDEC Level 3
- Packing: 12mm tape with max.2000pcs/reel, ø330mm (13'')



# **CHARACTERISTICS:**

# Absolute Maximum Characteristics (Ta=25°C)

Parameter	Symbol	Ratings	Unit
Forward Current	IF	30	mA
Peak Forward Current Duty 1/8@1KHz	I <sub>FP</sub>	125	mA
Reverse Voltage	VR	5	V
Reverse Current @5V	I <sub>R</sub>	10	μΑ
Power Dissipation	P <sub>D</sub>	111	mW
Operating Temperature	T <sub>OPR</sub>	-40~+80	°C
Storage Temperature	T <sub>STG</sub>	-40~+85	°C

# Electrical & Optical Characteristics (Ta=25°C)

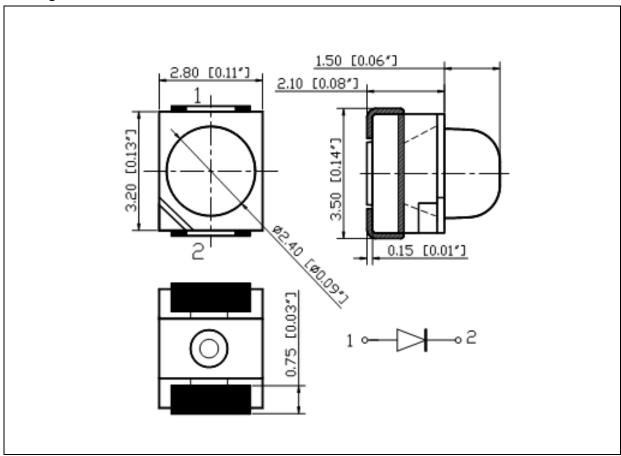
Parameter	Symbol	Values			Unit	Test
Parameter	Зуппрог	Min.	Тур.	Max.	Offic	Condition
Forward Voltage	VF	2.8	3.0	3.7	V	I <sub>F</sub> =20mA
Luminous Intensity	lv	1250	2350	4000	mcd	I <sub>F</sub> =20mA
Dominant Wavelength	$\lambda_{D}$	465	470	475	nm	I <sub>F</sub> =20mA
Peak Wavelength	λ <sub>P</sub>		467		nm	I <sub>F</sub> =20mA
Spectral Half Bandwidth	Δλ		21		nm	I <sub>F</sub> =20mA
Viewing Angle	2θ <sub>1/2</sub>		30		deg	I <sub>F</sub> =20mA

<sup>1.</sup> Luminous intensity (Iv)  $\pm 15\%$ , Forward Voltage (V<sub>F</sub>)  $\pm 0.1V$ , Viewing angle( $2\theta_{1/2}$ )  $\pm 5\%$ 



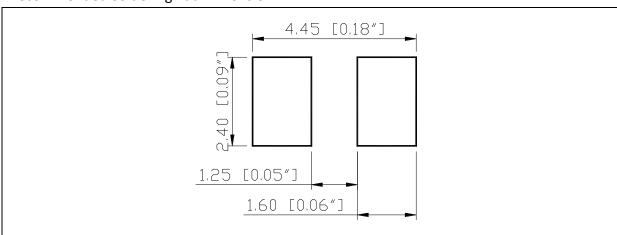
### **OUTLINE DIMENSION:**

# Package Dimension:



- 1. All dimensions are in millimetre (mm).
- 2. Tolerance ±0.2mm, unless otherwise noted.

# Recommended Soldering Pad Dimension:



- 1. Dimensions are in millimetre (mm).
- 2. Tolerance ±0.1mm with angle tolerance ±0.5°.



# **BINNING GROUPS:**

# Forward Voltage Classifications (I<sub>F</sub> = 20mA):

Code	Min.	Max.	Unit
f	2.8	3.1	
g	3.1	3.4	V
h	3.4	3.7	

# Luminous Intensity Classifications (I<sub>F</sub> = 20mA):

Code	Min.	Max.	Unit
U	1250	1600	
V	1600	2000	
W	2000	2500	mcd
X	2500	3200	
Υ	3200	4000	

# Wavelength Classifications (I<sub>F</sub> = 20mA):

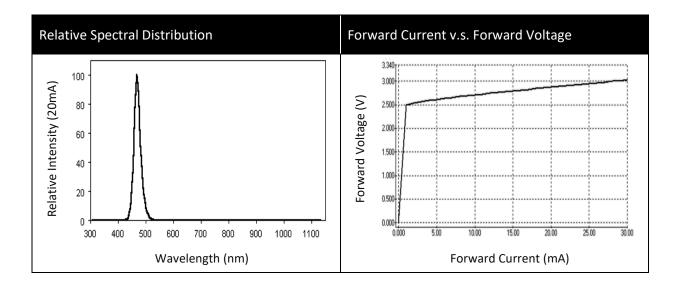
Code	Min.	Max.	Unit
G	465	467.5	
Н	467.5	470	
I	470	472.5	nm
J	472.5	475	

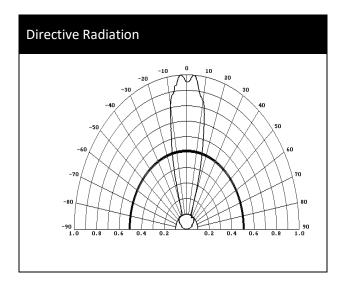
# Example Binning Information on Label:

Code	Vf (V)	lv (mcd)	λd (nm)	Test Condition
gWI 20	g= 3.1~3.4	a= 2000~2500	h= 470~472.5	20= 20mA



# **ELECTRO-OPTICAL CHARACTERISTICS:**

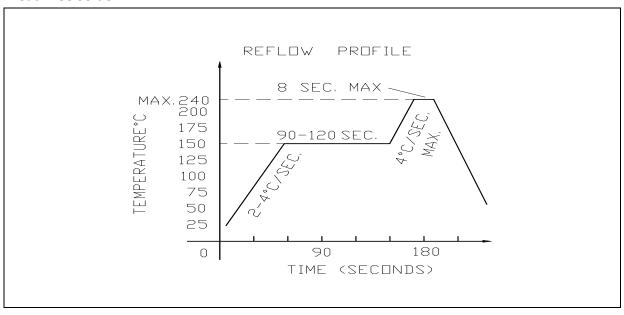






## **RECOMMENDED SOLDERING PROFILE:**

### Lead-free Solder:



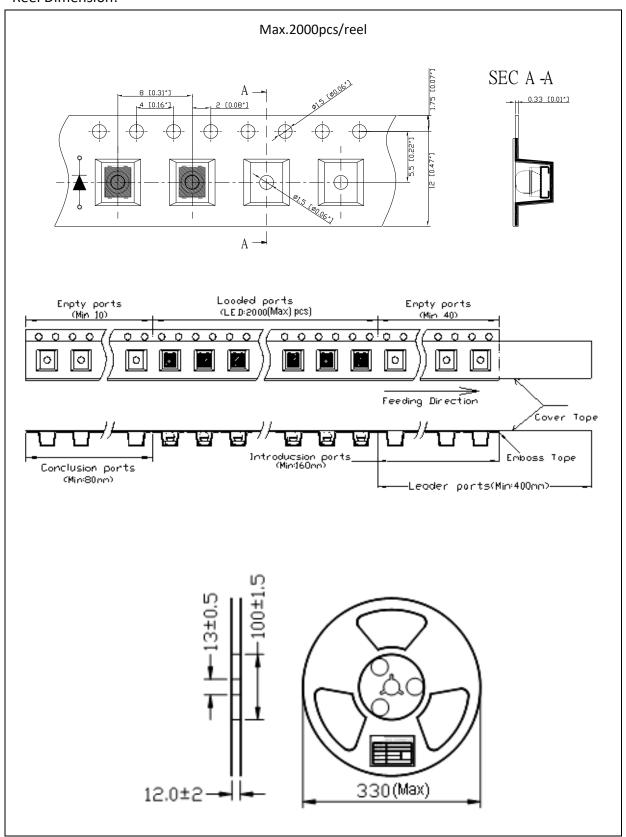
#### Note:

- 1. Maxima reflow soldering: 1 time.
- 2. The maxima soldering temperature is 240°C.
- 3. Before, during, and after soldering, should not apply stress on the components and PCB board.



# **PACKING SPECIFICATION:**

## Reel Dimension:





#### **PRECAUTIONS OF USE:**

#### Storage:

It is recommended to store the products in the following conditions:

- Humidity: 60% R.H. Max.
- Temperature: 5°C~30°C (41°F ~86°F).

Shelf life in sealed bag: 12 months at 5°C~30°C and <60% R.H.

Once the package is opened, the products should be used within a week. Otherwise, they should be kept in a damp-proof box with descanting agent <10% R.H. and apply baking before use.

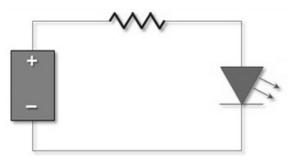
### Baking:

It is recommended to bake the LED before soldering if the pack has been unsealed for longer than 24hrs. The suggested baking conditions are as followings:

• 60±5°C x 24hrs and <5%RH, taped / reel package.

It's normal to see slight color fading of carrier (light yellow) after baking in process.

### **Testing Circuit:**



Must apply resistor(s) for protection (over current proof).

### Cleaning:

Use alcohol-based cleaning solvents such as isopropyl alcohol to clean the LED carrier / package. Avoid putting any stress force directly on to the LED lens.

# ESD (Electrostatic Discharge):

Static Electricity or power surge will damage the LED. Use of a conductive wrist band or anti-electrosatic glove is recommended when handing the LED all time. All devices, equipment, machinery, work tables, and storage racks must be properly grounded.

In the events of manual working in process, make sure the devices are well protected from ESD at any time.



# **REVISION RECORD:**

Version	Date	Summary of Revision
A1.0	05/01/2021	Datasheet set-up.